

9. SETUP PHOTOS

ANTENNA PORT CONDUCTED RF MEASUREMENT SETUP



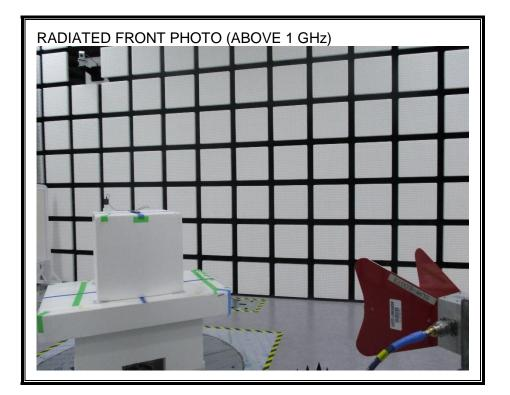
RADIATED RF MEASUREMENT SETUP (BELOW 1 GHz)






Page 40 of 46

RADIATED RF MEASUREMENT SETUP (ABOVE 1 GHz)






Page 41 of 46

UL Korea, Ltd. Suwon Laboratory 218 Maeyeong-ro, Yeongtong-gu, Suwon-si, Gyeonggi-do, 16675, Korea TEL: (031) 337-9902 UL Korea, Ltd. Confidential


This report shall not be reproduced except in full, without the written approval of UL Korea, Ltd.

RADIATED RF MEASUREMENT SETUP FOR PORTABLE CONFIGURATION [Normal mode]





Page 42 of 46




UL Korea, Ltd. Suwon Laboratory 218 Maeyeong-ro, Yeongtong-gu, Suwon-si, Gyeonggi-do, 16675, Korea TEL: (031) 337-9902 UL Korea, Ltd. Confidential This report shall not be reproduced except in full, without the written approval of UL Korea, Ltd.


Page 43 of 46

RADIATED RF MEASUREMENT SETUP FOR PORTABLE CONFIGURATION [camera pop up mode]






Page 44 of 46




UL Korea, Ltd. Suwon Laboratory 218 Maeyeong-ro, Yeongtong-gu, Suwon-si, Gyeonggi-do, 16675, Korea TEL: (031) 337-9902 UL Korea, Ltd. Confidential This report shall not be reproduced except in full, without the written approval of UL Korea, Ltd.

Page 45 of 46

POWERLINE CONDUCTED EMISSIONS MEASUREMENT SETUP





END OF REPORT

Page 46 of 46