

TEST REPORT

Report Number: 4790632108-E9V2

Applicant: SAMSUNG ELECTRONICS CO., LTD.

129 SAMSUNG-RO, YEONGTONG-GU, SUWON-SI,

GYEONGGI-DO, 16677, KOREA

Model : SM-A546U, SM-A546U1, SM-S546VL

FCC ID : A3LSMA546U

EUT Description: GSM/WCDMA/LTE 5G NR Phone + BT/BLE,

DTS/UNII a/b/g/n/ac/ax and NFC

Test Standard(s): FCC PART 96.47

Date Of Issue: 2023-01-30

Prepared by:

UL Korea, Ltd.

26th floor, 152, Teheran-ro, Gangnam-gu Seoul, 06236, Korea

Suwon Test Site: UL Korea, Ltd. Suwon Laboratory 218 Maeyeong-ro, Yeongtong-gu, Suwon-si, Gyeonggi-do, 16675, Korea

TEL: (031) 337-9902 FAX: (031) 213-5433



Revision History

Rev.	Issue Date	Revisions	Revised By
V1	2023-01-26	Initial Issue	SunGeun Lee
V2	2023-01-30	Updated to address TCB's question	SunGeun Lee

TABLE OF CONTENTS

1.	F	ATTESTATION OF TEST RESULTS	1
2.	1	TEST METHODOLOGY	5
3.	F	FACILITIES AND ACCREDITATION5	5
4.		DECISION RULES AND MEASUREMENT UNCERTAINTY	3
	4.1	. METROLOGICAL TRACEABILITY6	3
	4.2	DECISION RULES6	6
	4.3	DECISION RULE6	6
5.	E	EQUIPMENT UNDER TEST	7
	5.1	. DESCRIPTION OF EUT	7
	5.2	SOFTWARE AND FIRMWARE	7
	5.3	DESCRIPTION OF TEST SETUP	7
6.	٦	TEST AND MEASUREMENT EQUIPMENT)
7.	E	END USER DEVICE ADDITIONAL REQUIREMENT10)
	7.1	. TEST REQUIREMENT10)
8.	7	TEST PROCEDURE AND EUT CONFIGURATION10)
	8.1	. END USER DEVICE CONFIGURATION 11	1
	8 2	FND USER DEVICE CONFIGURATION 2	3

1. ATTESTATION OF TEST RESULTS

COMPANY NAME: SAMSUNG ELECTRONICS CO., LTD.

EUT DESCRIPTION: GSM/WCDMA/LTE/5G NR Phone + BT/BLE, DTS/UNII

a/b/g/n/ac/ax and NFC.

MODEL: SM-A546U, SM-A546U1, SM-S546VL

FCC ID: A3LSMA546U

SERIAL NUMBER: R3CTA0LSXVJ

DATE TESTED: 2023-01-03

APPLICABLE STANDARDS

STANDARD TEST RESULTS

FCC PART 96.47 Complies

UL LLC tested the above equipment in accordance with the requirements set forth in the above standards. All indications of Pass/Fail in this report are opinions expressed by UL LLC based on interpretations and/or observations of test results. Measurement Uncertainties were not taken into account and are published for informational purposes only. The test results show that the equipment tested is capable of demonstrating compliance with the requirements as documented in this report.

Note: The results documented in this report apply only to the tested sample, under the conditions and modes of operation as described herein. This document may not be altered or revised in any way unless done so by UL LLC and all revisions are duly noted in the revisions section. Any alteration of this document not carried out by UL LLC will constitute fraud and shall nullify the document. This report must not be used by the client to claim product certification, approval, or endorsement by A2LA, NIST, any agency of the Federal Government, or any agency of any government.

Approved & Released For UL Korea, Ltd. By:

Tested By:

Seokhwan Hong Suwon Lab Engineer UL Korea, Ltd.

Sungeun Lee Suwon Lab Engineer UL Korea, Ltd.

2. TEST METHODOLOGY

The tests documented in this report were performed in accordance with FCC Part 96.47, KDB 940660 D01 Part 96 CBRS Eqpt v03 and WINNF-TS-0122-v1.0.2.

3. FACILITIES AND ACCREDITATION

The test sites and measurement facilities used to collect data are located at 218 Maeyeong-ro, Yeongtong-gu, Suwon-si, Gyeonggi-do, 16675, Korea. Line conducted emissions are measured only at the 218 address. The following table identifies which facilities were utilized for radiated emission measurements documented in this report. Specific facilities are also identified in the test results sections.

218 Maeyeong-ro			
☐ Chamber 1(3m semi-anechoic chamber)			
☐ Chamber 2(3m semi-anechoic chamber)			
☐ Chamber 3(3m semi-anechoic chamber)			
☐ Chamber 4(3m Full-anechoic chamber)			
☐ Chamber 5(3m Full-anechoic chamber)			

UL Korea, Ltd. is accredited by IAS, Laboratory Code TL-637. The full scope of accreditation can be viewed at https://www.iasonline.org/wp-content/uploads/2017/05/TL-637-cert-New.pdf.

4. DECISION RULES AND MEASUREMENT UNCERTAINTY

4.1. METROLOGICAL TRACEABILITY

The measuring equipment utilized to perform the tests documented in this report has been calibrated in accordance with the manufacturer's recommendations, and is traceable to recognized national standards.

4.2. DECISION RULES

The Decision Rule is based on Simple Acceptance in accordance with ISO Guide 98-4:2012 Clause 8.2. (Measurement uncertainty is not taken into account when stating conformity with a specified requirement.)

4.3. DECISION RULE

Decision rule for statement(s) of conformity is based on Procedure 2, Clause 4.4.3 in IEC Guide 115:2007.

5. EQUIPMENT UNDER TEST

5.1. DESCRIPTION OF EUT

The EUT is a GSM/WCDMA/LTE 5G NR Phone + BT/BLE, DTS/UNII a/b/g/n/ac/ax and NFC. This test report addresses the WWAN operational mode.

Representative		Derivative		
model	Difference	model		
model		SM-A546U1	SM-S546VL	
	Hardware	Same as SM-A546U	Same as SM-A546U	
SM-A546U	Software	Same as SM-A546U	Different from SM-A546U	
			(Exclude some of the main band)	

Thus, SM-A546U was set for final test.

5.2. SOFTWARE AND FIRMWARE

The test utility software used during testing was WINNF-TS-0122 V1.0.2

5.3. DESCRIPTION OF TEST SETUP

SUPPORT EQUIPMENT

Support Equipment List						
Description Manufacturer Model Serial Number I				FCC ID		
Charger	SAMSUNG	EP-TA800	R37T7WW84Y9SEA	N/A		
Data Cable	SAMSUNG	EP-DN980	GH39-02116A	N/A		

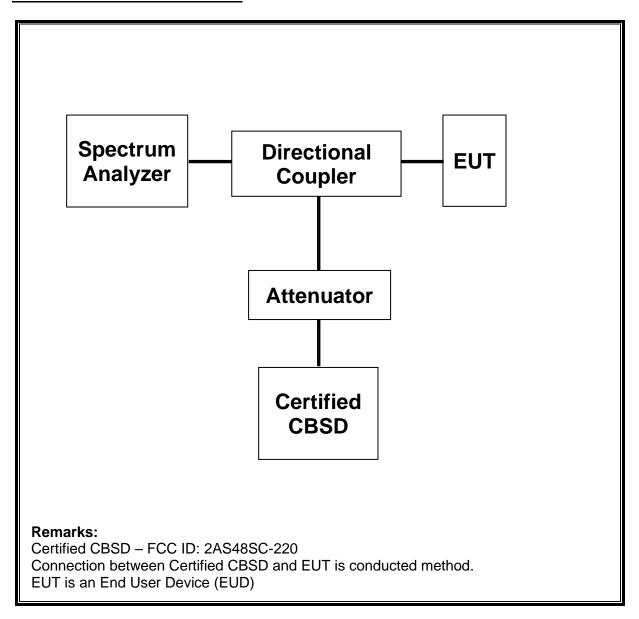
I/O CABLES

	I/O Cable List						
Cable No. Port # of identical ports Connector Type Cable Type Cable Length (m)					Remarks		
ĺ	1	DC Power	1	C to C Type	Shielded	1.0 m	N/A

TEST SETUP

The standalone EUT connected to a certified CBSD and Spectrum Analyzer and an RF cable respectively.

SETUP DIAGRAM OF TEST SYSTEM



6. TEST AND MEASUREMENT EQUIPMENT

The following test and measurement equipment was utilized for the tests documented in this report:

Test Equipment List							
Description Manufacturer Model S/N Cal D							
Spectrum Analyzer, EXA	Agilent (Keysight) Technologies	N9010A	MY54200580	2023-08-01			
Step Attenuator	Keysight	8494B	MY42155321	2023-08-02			
Step Attenuator	Keysight	8496B	MY42149783	2023-08-02			
Directional Coupler	KRYTAR	1850	164428	2023-08-01			

Test Software				
Description	Manufacturer	Model	Version Number	
Laptop (SAS – WINNForum Test Harness)	SAMSUNG	NT550XDA-KC58G	2.0	

7. END USER DEVICE ADDITIONAL REQUIREMENT

7.1. TEST REQUIREMENT

FCC Part 96.47

- (a) End User Devices may operate only if they can positively receive and decode an authorization signal transmitted by a CBSD, including the frequencies and power limits for their operation.
- (1) An End User Device must discontinue operations, change frequencies, or change its operational power level within 10 seconds of receiving instructions from its associated CBSD.

8. TEST PROCEDURE AND EUT CONFIGURATION

KDB 940660 D01 Part 96 CBRS v03, WINNF-TS-0122 V1.0.2

Additional requirements are required to End-User Device LTE Band 48 device base on CBSD protocol. During the test, the EUT and its companion certified CBSD (FCC ID: 2AS48SC-220) device communicate with each other.

Configuration	Frequency (MHz)	Power (dBm/MHz)	Bandwidth (MHz)
1	3560 – 3580	8	20
2	3600 – 3620	16	20

Configuration 1

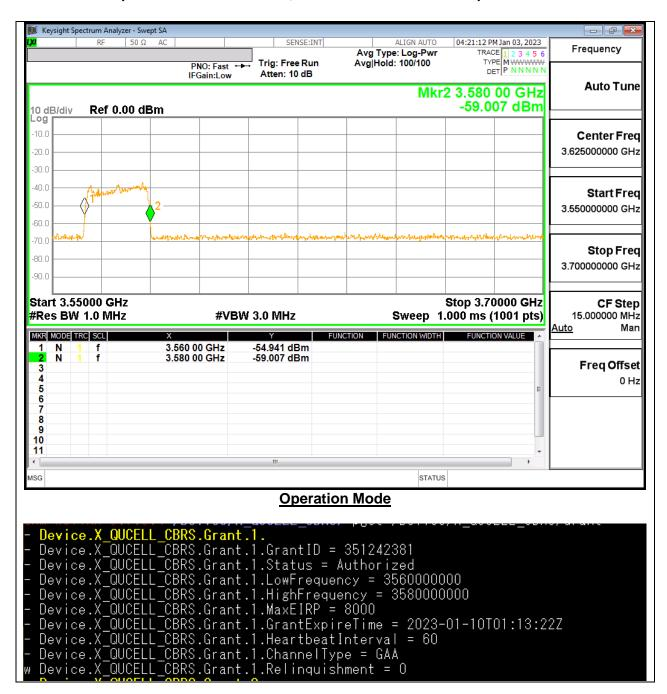
- a) Setup WINNF.PT.C.HBT.1 with 3560MHz-3580MHz and power level 8 dBm/MHz
- b) Enable AP service from companion device.
- c) Check EUT Transmitter Frequency and power
- d) Disable AP service from companion device and check EUT stop transmission within 10s.

Configuration 2

- a) Setup WINNF.PT.C.HBT.1 with 3600MHz-3620MHz and power level 16 dBm/MHz
- b) Enable AP service from companion device.
- c) Check EUT Transmitter Frequency and power
- d) Disable AP service from companion device and check EUT stop transmission within 10s.

TEST RESULTS

8.1. END USER DEVICE CONFIGURATION 1 (3560MHz - 3580MHz; MaxEIRP: 8 dBm/MHz)





Stop Operation Within 10 second Mode

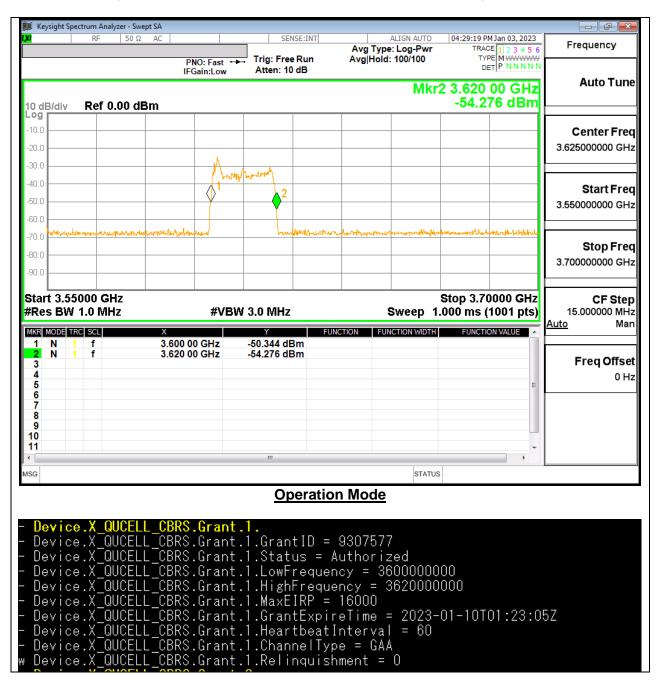
NOTE:

Marker 1: Authorized CBSD sends a signal to stop LTE transmission.

Marker 2-1 Delta: Time elapsed since signal to stop LTE transmission. EUD has stopped transmission.

Marker 3-1 Delta: 10 seconds has elapsed since CBSD has sent a signal to stop LTE transmission to EUT.

8.2. END USER DEVICE CONFIGURATION 2 (3600MHz - 3620MHz; MaxEIRP: 16 dBm/MHz)



Stop Operation Within 10 second Mode

NOTE:

Marker 1: Authorized CBSD sends a signal to stop LTE transmission.

Marker 2-1 Delta: Time elapsed since signal to stop LTE transmission. EUD has stopped transmission.

Marker 3-1 Delta: 10 seconds has elapsed since CBSD has sent a signal to stop LTE transmission to EUT.

END OF REPORT