

#### HCT Co., Ltd.

74, Seoicheon-ro 578beon-gil, Majang-myeon, Icheon-si, Gyeonggi-do, 17383 KOREA Tel. +82 31 634 6300 Fax. +82 31 645 6401

Appendix A:				
Test Setup				
Photo				

FCC ID A3LSMA546E

File No.	
HCT-RF-2301-FC052-P	HCT-RF-2301-FC053-P
HCT-RF-2301-FC054-P	HCT-RF-2301-FC055-P
HCT-RF-2301-FC056-P	HCT-RF-2301-FC057-P
HCT-RF-2301-FC058-P	HCT-RF-2301-FC059-P

### **REVISION HISTORY**


The revision history for this document is shown in table.

Revision No.	Date of Issue	Description
0	January 18, 2023	Initial Release




### **1. Radiated Test Setup Photo**

Radiated spurious emissions & Restricted Band Edge (Above 1 GHz)








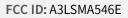


FCC ID: A3LSMA546E






















#### Radiated spurious emissions (Below 1GHz)






FCC ID: A3LSMA546E











FCC ID: A3LSMA546E



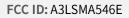









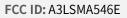










NFC Radiated Test Setup Photo for below 30 MHz:




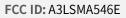






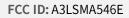























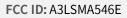


NFC Radiated Test Setup Photo for 30 MHz ~ 1 GHz :







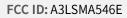



























## 2. Conducted Test Setup Photo








### 3. DFS Test Setup Photo



File No. HCT-RF-2301-FC052-P HCT-RF-2301-FC053-P HCT-RF-2301-FC054-P HCT-RF-2301-FC055-P HCT-RF-2301-FC056-P HCT-RF-2301-FC057-P HCT-RF-2301-FC058-P HCT-RF-2301-FC059-P





# 4. AC Power Line Conducted Test Setup Photo

