

11. SETUP PHOTOS

RADIATED RF AND AC LINE CONDUCTED MEASUREMENT SETUP



Page 29 of 31

LOOP ANTENNA ORIENTATIONS

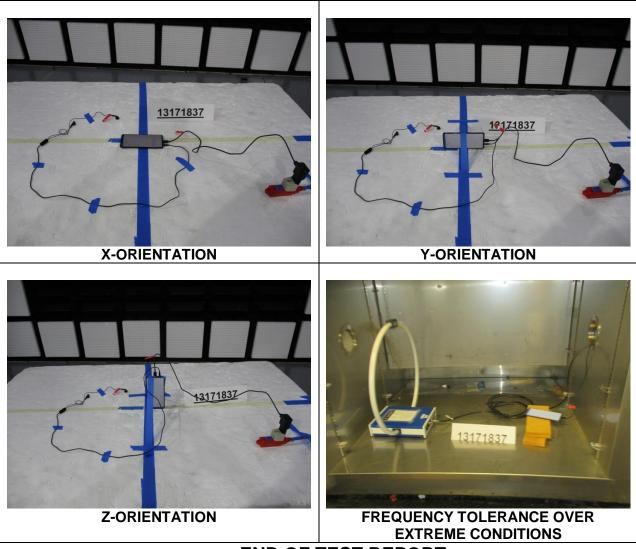


GROUND-PARALLEL

UL VERIFICATION SERVICES INC. 47173 Benicia Street, Fremont, CA 94538; USA This report shall not be reproduced except in full, without the written approval of UL Verification Services Inc. FAX:(510) 661-0888

Page 30 of 31

ORIENTATIONS AND FREQUENCY TOLERANCE OVE EXTREME CONDITIONS



END OF TEST REPORT

Page 31 of 31