

11. SETUP PHOTOS

RADIATED EMISSION BELOW 30 MHz





Page 28 of 32


RADIATED EMISSION ABOVE 30 MHz






RADIATED RF MEASUREMENT SETUP FOR PORTABLE CONFIGURATION







Page 30 of 32




TEMPERATURE CHAMBER ENVIRONMENT



AC MAINS LINE CONDUCTED EMISSION





END OF REPORT

Page 32 of 32