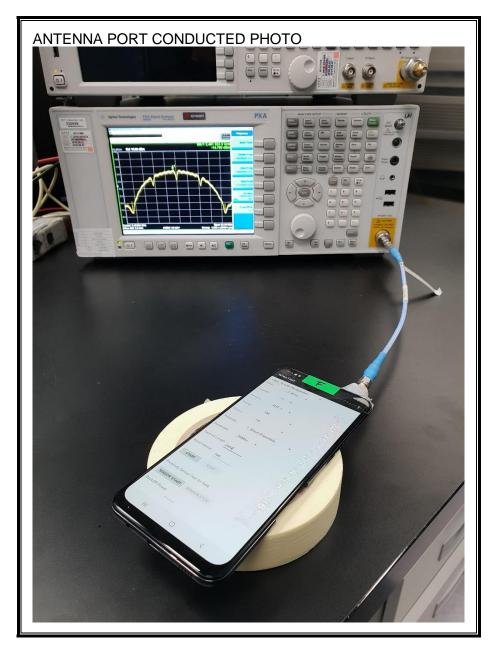

# **15. SETUP PHOTOS**


## ANTENNA PORT CONDUCTED RF MEASUREMENT SETUP



Page 255 of 261


## RADIATED RF MEASUREMENT SETUP (BELOW 1 GHz)






Page 256 of 261

## RADIATED RF MEASUREMENT SETUP (ABOVE 1 GHz)






Page 257 of 261

### RADIATED RF MEASUREMENT SETUP FOR PORTABLE CONFIGURATION






Page 258 of 261


UL Korea, Ltd. Suwon Laboratory 218 Maeyeong-ro, Yeongtong-gu, Suwon-si, Gyeonggi-do, 16675 Korea TEL: (031) 337-9902,FAX: (031) 213-5433 UL Korea, Ltd. Confidential


This report shall not be reproduced except in full, without the written approval of UL Korea, Ltd.



Page 259 of 261


### POWERLINE CONDUCTED EMISSIONS MEASUREMENT SETUP





Page 260 of 261

### **DYNAMIC FREQUENCY SELECTION MEASUREMENT SETUP**



**END OF REPORT** 

Page 261 of 261