
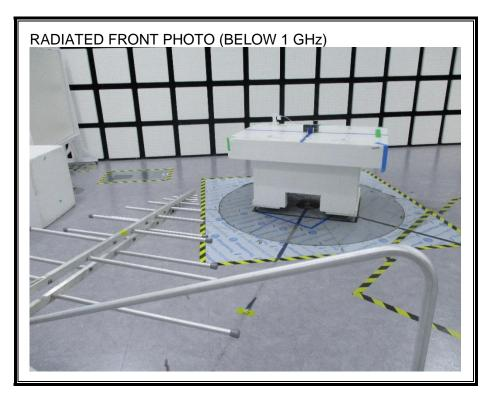
# **13. SETUP PHOTOS**


## ANTENNA PORT CONDUCTED RF MEASUREMENT SETUP



Page 79 of 84


### RADIATED RF MEASUREMENT SETUP (BELOW 1 GHz)






Page 80 of 84

## RADIATED RF MEASUREMENT SETUP (ABOVE 1 GHz)







Page 81 of 84

# RADIATED RF MEASUREMENT SETUP FOR PORTABLE CONFIGURATION







Page 82 of 84



### POWERLINE CONDUCTED EMISSIONS MEASUREMENT SETUP





# **END OF REPORT**

Page 84 of 84

UL Korea, Ltd. Suwon Laboratory 218 Maeyeong-ro, Yeongtong-gu, Suwon-si, Gyeonggi-do, 16675, Korea TEL: (031) 337-9902 FAX: (031) 213-5433 UL Korea, Ltd. Confidential

This report shall not be reproduced except in full, without the written approval of UL Korea, Ltd.