

HCT Co., Ltd.

74, Seoicheon-ro 578beon-gil, Majang-myeon, Icheon-si, Gyeonggi-do, 17383 KOREA Tel. +82 31 634 6300 Fax. +82 31 645 6401

Appendix A: Test Setup Photo FCC ID A3LSMA315G

File No.

HCT-RF-2008-FC002-P HCT-RF-2008-FC003-P HCT-RF-2008-FC004-P HCT-RF-2008-FC005-P HCT-RF-2008-FC007-P

REVISION HISTORY

The revision history for this document is shown in table.

Revision No.	Date of Issue	Description
0	August 06, 2020	Initial Release



1. Radiated Test Setup Photo

Radiated spurious emissions & Restricted Band Edge (Above 1 GHz)




























Radiated spurious emissions (Below 1GHz)





























NFC Radiated Test Setup Photo for below 30 MHz:





























NFC Radiated Test Setup Photo for 30 MHz \sim 1 GHz :



























2. Conducted Test Setup Photo





3. DFS Test Setup Photo





4. AC Power Line Conducted Test Setup Photo

