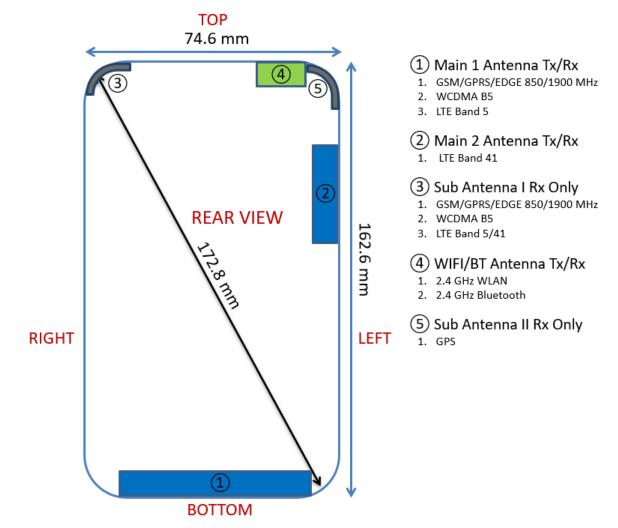
APPENDIX E: DUT ANTENNA DIAGRAM & SAR TEST SETUP PHOTOGRAPHS

FCC ID A3LSMA127FN		SAR EVALUATION REPORT	SAMSUNG	Approved by: Quality Manager
Test Dates:	DUT Type:			APPENDIX E:
05/20/21 - 06/08/21	Portable Handset			Page 1 of 12



Note: Exact antenna dimensions and separation distances are shown in the Technical Descriptions in the FCC Filing.

Figure E-1 DUT Antenna Locations

FCC ID A3LSMA127FN	POTEST. Proad to že part of @element	SAR EVALUATION REPORT	SAMSUNG	Approved by: Quality Manager
Test Dates:	DUT Type:			APPENDIX E:
05/20/21 - 06/08/21	Portable Handset			Page 2 of 12

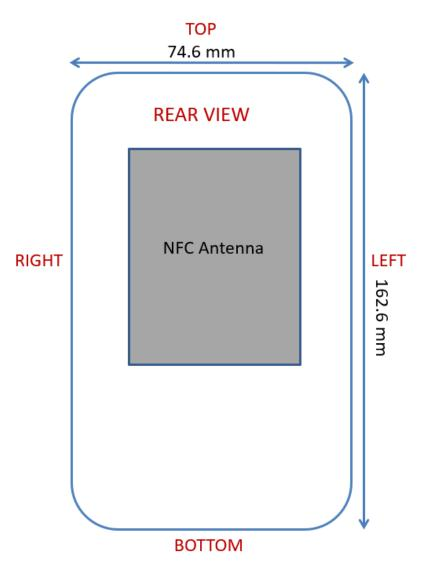




Figure E-2 NFC Antenna Locations

	FCC ID A3LSMA127FN		SAR EVALUATION REPORT	SAMSUNG	Approved by: Quality Manager
	Test Dates:	DUT Type:			APPENDIX E:
	05/20/21 - 06/08/21	Portable Handset			Page 3 of 12
© 202	21 PCTEST				




SAR Test Setup Photo 1 – Head, Right Cheek at 0 mm



SAR Test Setup Photo 2 – Head, Right Tilt at 0 mm

FCC ID A3LSMA127FN	PCTEST Proud to be part of @ element	SAR EVALUATION REPORT	SAMSUNG	Approved by: Quality Manager
Test Dates:	DUT Type:			APPENDIX E:
05/20/21 - 06/08/21	Portable Handset			Page 4 of 12



SAR Test Setup Photo 3 - Head, Left Cheek at 0 mm



SAR Test Setup Photo 4 – Head, Left Tilt at 0 mm

FCC ID A3LSMA127FN		SAR EVALUATION REPORT	SAMSUNG	Approved by: Quality Manager
Test Dates:	DUT Type:			APPENDIX E:
05/20/21 - 06/08/21	Portable Handset			Page 5 of 12




SAR Test Setup Photo 5 – Body-Worn, Back Side at 15 mm



SAR Test Setup Photo 6 – Phablet, Back Side at 14 mm

FCC ID A3LSMA127FN	PCTEST Proof to be part of @ element	EVALUATION REPORT	SAMSUNG	Approved by: Quality Manager
Test Dates:	DUT Type:			APPENDIX E:
05/20/21 - 06/08/21	Portable Handset			Page 6 of 12



SAR Test Setup Photo 7 – Hotspot, Back Side at 10 mm



SAR Test Setup Photo 8 – Phablet, Back Side at 0 mm

FCC ID A3LSMA127FN	Provide to be part of the element	SAR EVALUATION REPORT	SAMSUNG	Approved by: Quality Manager
Test Dates:	DUT Type:			APPENDIX E:
05/20/21 - 06/08/21	Portable Handset			Page 7 of 12




SAR Test Setup Photo 9 – Hotspot, Front Side at 10 mm



SAR Test Setup Photo 10 – Phablet, Front Side at 0 mm

FCC ID A3LSMA127FN	Real Description Report	SAMSUNG	Approved by: Quality Manager
Test Dates:	DUT Type:		APPENDIX E:
05/20/21 - 06/08/21	Portable Handset		Page 8 of 12



SAR Test Setup Photo 11 – Hotspot, Bottom Edge at 10 mm




SAR Test Setup Photo 12 – Hotspot, Top Edge at 10 mm

FCC ID A3LSMA127FN	Road to be part of Selement	SAR EVALUATION REPORT	SAMSUNG	Approved by: Quality Manager
Test Dates:	DUT Type:			APPENDIX E:
05/20/21 - 06/08/21	Portable Handset			Page 9 of 12



SAR Test Setup Photo 13 – Phablet, Top Edge at 0 mm




SAR Test Setup Photo 14 – Hotspot, Right Edge at 10 mm

FCC ID A3LSMA127FN	POTEST. Proad to be pert of @ element	SAR EVALUATION REPORT	SAMSUNG	Approved by: Quality Manager
Test Dates:	DUT Type:			APPENDIX E:
05/20/21 - 06/08/21	Portable Handset			Page 10 of 12



SAR Test Setup Photo 15 – Phablet, Left Edge at 11 mm



SAR Test Setup Photo 16 – Hotspot, Left Edge at 10 mm

FCC ID A3LSMA127FN	Road to be part of @stempert	AR EVALUATION REPORT	SAMSUNG	Approved by: Quality Manager
Test Dates:	DUT Type:			APPENDIX E:
05/20/21 - 06/08/21	Portable Handset			Page 11 of 12



SAR Test Setup Photo 17 – Phablet, Left Edge at 0 mm



SAR Test Setup Photo 18 – Horizontal and Vertical Reference Lines

	FCC ID A3LSMA127FN		SAR EVALUATION REPORT	SAMSUNG	Approved by: Quality Manager
	Test Dates:	DUT Type:			APPENDIX E:
	05/20/21 - 06/08/21	Portable Handset			Page 12 of 12
© 202	21 PCTEST				