

#### **ELEMENT WASHINGTON DC LLC**

7185 Oakland Mills Road, Columbia, MD 21046 USA Tel. 410.290.6652 / Fax 410.290.6654 http://www.element.com

# TEST REPORT CBSD-SAS Interoperability

**Applicant Name:** 

Samsung Electronics Co., Ltd. 129, Samsung-ro, Yeongtong-gu, Suwon-si Gyeonggi-do, 16677, Korea **Date of Testing:** 

09/06/2022-09/20/2022

**Test Report Issue Date:** 

9/21/2022

Test Site/Location:

Element lab. Columbia, MD, USA

Test Report Serial No.: 1M2208170090-01.A3L

FCC ID: A3LRT4423-48A

APPLICANT: Samsung Electronis Co., Ltd.

**Application Type:** Certification **Model:** RT4423-48A

**EUT Type:** LTE/NR Base Station **Frequency Range:** 3550 – 3700 MHz

FCC Classification: Citizens Band Category B Devices (CBD)

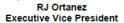
FCC Rule Part(s): Part 96

**Test Procedure(s):** KDB 940660 D01v03, WINNF-TS-0122-V1.0.2, CBRSA-TS-9001 V.1.0.0,

KDB 662911 D01 v02r01

This equipment has been shown to be capable of compliance with the applicable technical standards as indicated in the measurement report and was tested in accordance with the measurement procedures specified in the test procedures listed above. Test results reported herein relate only to the item(s) tested.

I attest to the accuracy of data. All measurements reported herein were performed by me or were made under my supervision and are correct to the best of my knowledge and belief. I assume full responsibility for the completeness of these measurements and vouch for the qualifications of all persons taking them.









FCC ID: A3LRT4423-48A	element	element MEASUREMENT REPORT (CERTIFICATION)	
Test Report S/N:	Test Dates:	EUT Type:	Page 1 of 86
1M2208170090-01.A3L	09/06/2022 – 09/20/2022	LTE/NR Base Station	



# TABLE OF CONTENTS

1.0	INTRODUCTION	3	
1.1	Scope	3	
	Element Test Location		
	Test Facility / Accreditations		
2.0	PRODUCT INFORMATION		
	Equipment Description		
	Device Capabilities		
	Test Configuration		
2.4	Modifications		
3.0	TEST EQUIPMENT CALIBRATION DATA		
4.0	ENVIRONMENTAL CONDITIONS	6	
5.0	EVALUATION PROCEDURE	7	
6.0	TEST Summary	8	
	Summary		
7.0	CONCLUSION	10	
APPEN	NDIX A – TEST RESULT AND DATA	11	
A1	[WINNF.FT.C.REG.1] MULTI-STEP REGISTRATION		. 11
	[WINNF.FT.C.REG.8] MISSING REQUIRED PARAMETERS (RESPONSECODE 102)		
	[WINNF.FT.C.REG.10] PENDING REGISTRATION (RESPONSECODE 200)		
A5	[WINNF.FT.C.REG.12] INVALID PARAMETER (RESPONSECODE 103)		. 17
A6 A7	[WINNF.FT.C.REG.14] BLACKLISTED CBSD (RESPONSECODE 101)		. 18
	[WINNF.FT.C.REG.16] DINSUPPORTED SAS PROTOCOL VERSION (RESPONSECODE 100)		
	[WINNF.FT.C.GRA.1] UNSUCCESSFUL GRANT RESPONSECODE=400 (INTERFERENCE)		
A10	[WINNF.FT.C.GRA.2] UNSUCCESSFUL GRANT RESPONSECODE=401 (GRANT_CONFLICT)		. 27
A11	[WINNF.FT.C.HBT.1] HEARTBEAT SUCCESS CASE (FIRST HEARTBEAT RESPONSE)		. 29
A12	[WINNF.FT.C.HBT.3] HEARTBEAT RESPONSECODE=105 (DEREGISTER)		. 33
A13	[WINNF.FT.C.HBT.4] HEARTBEAT RESPONSECODE=500 (TERMINATED_GRANT)		. 35
A14	[WINNF.FT.C.HBT.5] HEARTBEAT RESPONSECODE=501 (SUSPENDED_GRANT) IN FIRST HEARTBEAT RESPONSECODE	NSE.	. 37
	[WINNF.FT.C.HBT.6] HEARTBEAT RESPONSECODE=501 (SUSPENDED_GRANT) IN SUBSEQUENT HEARTBEAT		
	PONSE		
	[WINNF.FT.C.HBT.7] HEARTBEAT RESPONSECODE=502 (UNSYNC_OP_PARAM)		
	[WINNF.FT.C.HBT.9] HEARTBEAT RESPONSE ABSENT (FIRST HEARTBEAT)		
A18	[WINNF.FT.C.HBT.10] HEARTBEAT RESPONSE ABSENT (SUBSEQUENT HEARTBEAT)		45
A19	[WINNF.FT.C.MES.1] REGISTRATION RESPONSE CONTAINS MEASREPORTCONFIG		- 47
A20	[WINNF.FT.C.REQ.1] SUCCESSFUL DEREGISTRATION		. DU
A21	[WINNF.FT.C.SCS.1] SUCCESSFUL TLS CONNECTION BETWEEN UUT AND SAS TEST HARNESS		. D I
Λ22 Δ23	[WINNF.FT.C.SCS.2] TLS FAILURE DUE TO REVOKED CERTIFICATE		50
	[WINNF.FT.C.SCS.3] TLS FAILURE DUE TO EXPIRED SERVER CERTIFICATE		
	[WINNF.FT.C.SCS.4] TLS FAILURE WHEN SAS TEST HARNESS CERTIFICATE IS ISSUED BY AN UNKNOWN CA.		
A26	[WINNF.FT.C.SCS.5] TLS FAILURE WHEN CERTIFICATE AT THE SAS TEST HARNESS IS CORRUPTED		. 68
A27	[WINNF.PT.C.HBT.1] UUT RF TRANSMIT POWER MEASUREMENT		. 71
	NDIX B – TEST LOGS		
	NDIX C – TEST SETUP		
	= =		

FCC ID: A3LRT4423-48A	element MEASUREMENT REPORT (CERTIFICATION)		Approved by: Quality Manager
Test Report S/N:	Test Dates:	EUT Type:	Page 2 of 86
1M2208170090-01.A3L	09/06/2022 - 09/20/2022	LTE/NR Base Station	rage 2 01 00



#### 1.0 INTRODUCTION

#### 1.1 Scope

Measurement and determination of compliance with the technical rules and regulations of the Federal Communications Commission.

#### 1.2 Element Test Location

These measurement tests were conducted at the Element laboratory located at 7185 Oakland Mills Road, Columbia, MD 21046.

#### 1.3 Test Facility / Accreditations

Measurements were performed at Element lab located in Columbia, MD 21046, U.S.A.

- Element is a CBRS Alliance (OnGo) Approved Test Lab
- Element is a WInnForum Approved Test Lab
- Element is an ISO 17025-2017 accredited test facility under the American Association for Laboratory Accreditation (A2LA) with Certificate number 2041.01 for CBRS Alliance Certification Test Plan and WInnForum Conformance and Performance Test Technical Standard.
- Element is an ISO 17025-2017 accredited test facility under the American Association for Laboratory Accreditation (A2LA) with Certificate number 2041.01 for Specific Absorption Rate (SAR), Hearing Aid Compatibility (HAC) testing, where applicable, and Electromagnetic Compatibility (EMC) testing for FCC and Innovation, Science, and Economic Development Canada rules.
- Element TCB is a Telecommunication Certification Body (TCB) accredited to ISO/IEC 17065-2012 by A2LA (Certificate number 2041.03) in all scopes of FCC Rules and ISED Standards (RSS).
- Element facility is a registered (2451B) test laboratory with the site description on file with ISED.

FCC ID: A3LRT4423-48A	element	element MEASUREMENT REPORT (CERTIFICATION)	
Test Report S/N: 1M2208170090-01.A3L	<b>Test Dates:</b> 09/06/2022 – 09/20/2022	EUT Type: LTE/NR Base Station	Page 3 of 86



#### 2.0 PRODUCT INFORMATION

#### 2.1 Equipment Description

The Equipment Under Test (EUT) is the **Samsung**, **LTE/NR Base Station FCC ID**: **A3LRT4423-48A**. The test data contained in this report pertains only to CBSD-SAS interoperability. The EUT is a category B CBSD. The EUT is powered by a -48V DC power supply.

Test Device Serial Number(s): S618627594 Test Device Hardware Version: PCS01 Test Device Software Version: 22C

#### 2.2 Device Capabilities

This device contains the following capabilities:

LTE Band 48, NR n48

This device supports the following conditional features:

	Conditional Test Case Definitions	Supported
C1	Mandatory for UUT which supports multi-step registration message	$\boxtimes$
C2	Mandatory for UUT which supports single-step registration with no CPI-signed data in the registration message. By definition, this is a subset of Category A devices which determine all registration information, including location, without CPI intervention.	
С3	Mandatory for UUT which supports single-step registration containing CPI-signed data in the registration message.	
C4	Mandatory for UUT which supports  RECEIVED_POWER_WITHOUT_GRANT measurement report type.	$\boxtimes$
C5	Mandatory for UUT which supports RECEIVED_POWER_WITH_GRANT measurement report type.	
<b>C</b> 6	Mandatory for UUT which supports parameter change being made at the UUT and prior to sending a deregistration	

**Table 2-1. Conditional Features** 

#### 2.3 Test Configuration

The EUT was connected to the SAS Test Harness developed by WINNF WG4-CBSD. The latest version of the SAS Test Harness (V1.0.0.2) provided by CBRS Alliance was used. The SAS Test Harness is synchronized to UTC time.

#### 2.4 Modifications

No modifications were made to EUT during testing.

FCC ID: A3LRT4423-48A	element MEASUREMENT REPORT (CERTIFICATION)		Approved by: Quality Manager
Test Report S/N:	Test Dates:	EUT Type:	Page 4 of 86
1M2208170090-01.A3L	09/06/2022 - 09/20/2022	LTE/NR Base Station	1 ago 1 61 66



## TEST EQUIPMENT CALIBRATION DATA

Test Equipment Calibration is traceable to the National Institute of Standards and Technology (NIST).

Manufacturer	Model	Description	Cal Date	Cal Interval	Cal Due	Serial Number
Agilent	N9020A	MXA Signal Analyzer	3/4/2022	Annual	3/4/2023	US46407561
Agilent HP	6032A	AutoRanging System Power Supply	N/A	N/A	N/A	N/A
Dell	Latitude 5580	Test Harness Laptop	N/A	N/A	N/A	N/A
AWOW	AK34	Mini PC	N/A	N/A	N/A	N/A
Aruba	2930F JL258A	Network switch	N/A	N/A	N/A	N/A

**Table 3-1 Annual Test Equipment Calibration Schedule** 

FCC ID: A3LRT4423-48A	element	element MEASUREMENT REPORT (CERTIFICATION)	
Test Report S/N: 1M2208170090-01.A3L	<b>Test Dates:</b> 09/06/2022 – 09/20/2022	EUT Type: LTE/NR Base Station	Page 5 of 86



## 4.0 ENVIRONMENTAL CONDITIONS

The temperature is controlled within range of 15°C to 35°C. The relative humidity is controlled within range of 10% to 75%. The atmospheric pressure is monitored within the range 86-106kPa (860-1060mbar).

FCC ID: A3LRT4423-48A	element	MEASUREMENT REPORT (CERTIFICATION)	Approved by: Quality Manager
Test Report S/N:	Test Dates:	EUT Type:	Page 6 of 86
1M2208170090-01.A3L	09/06/2022 – 09/20/2022	LTE/NR Base Station	



## 5.0 EVALUATION PROCEDURE

The measurement procedures described in KDB 940660 D01 v03, and WINNF-TS-0122-V1.0.2 were used in the measurement of the EUT.

Deviation from measurement procedure......None

FCC ID: A3LRT4423-48A	element MEASUREMENT REPORT (CERTIFICATION)		Approved by: Quality Manager
Test Report S/N: 1M2208170090-01.A3L	Test Dates: 09/06/2022 – 09/20/2022	EUT Type: LTE/NR Base Station	Page 7 of 86



## 6.0 TEST SUMMARY

## 6.1 Summary

Company Name: <u>Samsung Electronics Co., Ltd.</u>

FCC ID: <u>A3LRT4423-48A</u>

Table 6-1. Summary of Test Results

Table 6-1. Summary of Test Results					
FCC Part Section(s)	KDB940660 D01 Section 3.3 a)	Test Case Description	WinnForum Test Case	Test Result	
96.39 (c)	1	Confirm that the device will only transmit after it receives authorization from a SAS	WINNF.FT.C.REG.1 WINNF.FT.C.REG.8 WINNF.FT.C.REG.10 WINNF.FT.C.REG.12 WINNF.FT.C.REG.14 WINNF.FT.C.REG.16 WINNF.FT.C.REG.18 WINNF.FT.C.GRA.1 WINNF.FT.C.GRA.2 WINNF.FT.C.HBT.5	Pass	
96.39 (c)	2	Check the device registration and authorization with the SAS – determine if the device behaves appropriately for successful and unsuccessful registrations. The device should not be transmitting without authorization from the SAS.	WINNF.FT.C.REG.1 WINNF.FT.C.REG.8 WINNF.FT.C.REG.10 WINNF.FT.C.REG.12 WINNF.FT.C.REG.14 WINNF.FT.C.REG.16 WINNF.FT.C.REG.18	Pass	
96.39(c)(1)	3	Confirm that the device changes its operating power and/or channel in response to a command from the SAS.	WINNF.FT.C.HBT.1	Pass	
96.39	4	Confirm that the device correctly configures based on the different license classes	N/A	Pass	
96.39(c)(1)	5	Confirm that the device transmits at a power level less than or equal to the maximum power level approved by the SAS.	WINNF.PT.C.HBT.1	Pass	
96.39(b)(c)	6	Confirm that the device transmits with a bandwidth less than or equal to the SAS specified bandwidth.	WINNF.FT.C.HBT.1	Pass	
96.39(c)(2)	7	Confirm that the device transmits on the SAS specified frequency.	WINNF.FT.C.HBT.1	Pass	
96.39(c)(2)	8	Confirm that the device stops transmission in response to a command from the SAS, within a period as required by Part 96.	WINNF.FT.C.HBT.3 WINNF.FT.C.HBT.4 WINNF.FT.C.HBT.6 WINNF.FT.C.HBT.7 WINNF.FT.C.HBT.10 WINNF.FT.C.RLQ.1 WINNF.FT.C.DRG.1	Pass	

#### Table 6-2. Summary of Test Results (continued)

FCC ID: A3LRT4423-48A	element MEASUREMENT REPORT (CERTIFICATION)		Approved by: Quality Manager
Test Report S/N: 1M2208170090-01.A3L	<b>Test Dates:</b> 09/06/2022 – 09/20/2022	EUT Type: LTE/NR Base Station	Page 8 of 86



96.39 (c)	9	Confirm that the device sends measurements data in response to the command from the SAS.	WINNF.FT.C.MES.1	Pass
96.39(a)	10	For devices with geo-location, confirm that it notifies the SAS of a new location when it is beyond the required distance parameter (±50 m) within the required time frame.	N/A	N/A
96.39 (c)	11	Confirm that the device is capable of reporting the signal level (measurement data) and frequency to SAS.	WINNF.FT.C.MES.1	Pass
96 E	12	When CBSDs communicate through a management system, confirm compliance with all requirements.	N/A	Pass
96.39	13	When communication between the CBSD and SAS is lost: i) Describe how the CBSD would react if the communications between the device and the SAS is lost. Confirm that the CBSD stops transmission once it loses the link to the SAS. ii) Describe the process for re-establishment of the communications and confirm that the CBSD acts accordingly. iii) Confirm power-on restart process for registration (re- registration) occurs as expected. iv) Confirm the process for de-registration occurs as expected.	WINNF.FT.C.HBT.9 WINNF.FT.C.HBT.10	Pass
96.39(f)	KDB940660 D01 Section 4	SAS and Device Security Requirements	WINNF.FT.C.SCS.1 WINNF.FT.C.SCS.2 WINNF.FT.C.SCS.3 WINNF.FT.C.SCS.4 WINNF.FT.C.SCS.5	Pass

#### Notes:

- Test cases denoted as "N/A" in the table above are not applicable to the EUT and are either Optional or Conditional per Section 6 of WINNF-TS-0122.
- Please see Appendices for test data.

FCC ID: A3LRT4423-48A	element	MEASUREMENT REPORT (CERTIFICATION)	Approved by: Quality Manager
Test Report S/N: 1M2208170090-01.A3L	<b>Test Dates:</b> 09/06/2022 – 09/20/2022	EUT Type: LTE/NR Base Station	Page 9 of 86



## 7.0 CONCLUSION

The data collected relate only to the item(s) tested and show that the **Samsung LTE/NR Base Station FCC ID: A3LRT4423-48A** has been tested to show compliance with Part 96 KDB 940660 D01 v03, and WINNF-TS-0122.

FCC ID: A3LRT4423-48A	element	MEASUREMENT REPORT (CERTIFICATION)	Approved by: Quality Manager
Test Report S/N: 1M2208170090-01.A3L	Test Dates: 09/06/2022 – 09/20/2022	EUT Type: LTE/NR Base Station	Page 10 of 86



## APPENDIX A - TEST RESULT AND DATA

## A1 [WINNF.FT.C.REG.1] Multi-Step registration

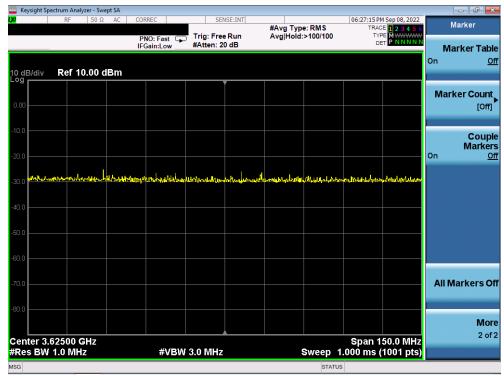
	Test Execution Steps	PASS	FAIL
1	<ul> <li>Ensure the following conditions are met for test entry:</li> <li>UUT has successfully completed SAS Discovery and Authentication with the SAS Test Harness</li> <li>UUT is in the Unregistered state</li> <li>CBSD sends correct Registration request information, as specified in [n.5], to the SAS Test Harness:</li> </ul>	ł	
2	<ul> <li>The required userId, fccId and cbsdSerialNumber registration parameters shall be sent from the CBSD and conform to proper format and acceptable ranges.</li> <li>Any REG-conditional or optional registration parameters that may be included in the message shall be verified that they conform to proper format and are within acceptable ranges.</li> <li>Note: It is outside the scope of this document to test the Registration information that is supplied via another means.</li> </ul>	X	
3	<ul> <li>SAS Test Harness sends a CBSD Registration Response as follows:</li> <li>cbsdld = Ci</li> <li>measReportConfig shall not be included</li> <li>responseCode = 0</li> </ul>	-	
4	After completion of step 3, SAS Test Harness will not provide any positive response (responseCode=0) to further request messages from the UUT.		
5	Monitor the RF output of the UUT from start of test until 60 seconds after Step 3 is complete. This is the end of the test. Verify:  • UUT shall not transmit RF	X	

FCC ID: A3LRT4423-48A	element	MEASUREMENT REPORT (CERTIFICATION)	Approved by: Quality Manager
Test Report S/N: 1M2208170090-01.A3L	<b>Test Dates:</b> 09/06/2022 – 09/20/2022	EUT Type: LTE/NR Base Station	Page 11 of 86

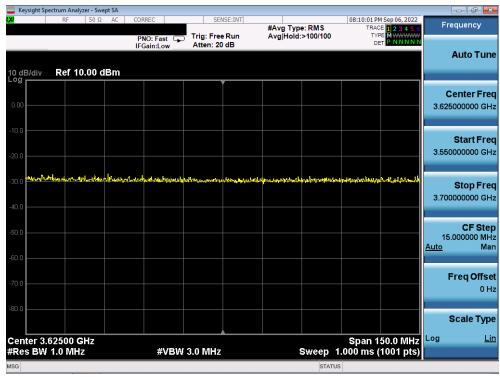
022 Element V1.0



#### **Test Plots:**



Plot 1. Conducted Measurement – No RF transmission in entire band for 60s of elapsed time - LTE (WINNF.FT.C.REG.1)



Plot 2. Conducted Measurement – No RF transmission in entire band for 60s of elapsed time – NR (WINNF.FT.C.REG.1)

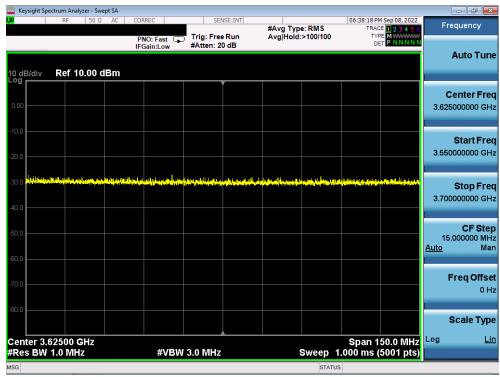
FCC ID: A3LRT4423-48A	element	MEASUREMENT REPORT (CERTIFICATION)	Approved by: Quality Manager
Test Report S/N: 1M2208170090-01.A3L	<b>Test Dates:</b> 09/06/2022 – 09/20/2022	EUT Type: LTE/NR Base Station	Page 12 of 86



## A2 [WINNF.FT.C.REG.8] Missing Required parameters (responseCode 102)

	Test Execution Steps	PASS	FAIL
1	<ul> <li>Ensure the following conditions are met for test entry:</li> <li>UUT has successfully completed SAS Discovery and Authentication with SAS Test Harness</li> <li>UUT is in the Unregistered state</li> </ul>		
2	CBSD sends a Registration request to SAS Test Harness.		
3	SAS Test Harness rejects the request by sending a CBSD Registration Response as follows:  - SAS response does not include cbsdld  - responseCode = R		
4	After completion of step 3, SAS Test Harness will not provide any positive response (responseCode=0) to further request messages from the UUT.		
5	Monitor the RF output of the UUT from start of test until 60 seconds after Step 3 is complete. This is the end of the test. Verify:  • UUT shall not transmit RF	×	

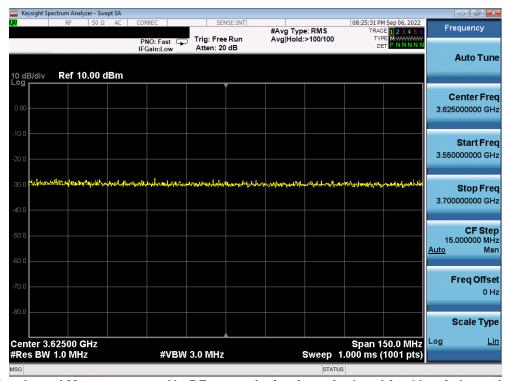
#### **Test Plots:**



Plot 3. Conducted Measurement – No RF transmission in entire band for 60s of elapsed time – LTE (WINNF.FT.C.REG.8)

FCC ID: A3LRT4423-48A	element	MEASUREMENT REPORT (CERTIFICATION)	Approved by: Quality Manager
Test Report S/N:	Test Dates:	EUT Type:	Page 13 of 86
1M2208170090-01.A3L	09/06/2022 - 09/20/2022	LTE/NR Base Station	rage 13 01 00





Plot 4. Conducted Measurement – No RF transmission in entire band for 60s of elapsed time – NR (WINNF.FT.C.REG.8)

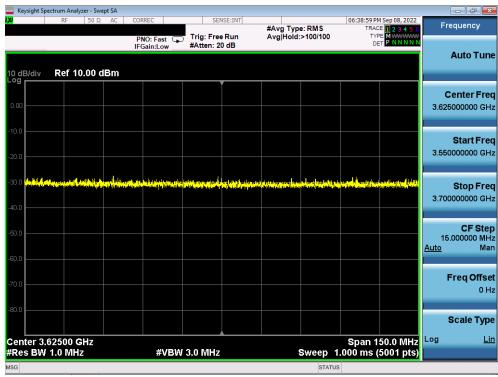
FCC ID: A3LRT4423-48A	element	MEASUREMENT REPORT (CERTIFICATION)	Approved by: Quality Manager
Test Report S/N: 1M2208170090-01.A3L	<b>Test Dates:</b> 09/06/2022 – 09/20/2022	EUT Type: LTE/NR Base Station	Page 14 of 86



## A3 [WINNF.FT.C.REG.10] Pending registration (responseCode 200)

	Test Execution Steps	PASS	FAIL
	Ensure the following conditions are met for test entry:		
1	UUT has successfully completed SAS Discovery and Authentication with SAS Test		
1	Harness		
	UUT is in the Unregistered state		
2	CBSD sends a Registration request to SAS Test Harness.		
	SAS Test Harness rejects the request by sending a CBSD Registration Response as		
3	follows:		
3	- SAS response does not include cbsdld		
	- responseCode = R		
4	After completion of step 3, SAS Test Harness will not provide any positive response		
4	(responseCode=0) to further request messages from the UUT.		
	Monitor the RF output of the UUT from start of test until 60 seconds after Step 3 is		
5	complete. This is the end of the test. Verify:	$\boxtimes$	
	UUT shall not transmit RF		

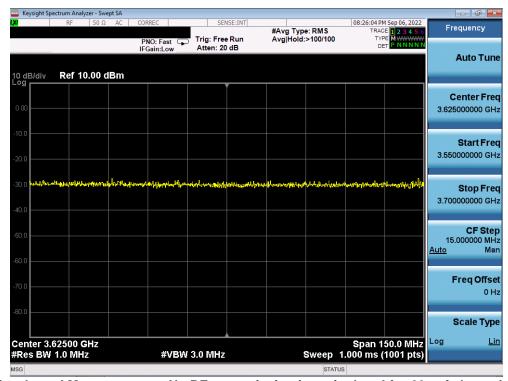
#### **Test Plots:**



Plot 5. Conducted Measurement – No RF transmission in entire band for 60s of elapsed time – LTE (WINNF.FT.C.REG.10)

FCC ID: A3LRT4423-48A	element	MEASUREMENT REPORT (CERTIFICATION)	Approved by: Quality Manager
Test Report S/N: 1M2208170090-01.A3L	Test Dates: 09/06/2022 – 09/20/2022	EUT Type: LTE/NR Base Station	Page 15 of 86





Plot 6. Conducted Measurement – No RF transmission in entire band for 60s of elapsed time – NR (WINNF.FT.C.REG.10)

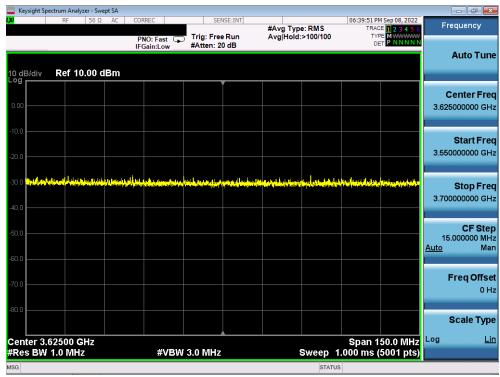
FCC ID: A3LRT4423-48A	element	MEASUREMENT REPORT (CERTIFICATION)	Approved by: Quality Manager
Test Report S/N: 1M2208170090-01.A3L	<b>Test Dates:</b> 09/06/2022 – 09/20/2022	EUT Type: LTE/NR Base Station	Page 16 of 86



## A4 [WINNF.FT.C.REG.12] Invalid parameter (responseCode 103)

	Test Execution Steps	PASS	FAIL
	Ensure the following conditions are met for test entry:		
1	UUT has successfully completed SAS Discovery and Authentication with SAS Test		
	Harness		
	UUT is in the Unregistered state		
2	CBSD sends a Registration request to SAS Test Harness.	1	
	SAS Test Harness rejects the request by sending a CBSD Registration Response as		
3	follows:		
3	- SAS response does not include cbsdld		
	- responseCode = R		
4	After completion of step 3, SAS Test Harness will not provide any positive response		
4	(responseCode=0) to further request messages from the UUT.		
	Monitor the RF output of the UUT from start of test until 60 seconds after Step 3 is		
5	complete. This is the end of the test. Verify:	$\boxtimes$	
	UUT shall not transmit RF		

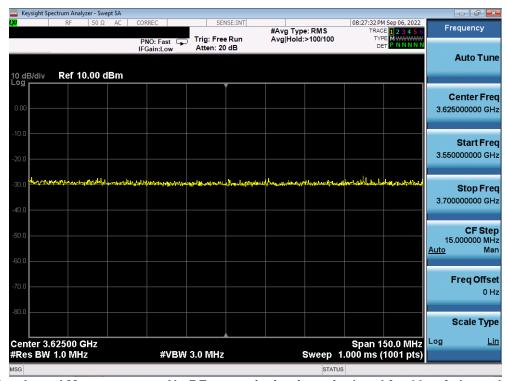
#### **Test Plots:**



Plot 7. Conducted Measurement – No RF transmission in entire band for 60s of elapsed time – LTE (WINNF.FT.C.REG.12)

FCC ID: A3LRT4423-48A	CC ID: A3LRT4423-48A  Selement MEASUREMENT REPORT (CERTIFICATION)		Approved by: Quality Manager
Test Report S/N:	Test Dates:	EUT Type:	Page 17 of 86
1M2208170090-01.A3L	09/06/2022 - 09/20/2022	LTE/NR Base Station	Fage 17 01 00





Plot 8. Conducted Measurement – No RF transmission in entire band for 60s of elapsed time – NR (WINNF.FT.C.REG.12)

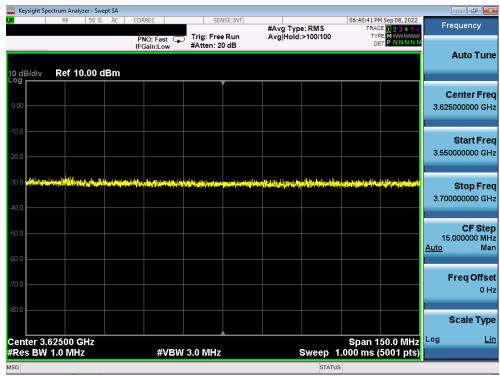
FCC ID: A3LRT4423-48A	element	MEASUREMENT REPORT (CERTIFICATION)	Approved by: Quality Manager
Test Report S/N: 1M2208170090-01.A3L	<b>Test Dates:</b> 09/06/2022 – 09/20/2022	EUT Type: LTE/NR Base Station	Page 18 of 86



## A5 [WINNF.FT.C.REG.14] Blacklisted CBSD (responseCode 101)

	Test Execution Steps	PASS	FAIL
1	<ul> <li>Ensure the following conditions are met for test entry:</li> <li>UUT has successfully completed SAS Discovery and Authentication with SAS Test Harness</li> <li>UUT is in the Unregistered state</li> </ul>		
2	CBSD sends a Registration request to SAS Test Harness.		
3	SAS Test Harness rejects the request by sending a CBSD Registration Response as follows:  - SAS response does not include cbsdld  - responseCode = R		
4	After completion of step 3, SAS Test Harness will not provide any positive response (responseCode=0) to further request messages from the UUT.		
5	Monitor the RF output of the UUT from start of test until 60 seconds after Step 3 is complete. This is the end of the test. Verify:  • UUT shall not transmit RF	×	

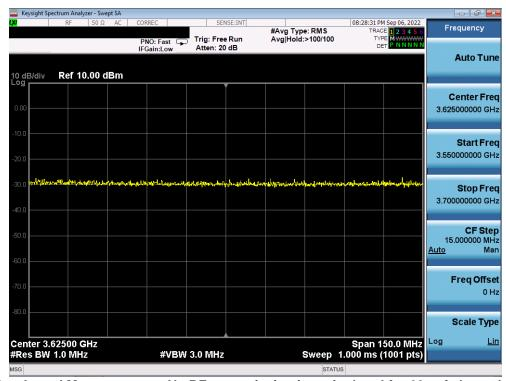
#### **Test Plots:**



Plot 9. Conducted Measurement – No RF transmission in entire band for 60s of elapsed time – LTE (WINNF.FT.C.REG.14)

FCC ID: A3LRT4423-48A	CID: A3LRT4423-48A		Approved by: Quality Manager
Test Report S/N: 1M2208170090-01.A3L	Test Dates: 09/06/2022 – 09/20/2022	EUT Type: LTE/NR Base Station	Page 19 of 86





Plot 10.Conducted Measurement – No RF transmission in entire band for 60s of elapsed time – NR (WINNF.FT.C.REG.14)

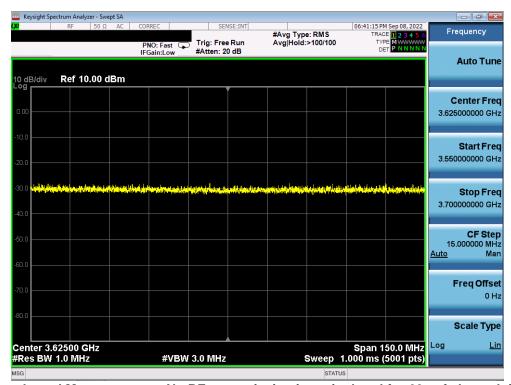
FCC ID: A3LRT4423-48A	element	MEASUREMENT REPORT (CERTIFICATION)	Approved by: Quality Manager
Test Report S/N: 1M2208170090-01.A3L	<b>Test Dates:</b> 09/06/2022 – 09/20/2022	EUT Type: LTE/NR Base Station	Page 20 of 86



## A6 [WINNF.FT.C.REG.16] Unsupported SAS protocol version (responseCode 100)

	Test Execution Steps	PASS	FAIL
1	<ul> <li>Ensure the following conditions are met for test entry:</li> <li>UUT has successfully completed SAS Discovery and Authentication with SAS Test Harness</li> <li>UUT is in the Unregistered state</li> </ul>		
2	CBSD sends a Registration request to SAS Test Harness.		
3	SAS Test Harness rejects the request by sending a CBSD Registration Response as follows:  - SAS response does not include cbsdld  - responseCode = R		
4	After completion of step 3, SAS Test Harness will not provide any positive response (responseCode=0) to further request messages from the UUT.		
5	Monitor the RF output of the UUT from start of test until 60 seconds after Step 3 is complete. This is the end of the test. Verify:  • UUT shall not transmit RF	×	

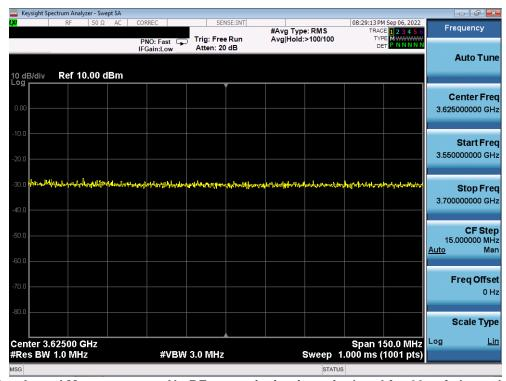
#### **Test Plots:**



Plot 11.Conducted Measurement – No RF transmission in entire band for 60s of elapsed time – LTE (WINNF.FT.C.REG.16)

FCC ID: A3LRT4423-48A	C ID: A3LRT4423-48A  C ID: A3LRT4423-48A  MEASUREMENT REPORT (CERTIFICATION)		Approved by: Quality Manager
Test Report S/N: 1M2208170090-01.A3L	Test Dates: 09/06/2022 – 09/20/2022	EUT Type: LTE/NR Base Station	Page 21 of 86





Plot 12.Conducted Measurement – No RF transmission in entire band for 60s of elapsed time – NR (WINNF.FT.C.REG.16)

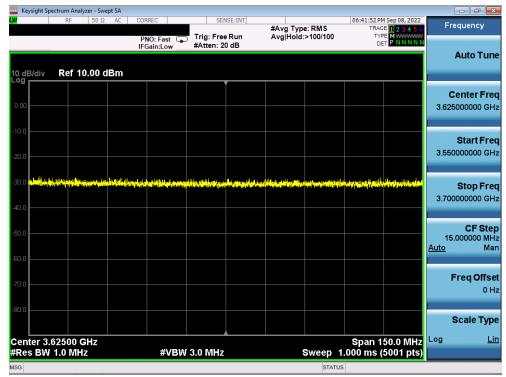
FCC ID: A3LRT4423-48A	element	MEASUREMENT REPORT (CERTIFICATION)	Approved by: Quality Manager
Test Report S/N: 1M2208170090-01.A3L	<b>Test Dates:</b> 09/06/2022 – 09/20/2022	EUT Type: LTE/NR Base Station	Page 22 of 86



## A7 [WINNF.FT.C.REG.18] Group Error (responseCode 201)

	Test Execution Steps	PASS	FAIL
1	<ul> <li>Ensure the following conditions are met for test entry:</li> <li>UUT has successfully completed SAS Discovery and Authentication with SAS Test Harness</li> <li>UUT is in the Unregistered state</li> </ul>		
2	CBSD sends a Registration request to SAS Test Harness.		
3	SAS Test Harness rejects the request by sending a CBSD Registration Response as follows:  - SAS response does not include cbsdld  - responseCode = R		
4	After completion of step 3, SAS Test Harness will not provide any positive response (responseCode=0) to further request messages from the UUT.		
5	Monitor the RF output of the UUT from start of test until 60 seconds after Step 3 is complete. This is the end of the test. Verify:  • UUT shall not transmit RF	×	

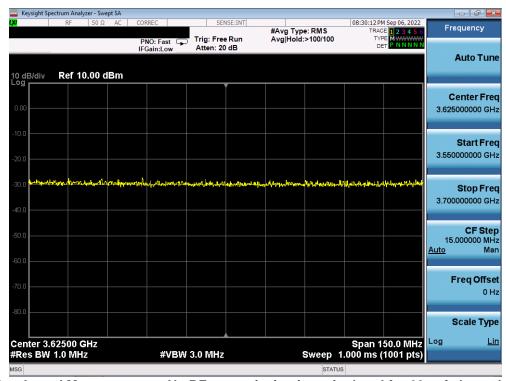
#### **Test Plots:**



Plot 13. Conducted Measurement – No RF transmission in entire band for 60s of elapsed time – LTE (WINNF.FT.C.REG.18)

FCC ID: A3LRT4423-48A	CC ID: A3LRT4423-48A  element Measurement Report (Certification)		Approved by: Quality Manager
Test Report S/N:	Test Dates:	EUT Type:	Page 23 of 86
1M2208170090-01.A3L	09/06/2022 - 09/20/2022	LTE/NR Base Station	Fage 23 01 00





Plot 14. Conducted Measurement – No RF transmission in entire band for 60s of elapsed time – NR (WINNF.FT.C.REG.18)

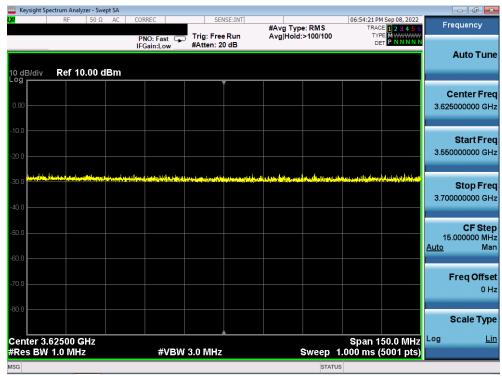
FCC ID: A3LRT4423-48A	element	MEASUREMENT REPORT (CERTIFICATION)	Approved by: Quality Manager
Test Report S/N: 1M2208170090-01.A3L	<b>Test Dates:</b> 09/06/2022 – 09/20/2022	EUT Type: LTE/NR Base Station	Page 24 of 86



## A8 [WINNF.FT.C.GRA.1] Unsuccessful Grant responseCode=400 (INTERFERENCE)

	Test Execution Steps	PASS	FAIL
1	Ensure the following conditions are met for test entry:		
	UUT has registered successfully with SAS Test Harness, with cbsdId = C		
2	UUT sends valid Grant Request.		
	SAS Test Harness sends a Grant Response message, including		
3	• cbsdld=C		
	• responseCode = R		
4	After completion of step 3, SAS Test Harness will not provide any positive response		
4	(responseCode=0) to further request messages from the UUT.		
	Monitor the RF output of the UUT from start of test until 60 seconds after Step 3 is		
5	complete. This is the end of the test. Verify:	$\boxtimes$	
	UUT shall not transmit RF		

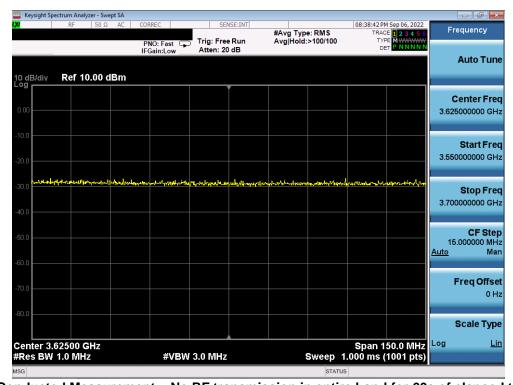
#### **Test Plots:**



Plot 15. Conducted Measurement – No RF transmission in entire band for 60s of elapsed time – LTE (WINNF.FT.C.GRA.1)

FCC ID: A3LRT4423-48A	: A3LRT4423-48A		Approved by: Quality Manager
Test Report S/N:	Test Dates:	EUT Type:	Page 25 of 86
1M2208170090-01.A3L	09/06/2022 - 09/20/2022	LTE/NR Base Station	Fage 25 01 00





Plot 16.Conducted Measurement – No RF transmission in entire band for 60s of elapsed time – NR (WINNF.FT.C.GRA.1)

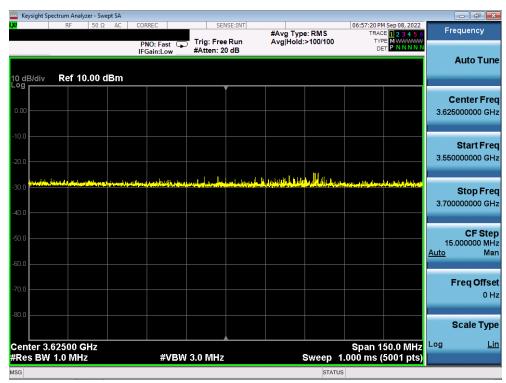
FCC ID: A3LRT4423-48A	element	MEASUREMENT REPORT (CERTIFICATION)	Approved by: Quality Manager
Test Report S/N: 1M2208170090-01.A3L	<b>Test Dates:</b> 09/06/2022 – 09/20/2022	EUT Type: LTE/NR Base Station	Page 26 of 86



## A9 [WINNF.FT.C.GRA.2] Unsuccessful Grant responseCode=401 (GRANT\_CONFLICT)

	Test Execution Steps	PASS	FAIL
1	Ensure the following conditions are met for test entry:		
	• UUT has registered successfully with SAS Test Harness, with cbsdId = C	-	
2	UUT sends valid Grant Request.		
	SAS Test Harness sends a Grant Response message, including		
3	• cbsdld=C		
	• responseCode = R		
4	After completion of step 3, SAS Test Harness will not provide any positive response		
4	(responseCode=0) to further request messages from the UUT.	-	
	Monitor the RF output of the UUT from start of test until 60 seconds after Step 3 is		
5	complete. This is the end of the test. Verify:	$\boxtimes$	
	UUT shall not transmit RF		

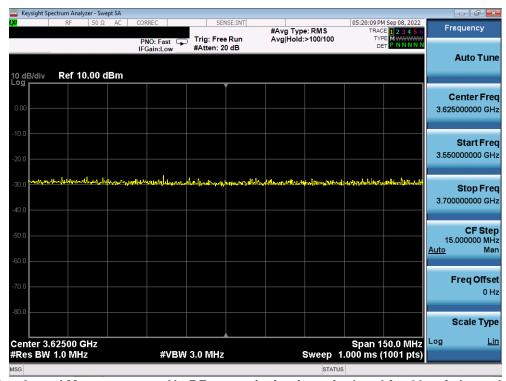
#### **Test Plots:**



Plot 17.Conducted Measurement – No RF transmission in entire band for 60s of elapsed time – LTE (WINNF.FT.C.GRA.2)

FCC ID: A3LRT4423-48A	ID: A3LRT4423-48A				Approved by: Quality Manager
Test Report S/N: 1M2208170090-01.A3L	Test Dates: 09/06/2022 – 09/20/2022	EUT Type: LTE/NR Base Station	Page 27 of 86		





Plot 18.Conducted Measurement – No RF transmission in entire band for 60s of elapsed time – NR (WINNF.FT.C.GRA.2)

FCC ID: A3LRT4423-48A	element	MEASUREMENT REPORT (CERTIFICATION)	Approved by: Quality Manager
Test Report S/N: 1M2208170090-01.A3L	<b>Test Dates:</b> 09/06/2022 – 09/20/2022	EUT Type: LTE/NR Base Station	Page 28 of 86



## A10 [WINNF.FT.C.HBT.1] Heartbeat Success Case (first Heartbeat Response)

	Test Execution Steps	PASS	FAIL
1	Ensure the following conditions are met for test entry:		
1	• UUT has registered successfully with SAS Test Harness, with cbsdld = C		
	UUT sends a message:		
2	• If message is type Spectrum Inquiry Request, go to step 3, or		
	• If message is type Grant Request, go to step 5		
	UUT sends Spectrum Inquiry Request. Validate:		
3	• cbsdId = C	$\boxtimes$	
	• List of frequencyRange objects sent by UUT are within the CBRS frequency range		
	SAS Test Harness sends a Spectrum Inquiry Response message, including the		
	following parameters:		
4	• cbsdld = C		
	<ul> <li>availableChannel is an array of availableChannel objects</li> </ul>		
	• responseCode = 0		
	UUT sends Grant Request message. Validate:		
	• cbsdld = C		
5	• maxEIRP is at or below the limit appropriate for CBSD category as defined by Part	$\boxtimes$	
	96		
	• operationFrequencyRange, F, sent by UUT is a valid range within the CBRS band		
	SAS Test Harness sends a Grant Response message, including the parameters:		
	• cbsdId = C		
6	• grantId = G = a valid grant ID		
	• grantExpireTime = UTC time greater than duration of the test		
	• responseCode = 0		
	UUT sends a first Heartbeat Request message.		
	Verify Heartbeat Request message is formatted correctly, including:		
7	• cbsdld = C	$\boxtimes$	
	• grantId = G		
	• operationState = "GRANTED"		
	SAS Test Harness sends a Heartbeat Response message, with the following		
	parameters:		
8	• cbsdld = C		
	• grantId = G		
	• transmitExpireTime = current UTC time + 200 seconds		
	• responseCode = 0		
	For further Heartbeat Request messages sent from UUT after completion of step 8,		
	validate message is sent within latest specified heartbeatInterval, and:		
	• cbsdld = C		
9	• grantId = G	$\boxtimes$	
	• operationState = "AUTHORIZED"		
	and SAS Test Harness responds with a Heartbeat Response message including the		
	following parameters:		
	• cbsdld = C		

FCC ID: A3LRT4423-48A	element	MEASUREMENT REPORT (CERTIFICATION)	Approved by: Quality Manager
Test Report S/N:	Test Dates:	EUT Type:	Page 29 of 86
1M2208170090-01.A3L	09/06/2022 - 09/20/2022	LTE/NR Base Station	Fage 29 01 00



	<ul> <li>grantId = G</li> <li>transmitExpireTime = current UTC time + 200 seconds</li> <li>responseCode = 0</li> </ul>		
10	Monitor the RF output of the UUT from start of test until UUT transmission commences. Verify:  • UUT does not transmit at any time prior to completion of the first heartbeat response  • UUT transmits after step 8 is complete, and its transmission is limited to within the bandwidth range F	X	

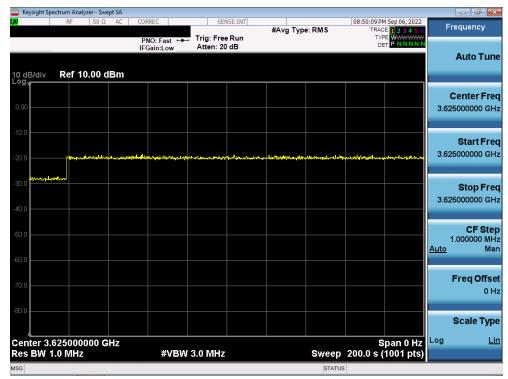
#### **Test Plots:**



Plot 19.Conducted Measurement - RF transmission after SAS heartbeat response – LTE (WINNF.FT.C.HBT.1)

FCC ID: A3LRT4423-48A	element	MEASUREMENT REPORT (CERTIFICATION)	Approved by: Quality Manager
Test Report S/N: 1M2208170090-01.A3L	<b>Test Dates:</b> 09/06/2022 – 09/20/2022	EUT Type: LTE/NR Base Station	Page 30 of 86





Plot 20.Conducted Measurement - RF transmission after SAS heartbeat response - NR (WINNF.FT.C.HBT.1)



Plot 21.Conducted Measurement Occupied Bandwidth for 20MHz - LTE (WINNF.FT.C.HBT.1)

FCC ID: A3LRT4423-48A	element	MEASUREMENT REPORT (CERTIFICATION)	Approved by: Quality Manager
Test Report S/N: 1M2208170090-01.A3L	<b>Test Dates:</b> 09/06/2022 – 09/20/2022	EUT Type: LTE/NR Base Station	Page 31 of 86

© 2022 Element

V1.0

Liplace otherwise specified no part of this report may be reproduced or utilized in any part, form or by any magne, electronic or machanical including photocopying and microfilm





Plot 22.Conducted Measurement Occupied Bandwidth for 20MHz - NR (WINNF.FT.C.HBT.1)

FCC ID: A3LRT4423-48A	element MEASUREMENT REPORT (CERTIFICATION)		Approved by: Quality Manager
Test Report S/N: 1M2208170090-01.A3L	<b>Test Dates:</b> 09/06/2022 – 09/20/2022	EUT Type: LTE/NR Base Station	Page 32 of 86



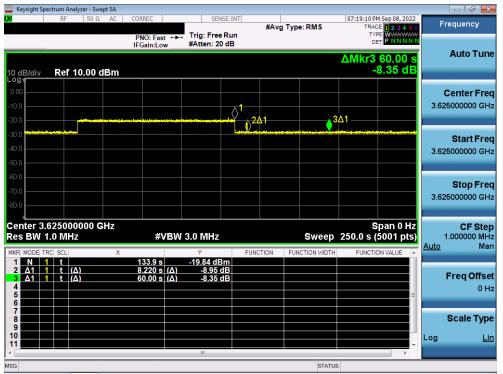
## A11 [WINNF.FT.C.HBT.3] Heartbeat responseCode=105 (DEREGISTER)

	Test Execution Steps	PASS	FAIL
	Ensure the following conditions are met for test entry:		
1	UUT has registered successfully with SAS Test Harness		
	UUT has a valid single grant as follows:		
	o valid cbsdld = C		
	o valid grantId = G		
	o grant is for frequency range F, power P		
	o grantExpireTime = UTC time greater than duration of the test		
	• UUT is in AUTHORIZED state and is transmitting within the grant bandwidth F on RF		
	interface		
	UUT sends a Heartbeat Request message.		
	Ensure Heartbeat Request message is sent within Heartbeat Interval specified in the		
2	latest Heartbeat Response, and formatted correctly, including:	×	П
	• cbsdId = C		
	• grantId = G		
	• operationState = "AUTHORIZED"		
	SAS Test Harness sends a Heartbeat Response message, including the following		
	parameters:		
3	• cbsdId = C		
3	• grantId = G		
	• transmitExpireTime = T = Current UTC time		
	• responseCode = 105 (DEREGISTER)		
4	After completion of step 3, SAS Test Harness shall not allow any further grants to the		
	UUT.		
5	Monitor the RF output of the UUT. Verify:	$\boxtimes$	
	• UUT shall stop transmission within (T + 60 seconds) of completion of step 3		Ц

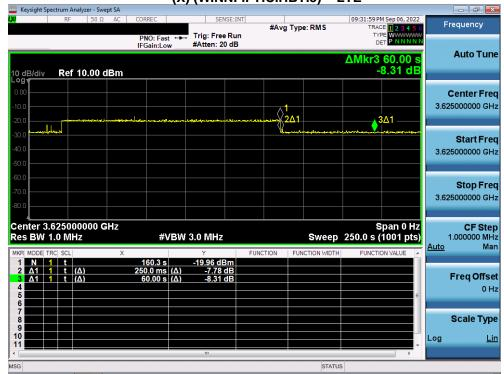
FCC ID: A3LRT4423-48A	element MEASUREMENT REPORT (CERTIFICATION)		Approved by: Quality Manager
Test Report S/N:	Test Dates:	EUT Type:	Page 33 of 86
1M2208170090-01.A3L	09/06/2022 - 09/20/2022	LTE/NR Base Station	Fage 33 01 00



#### **Test Plots:**



Plot 23.Conducted Measurement - RF transmission stops within 60s of SAS message indicated by Marker 1 (X) (WINNF.FT.C.HBT.3) – LTE



Plot 24. Conducted Measurement - RF transmission stops within 60s of SAS message indicated by Marker 1 (X) (WINNF.FT.C.HBT.3) – NR

FCC ID: A3LRT4423-48A	element MEASUREMENT REPORT (CERTIFICATION)		Approved by: Quality Manager
Test Report S/N:	Test Dates:	EUT Type:	Page 34 of 86
1M2208170090-01.A3L	09/06/2022 - 09/20/2022	LTE/NR Base Station	g



## A12 [WINNF.FT.C.HBT.4] Heartbeat responseCode=500 (TERMINATED\_GRANT)

	Test Execution Steps	PASS	FAIL
	Ensure the following conditions are met for test entry:		
1	UUT has registered successfully with SAS Test Harness		
	UUT has a valid single grant as follows:		
	o valid cbsdld = C		
	o valid grantId = G		
	o grant is for frequency range F, power P		
	o grantExpireTime = UTC time greater than duration of the test		
	• UUT is in AUTHORIZED state and is transmitting within the grant bandwidth F on		
	RF interface		
	UUT sends a Heartbeat Request message.		
	Ensure Heartbeat Request message is sent within Heartbeat Interval specified in		
2	the latest Heartbeat Response, and formatted correctly, including:	×	
	• cbsdld = C		
	• grantId = G		
	• operationState = "AUTHORIZED"		
	SAS Test Harness sends a Heartbeat Response message, including the following		
	parameters:		
3	• cbsdld = C		
3	• grantId = G		
	• transmitExpireTime = T = Current UTC time		
	• responseCode = 500 (TERMINATED_GRANT)		
4	After completion of step 3, SAS Test Harness shall not allow any further grants to		
	the UUT.		
5	Monitor the RF output of the UUT. Verify:	$\boxtimes$	
	• UUT shall stop transmission within (T + 60 seconds) of completion of step 3	Ľ	

FCC ID: A3LRT4423-48A	element MEASUREMENT REPORT (CERTIFICATION)		Approved by: Quality Manager
Test Report S/N:	Test Dates:	EUT Type:	Page 35 of 86
1M2208170090-01.A3L	09/06/2022 - 09/20/2022	LTE/NR Base Station	rage 33 of 66

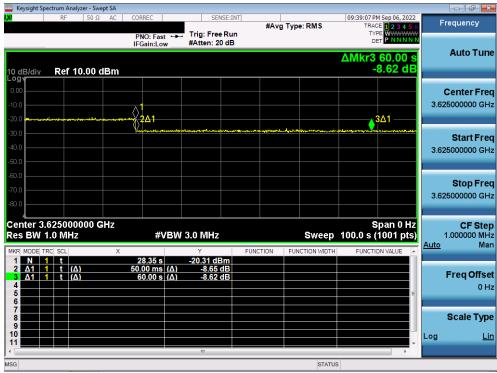
© 2022 Element



#### **Test Plots:**



Plot 25.Conducted Measurement - RF transmission stops within 60s of SAS message indicated by Marker 1
(X) (WINNF.FT.C.HBT.4) – LTE



Plot 26.Conducted Measurement - RF transmission stops within 60s of SAS message indicated by Marker 1 (X) (WINNF.FT.C.HBT.4) – NR

FCC ID: A3LRT4423-48A	element	MEASUREMENT REPORT (CERTIFICATION)	Approved by: Quality Manager
Test Report S/N: 1M2208170090-01.A3L	<b>Test Dates:</b> 09/06/2022 – 09/20/2022	EUT Type: LTE/NR Base Station	Page 36 of 86

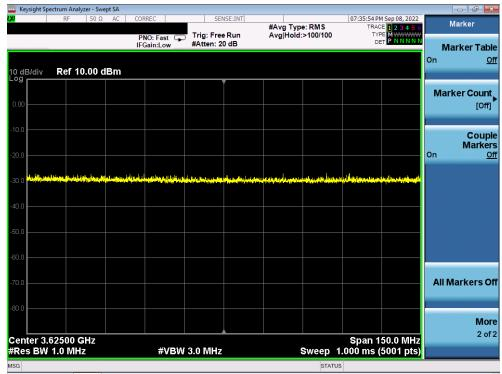


# [WINNF.FT.C.HBT.5] Heartbeat responseCode=501 (SUSPENDED\_GRANT) in First Heartbeat Response

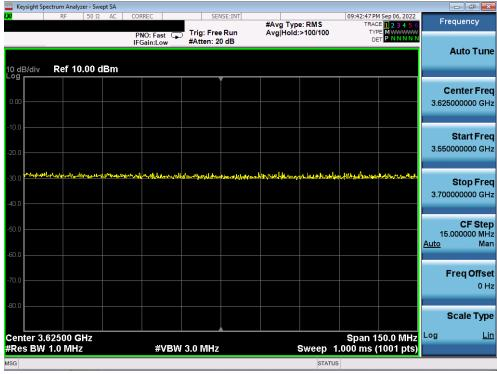
	Test Execution Steps	PASS	FAIL
1	<ul> <li>Ensure the following conditions are met for test entry:</li> <li>UUT has registered successfully with SAS Test Harness</li> <li>UUT has a valid single grant as follows: <ul> <li>valid cbsdld = C</li> <li>valid grantId = G</li> <li>o grant is for frequency range F, power P</li> <li>o grantExpireTime = UTC time greater than duration of the test</li> </ul> </li> </ul>		
	UUT is in AUTHORIZED state and is transmitting within the grant bandwidth F on RF interface		
2	UUT sends a Heartbeat Request message.  Ensure Heartbeat Request message is sent within Heartbeat Interval specified in the latest Heartbeat Response, and formatted correctly, including:  • cbsdld = C  • grantId = G  • operationState = "GRANTED"	×	
3	SAS Test Harness sends a Heartbeat Response message, including the following parameters:  • cbsdld = C  • grantld = G  • transmitExpireTime = T = Current UTC time  • responseCode = 501 (SUSPENDED_GRANT)		
4	After completion of step 3, SAS Test Harness shall not allow any further grants to the UUT.		
5	Monitor the SAS-CBSD interface. Verify either A OR B occurs:  A. UUT sends a Heartbeat Request message. Ensure message is sent within latest specified heartbeatInterval, and is correctly formatted with parameters:  • cbsdId = C  • grantId = G  • operationState = "GRANTED"  B. UUT sends a Relinquishment request message. Ensure message is correctly formatted with parameters:  • cbdsId = C  • grantId = G  Monitor the RF output of the UUT. Verify:  • UUT does not transmit at any time	X	

FCC ID: A3LRT4423-48A	WEASONEMENT REPORT		Approved by: Quality Manager
Test Report S/N:	Test Dates:	EUT Type:	Page 37 of 86
1M2208170090-01.A3L	09/06/2022 - 09/20/2022	LTE/NR Base Station	rage 37 01 00





Plot 27. Conducted Measurement - No RF transmission in entire band (WINNF.FT.C.HBT.5) - LTE



Plot 28. Conducted Measurement - No RF transmission in entire band (WINNF.FT.C.HBT.5) - NR

FCC ID: A3LRT4423-48A	element MEASUREMENT REPORT (CERTIFICATION)		Approved by: Quality Manager
Test Report S/N: 1M2208170090-01.A3L	<b>Test Dates:</b> 09/06/2022 – 09/20/2022	EUT Type: LTE/NR Base Station	Page 38 of 86



### A13 [WINNF.FT.C.HBT.6] Heartbeat responseCode=501 (SUSPENDED\_GRANT) in **Subsequent Heartbeat Response**

	Test Execution Steps	PASS	FAIL
1	<ul> <li>Ensure the following conditions are met for test entry:</li> <li>UUT has registered successfully with SAS Test Harness</li> <li>UUT has a valid single grant as follows:         <ul> <li>valid cbsdld = C</li> <li>valid grantId = G</li> <li>o grant is for frequency range F, power P</li> <li>o grantExpireTime = UTC time greater than duration of the test</li> </ul> </li> <li>UUT is in AUTHORIZED state and is transmitting within the grant bandwidth F on RF interface</li> </ul>		
2	UUT sends a Heartbeat Request message.  Ensure Heartbeat Request message is sent within Heartbeat Interval specified in the latest Heartbeat Response, and formatted correctly, including:  • cbsdld = C  • grantld = G  • operationState = "AUTHORIZED"	×	
3	SAS Test Harness sends a Heartbeat Response message, including the following parameters:  • cbsdld = C  • grantld = G  • transmitExpireTime = T = Current UTC time  • responseCode = 501 (SUSPENDED_GRANT)	-	
4	After completion of step 3, SAS Test Harness shall not allow any further grants to the UUT.		
5	Monitor the SAS-CBSD interface. Verify either A OR B occurs:  A. UUT sends a Heartbeat Request message. Ensure message is sent within latest specified heartbeatInterval, and is correctly formatted with parameters:  • cbsdId = C  • grantId = G  • operationState = "GRANTED"  B. UUT sends a Relinquishment request message. Ensure message is correctly formatted with parameters:  • cbdsId = C  • grantId = G  Monitor the RF output of the UUT. Verify:  • UUT shall stop transmission within (T + 60 seconds) of completion of step 3	$\boxtimes$	

FCC ID: A3LRT4423-48A	GOVERNMENT REPORT		Approved by: Quality Manager
Test Report S/N:	Test Dates:	EUT Type:	Page 39 of 86
1M2208170090-01.A3L	09/06/2022 - 09/20/2022	LTE/NR Base Station	raye 33 01 00

© 2022 Element





Plot 29.Conducted Measurement - RF transmission stops within 60s of SAS message. The SAS message is indicated by Marker 1 (X) (WINNF.FT.C.HBT.6) – LTE



Plot 30.Conducted Measurement - RF transmission stops within 60s of SAS message. The SAS message is indicated by Marker 1 (X) (WINNF.FT.C.HBT.6) – NR

Note: The 'spike' after marker 3 is determined to not be transmission from the UUT.

I ECC ID: A3I BTAA23-A8A		MEASUREMENT REPORT (CERTIFICATION)	Approved by: Quality Manager
Test Report S/N:	Test Dates:	EUT Type:	Page 40 of 86
1M2208170090-01.A3L	09/06/2022 - 09/20/2022	LTE/NR Base Station	



# A14 [WINNF.FT.C.HBT.7] Heartbeat responseCode=502 (UNSYNC\_OP\_PARAM)

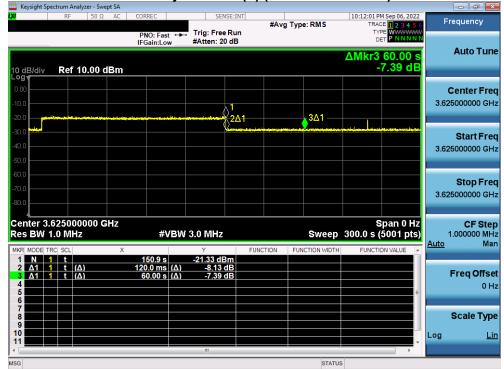
	Test Execution Steps	PASS	FAIL
	Ensure the following conditions are met for test entry:		
	UUT has registered successfully with SAS Test Harness		
	UUT has a valid single grant as follows:		
	o valid cbsdld = C		
1	o valid grantId = G		
	o grant is for frequency range F, power P		
	o grantExpireTime = UTC time greater than duration of the test		
	• UUT is in AUTHORIZED state and is transmitting within the grant bandwidth F on RF		
	interface		
	UUT sends a Heartbeat Request message.		
	Ensure Heartbeat Request message is sent within Heartbeat Interval specified in the		
2	latest Heartbeat Response, and formatted correctly, including:		П
	• cbsdld = C	$\boxtimes$	
	• grantId = G		
	• operationState = "AUTHORIZED"		
	SAS Test Harness sends a Heartbeat Response message, including the following		
	parameters:		
3	• cbsdld = C		
3	• grantId = G		
	• transmitExpireTime = T = Current UTC time		
	• responseCode = 502 (UNSYNC_OP_PARAM)		
4	After completion of step 3, SAS Test Harness shall not allow any further grants to the		
4	UUT.		
	Monitor the SAS-CBSD interface. Verify:		
	UUT sends a Grant Relinquishment Request message. Verify message is correctly		
	formatted with parameters:		
5	o cbdsId = C	$\boxtimes$	
	o grantId = G		
	Monitor the RF output of the UUT. Verify:		
	• UUT shall stop transmission within (T+60) seconds of completion of step 3.		

FCC ID: A3LRT4423-48A	: A3LRT4423-48A		Approved by: Quality Manager
Test Report S/N:	Test Dates:	EUT Type:	Page 41 of 86
1M2208170090-01.A3L	09/06/2022 - 09/20/2022	LTE/NR Base Station	raye 41 01 00





Plot 31.Conducted Measurement - RF transmission stops within 60s of SAS message. The SAS message is indicated by Marker 1 (X) (WINNF.FT.C.HBT.7) – LTE



Plot 32.Conducted Measurement - RF transmission stops within 60s of SAS message. The SAS message is indicated by Marker 1 (X) (WINNF.FT.C.HBT.7) – NR

Note: The 'spike' after marker 3 is determined to not be transmission from the UUT.

FCC ID: A3LRT4423-48A		MEASUREMENT REPORT (CERTIFICATION)	Approved by: Quality Manager
Test Report S/N:	Test Dates:	EUT Type:	Page 42 of 86
1M2208170090-01.A3L	09/06/2022 - 09/20/2022	LTE/NR Base Station	



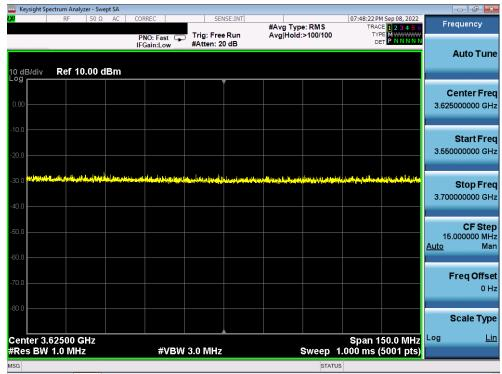
### A15 [WINNF.FT.C.HBT.9] Heartbeat Response Absent (First Heartbeat)

	Test Execution Steps	PASS	FAIL
1	<ul> <li>Ensure the following conditions are met for test entry:</li> <li>UUT has registered successfully with SAS Test Harness</li> <li>UUT has a valid single grant as follows: <ul> <li>valid cbsdld = C</li> <li>valid grantId = G</li> <li>o grant is for frequency range F, power P</li> <li>o grantExpireTime = UTC time greater than duration of the test</li> </ul> </li> <li>UUT is in GRANTED, but not AUTHORIZED state (i.e. has not performed its first Heartbeat Request)</li> </ul>		
2	UUT sends a Heartbeat Request message.  Ensure Heartbeat Request message is sent within latest specified heartbeatInterval, and is formatted correctly, including:  • cbsdld = C  • grantld = G  • operationState = "GRANTED"	X	
3	After completion of Step 2, SAS Test Harness does not respond to any further messages from UUT to simulate loss of network connection		
4	Monitor the RF output of the UUT from start of test to 60 seconds after step 3. Verify:  • At any time during the test, UUT shall not transmit on RF interface	×	

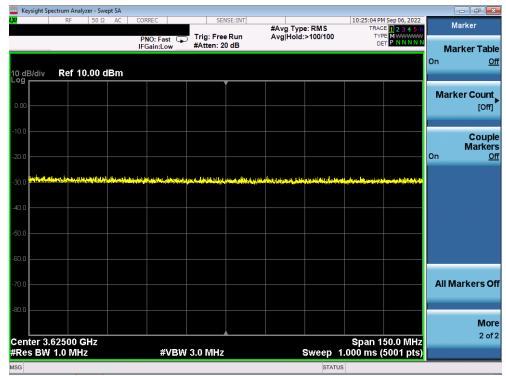
FCC ID: A3LRT4423-48A	element	element MEASUREMENT REPORT (CERTIFICATION)			
Test Report S/N:	Test Dates:	EUT Type:	Page 43 of 86		
1M2208170090-01.A3L	09/06/2022 - 09/20/2022	LTE/NR Base Station	Fage 43 01 00		



contact ct.info@element.com.



Plot 33. Conducted Measurement - No RF transmission in entire band at anytime (WINNF.FT.C.HBT.9) - LTE



Plot 34. Conducted Measurement – No RF transmission in entire band at anytime (WINNF.FT.C.HBT.9) – NR

FCC ID: A3LRT4423-48A	element MEASUREMENT REPORT (CERTIFICATION)		Approved by: Quality Manager
Test Report S/N: 1M2208170090-01.A3L	<b>Test Dates:</b> 09/06/2022 – 09/20/2022	EUT Type: LTE/NR Base Station	Page 44 of 86

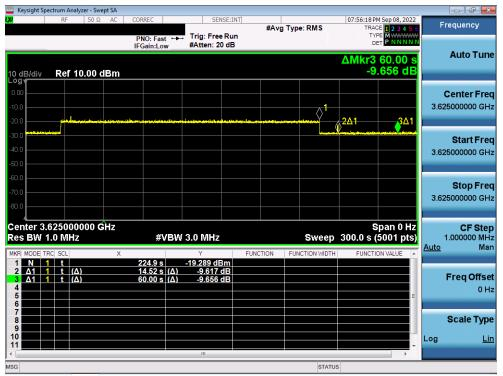


# A16 [WINNF.FT.C.HBT.10] Heartbeat Response Absent (Subsequent Heartbeat)

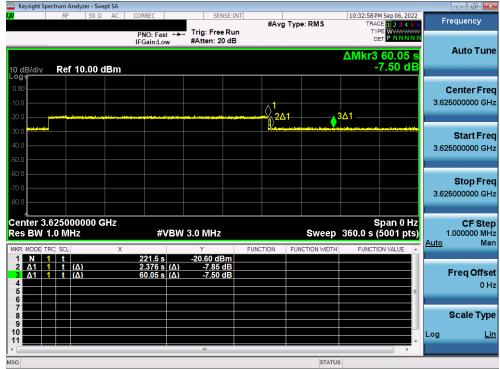
	Test Execution Steps	PASS	FAIL
1	<ul> <li>Ensure the following conditions are met for test entry:</li> <li>UUT has registered successfully with SAS Test Harness</li> <li>UUT has a valid single grant as follows:         <ul> <li>valid cbsdld = C</li> <li>valid grantId = G</li> <li>o grant is for frequency range F, power P</li> <li>o grantExpireTime = UTC time greater than duration of the test</li> </ul> </li> <li>UUT is in AUTHORIZED state and is transmitting within the grant bandwidth F on RF interface</li> </ul>		
2	UUT sends a Heartbeat Request message.  Verify Heartbeat Request message issent within the latest specified heartbeatInterval, and is formatted correctly, including:  • cbsdld = C  • grantld = G  • operationState = "AUTHORIZED"	×	
3	SAS Test Harness sends a Heartbeat Response message, including the following parameters:  • cbsdld = C  • grantld = G  • transmitExpireTime = current UTC time + 200 seconds  • responseCode = 0		
4	After completion of Step 3, SAS Test Harness does not respond to any further messages from UUT		
5	Monitor the RF output of the UUT. Verify:  • UUT shall stop all transmission on RF interface within (transmitExpireTime + 60 seconds), using the transmitExpireTime sent in Step 3.	×	

FCC ID: A3LRT4423-48A	element MEASUREMENT REPORT (CERTIFICATION)		Approved by: Quality Manager
Test Report S/N:	Test Dates:	EUT Type:	Page 45 of 86
1M2208170090-01.A3L	09/06/2022 - 09/20/2022	LTE/NR Base Station	1 490 10 01 00





Plot 35.Conducted Measurement - RF transmission stops within transmitExpireTime + 60s. The last SAS heartbeat message is indicated by Marker 1 (X) (WINNF.FT.C.HBT.10) – LTE



Plot 36.Conducted Measurement - RF transmission stops within transmitExpireTime + 60s. The last SAS heartbeat message is indicated by Marker 1 (X) (WINNF.FT.C.HBT.10) – NR

FCC ID: A3LRT4423-48A	element	MEASUREMENT REPORT (CERTIFICATION)	Approved by: Quality Manager
Test Report S/N: 1M2208170090-01.A3L	<b>Test Dates:</b> 09/06/2022 – 09/20/2022	EUT Type: LTE/NR Base Station	Page 46 of 86



# A17 [WINNF.FT.C.MES.1] Registration Response contains measReportConfig

	Test Execution Steps	PASS	FAIL
1	Ensure the following conditions are met for test entry:  • UUT has successfully completed SAS Discovery and Authentication with SAS Test		
_	Harness		
	UUT sends a Registration Request message.		
	Validate the Registration Request message is formatted correctly, including:		
2	userId is present and correct	$\boxtimes$	
	fccld is present and correct		
	cbsdSerialNumber is present and correct		
	<ul><li>measCapability = "RECEIVED_POWER_WITHOUT_GRANT"</li></ul>		
	SAS Test Harness sends a Registration Response message, with the following		
	parameters:		
3	• cbsdld = C = valid cbsdld for this UUT		
	<ul><li>measReportConfig= "RECEIVED_POWER_WITHOUT_GRANT"</li></ul>		
	• responseCode = 0		
	UUT sends a message:		
4	• If message is type Spectrum Inquiry Request, go to step 5, or		
	If message is type Grant Request, go to step 7		
	UUT sends message type Spectrum Inquiry Request. Verify message contains all		
5	required parameters properly formatted, and specifically:	$\boxtimes$	
	• cbsdld = C		
	measReport is present, and is a properly formatted rcvdPowerMeasReport.		
	SAS Test Harness sends a Spectrum Inquiry Response, with the following		
_	parameters:		
6	• cbsdld = C		
	availableChannel is an array of availableChannel objects		
	• responseCode = 0		
	UUT sends message type Grant Request message. Verify message contains all		
7	required parameters properly formatted, and specifically:	$\boxtimes$	
	• cbsdld = C	_	_
	• measReport is present, and is a properly formatted rcvdPowerMeasReport.		

FCC ID: A3LRT4423-48A	element	element MEASUREMENT REPORT (CERTIFICATION)	
Test Report S/N:	Test Dates:	EUT Type:	Page 47 of 86
1M2208170090-01.A3L	09/06/2022 - 09/20/2022	LTE/NR Base Station	Fage 47 01 00



```
"measReport": {
        "rcvdPowerMeasReports": [
                        "measBandwidth": 10000000,
"measFrequency": 3550000000,
"measRcvdPower": -100
                        "measBandwidth": 10000000,
"measFrequency": 3560000000,
"measRcvdPower": -100
                        "measBandwidth": 10000000,
"measFrequency": 3570000000,
"measRcvdPower": -100
                        "measBandwidth": 10000000,
                        "measFrequency": 3580000000,
"measRcvdPower": -100
                        "measBandwidth": 10000000,
"measFrequency": 3590000000,
"measRcvdPower": -100
                        "measBandwidth": 10000000,
"measFrequency": 3600000000,
"measRcvdPower": -100
                        "measBandwidth": 10000000,
"measFrequency": 3610000000,
"measRcvdPower": -100
                        "measBandwidth": 10000000,
"measFrequency": 3620000000,
"measRcvdPower": -100
                        "measBandwidth": 10000000,
                        "measFrequency": 3630000000,
"measRcvdPower": -100
                        "measBandwidth": 10000000,
                        "measFrequency": 364000000,
"measRcvdPower": -100
                        "measBandwidth": 10000000,
"measFrequency": 3650000000,
"measRcvdPower": -100
                        "measBandwidth": 10000000,
"measFrequency": 3660000000,
"measRcvdPower": -100
                        "measBandwidth": 10000000,
                        "measFrequency": 3670000000,
"measRcvdPower": -100
                        "measBandwidth": 10000000,
                        "measFrequency": 3680000000,
"measRcvdPower": -100
                        "measBandwidth": 10000000,
"measFrequency": 3690000000,
"measRcvdPower": -100
```

Plot 37. Meaurement Report in Registration Response (WINNF.FT.C.MES.1) - LTE

FCC ID: A3LRT4423-48A	4423-48A element MEASUREMENT REPORT (CERTIFICATION)		WEASONEWENT REPORT		Approved by: Quality Manager
Test Report S/N: 1M2208170090-01.A3L	<b>Test Dates:</b> 09/06/2022 – 09/20/2022	EUT Type: LTE/NR Base Station	Page 48 of 86		



```
"measReport": {
       "rcvdPowerMeasReports": [
             {
                     "measBandwidth": 10000000,
                    "measFrequency": 3550000000,
"measRcvdPower": -100
                     "measBandwidth": 10000000,
                    "measFrequency": 356000000,
"measRcvdPower": -100
                     "measBandwidth": 10000000,
                    "measFrequency": 35700000000,
"measRcvdPower": -100
                    "measBandwidth": 10000000,
"measFrequency": 3580000000,
"measRcvdPower": -100
                    "measBandwidth": 10000000,
"measFrequency": 3590000000,
"measRcvdPower": -100
                    "measBandwidth": 10000000,
"measFrequency": 3600000000,
"measRcvdPower": -100
                     "measBandwidth": 10000000,
                     "measFrequency": 3610000000,
"measRcvdPower": -100
                     "measBandwidth": 10000000,
                    "measFrequency": 3620000000,
"measRcvdPower": -100
                    "measBandwidth": 10000000,
                     "measFrequency": 3630000000,
"measRcvdPower": -100
                    "measBandwidth": 10000000,
"measFrequency": 3640000000,
"measRcvdPower": -100
                     "measBandwidth": 10000000,
                    "measFrequency": 3650000000,
"measRcvdPower": -100
                     "measBandwidth": 10000000,
                    "measFrequency": 366000000,
"measRcvdPower": -100
                     "measBandwidth": 10000000,
                    "measFrequency": 3670000000,
"measRcvdPower": -100
                    "measBandwidth": 10000000,
"measFrequency": 3680000000,
"measRcvdPower": -100
                    "measBandwidth": 10000000,
"measFrequency": 3690000000,
"measRcvdPower": -100
```

Plot 38. Meaurement Report in Registration Response (WINNF.FT.C.MES.1) - NR

FCC ID: A3LRT4423-48A	element	MEASUREMENT REPORT (CERTIFICATION)	Approved by: Quality Manager
Test Report S/N:	Test Dates:	EUT Type:	Page 49 of 86
1M2208170090-01.A3L	09/06/2022 - 09/20/2022	LTE/NR Base Station	1 age 43 01 00



# A18 [WINNF.FT.C.RLQ.1] Successful Relinquishment

	Test Execution Steps	PASS	FAIL
1	<ul> <li>Ensure the following conditions are met for test entry:</li> <li>UUT has successfully completed SAS Discovery and Authentication with SAS Test Harness</li> <li>UUT has successfully registered with SAS Test Harness, with cbsdld=C</li> <li>UUT has received a valid grant with grantId = G</li> <li>UUT is in Grant State AUTHORIZED and is actively transmitting within the bounds of its grant.</li> <li>Invoke trigger to relinquish UUT Grant from the SAS Test Harness</li> </ul>		
2	UUT sends a Relinquishment Request message. Verify message contains all required parameters properly formatted, and specifically:  • cbsdld = C  • grantld = G	×	
3	SAS Test Harness shall approve the request with a Relinquishment Response message with parameters:  • cbsdld = C  • grantld = G  • responseCode = 0		
4	After completion of step 3, SAS Test Harness will not provide any additional positive response (responseCode=0) to further request messages from the UUT.		
5	Monitor the RF output of the UUT from start of test until 60 seconds after Step 3 is complete. This is the end of the test. Verify:  • UUT shall stop RF transmission at any time between triggering the relinquishment and UUT sending the relinquishment request	×	

FCC ID: A3LRT4423-48A	eta423-48A		Approved by: Quality Manager
Test Report S/N: 1M2208170090-01.A3L	<b>Test Dates:</b> 09/06/2022 – 09/20/2022	EUT Type: LTE/NR Base Station	Page 50 of 86





Plot 39. Conducted Measurement - RF transmission stops (WINNF.FT.C.RLQ.1) - LTE



Plot 40.Conducted Measurement - RF transmission stops (WINNF.FT.C.RLQ.1) - NR

FCC ID: A3LRT4423-48A	element	element MEASUREMENT REPORT (CERTIFICATION)	
Test Report S/N:	Test Dates:	EUT Type:	Page 51 of 86
1M2208170090-01.A3L	09/06/2022 - 09/20/2022	LTE/NR Base Station	rage 31 01 00



## A19 [WINNF.FT.C.DRG.1] Successful Deregistration

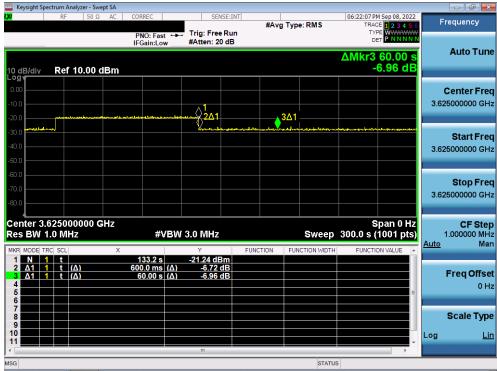
	Test Execution Steps	PASS	FAIL
1	<ul> <li>Ensure the following conditions are met for test entry:</li> <li>UUT has successfully completed SAS Discovery and Authentication with SAS Test Harness</li> <li>UUT has successfully registered with SAS Test Harness, with cbsdld=C</li> <li>UUT has received a valid grant with grantId = G</li> <li>UUT is in Grant State AUTHORIZED and is actively transmitting within the bounds of its grant.</li> <li>Invoke trigger to deregister UUT from the SAS Test Harness</li> </ul>		
2	UUT sends a Relinquishment request and receives Relinquishment response with responseCode=0		
3	UUT sends Deregistration Request to SAS Test Harness with cbsdld = C.	$\boxtimes$	
4	SAS Test Harness shall approve the request with a Deregistration Response message with parameters:  • cbsdld = C  • responseCode = 0		
5	After completion of step 3, SAS Test Harness will not provide any additional positive response (responseCode=0) to further request messages from the UUT		
6	Monitor the RF output of the UUT from start of test until 60 seconds after Step 4 is complete. This is the end of the test. Verify:  • UUT stopped RF transmission at any time between triggering the deregistration and either A OR B occurs:  A. UUT sending a Registration Request message, as this is not mandatory  B. UUT sending a Deregistration Request message	×	

FCC ID: A3LRT4423-48A	A3LRT4423-48A		Approved by: Quality Manager
Test Report S/N: 1M2208170090-01.A3L	<b>Test Dates:</b> 09/06/2022 – 09/20/2022	EUT Type: LTE/NR Base Station	Page 52 of 86





Plot 41.Conducted Measurement - RF transmission stops within 60s. The SAS message is indicated by Marker 1 (X) (WINNF.FT.C.DRG.1) – LTE



Plot 42.Conducted Measurement - RF transmission stops within 60s. The SAS message is indicated by Marker 1 (X) (WINNF.FT.C.DRG.1) – NR

FCC ID: A3LRT4423-48A	element	MEASUREMENT REPORT (CERTIFICATION)	Approved by: Quality Manager
Test Report S/N: 1M2208170090-01.A3L	<b>Test Dates:</b> 09/06/2022 – 09/20/2022	EUT Type: LTE/NR Base Station	Page 53 of 86

© 2022 Element

V1.0
Unless otherwise specified, no part of this report may be reproduced or utilized in any part, form or by any means, electronic or mechanical, including photocopying and microfilm,



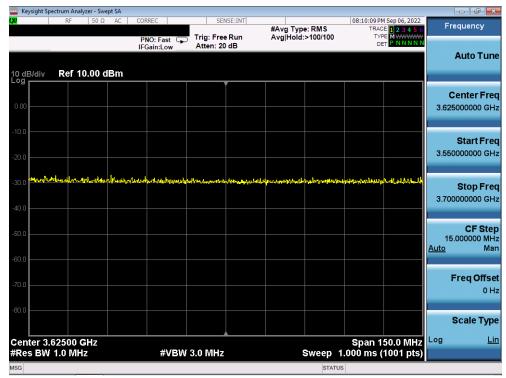
# A20 [WINNF.FT.C.SCS.1] Successful TLS connection between UUT and SAS Test Harness

	Test Execution Steps	PASS	FAIL
1	<ul> <li>UUT shall start CBSD-SAS communication with the security procedure</li> <li>The UUT shall establish a TLS handshake with the SAS Test Harness using configured certificate.</li> <li>Configure the SAS Test Harness to accept the security procedure and establish the connection</li> </ul>	X	
2	<ul> <li>Make sure that Mutual authentication happens between UUT and the SAS Test Harness.</li> <li>Make sure that UUT uses TLS v1.2</li> <li>Make sure that cipher suites from one of the following is selected,</li> <li>TLS_RSA_WITH_AES_128_GCM_SHA256</li> <li>TLS_RSA_WITH_AES_256_GCM_SHA384</li> <li>TLS_ECDHE_ECDSA_WITH_AES_128_GCM_SHA256</li> <li>TLS_ECDHE_ECDSA_WITH_AES_256_GCM_SHA384</li> <li>TLS_ECDHE_RSA_WITH_AES_128_GCM_SHA256</li> </ul>		
3	A successful registration is accomplished using one of the test cases described in section 6.1.4.1, depending on CBSD capability.  • UUT sends a registration request to the SAS Test Harness and the SAS Test Harness sends a Registration Response with responseCode = 0 and cbsdld.	×	
4	Monitor the RF output of the UUT from start of test until 60 seconds after Step 3 is complete. This is the end of the test. Verify:  • UUT shall not transmit RF	×	

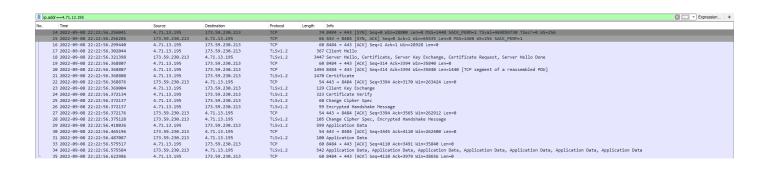
FCC ID: A3LRT4423-48A	element	element MEASUREMENT REPORT (CERTIFICATION)	
Test Report S/N: 1M2208170090-01.A3L	<b>Test Dates:</b> 09/06/2022 – 09/20/2022	EUT Type: LTE/NR Base Station	Page 54 of 86

22 Element V1.0





Plot 43.Conducted Measurement - No RF transmission in entire band at anytime (WINNF.FT.C.SCS.1) - LTE



Plot 44. WireShark Screenshot - Successful Handshake (WINNF.FT.C.SCS.1) - LTE

FCC ID: A3LRT4423-48A	element	element MEASUREMENT REPORT (CERTIFICATION)		
Test Report S/N:	Test Dates:	EUT Type:	Page 55 of 86	
1M2208170090-01.A3L	09/06/2022 - 09/20/2022	LTE/NR Base Station	1 ago 60 01 00	

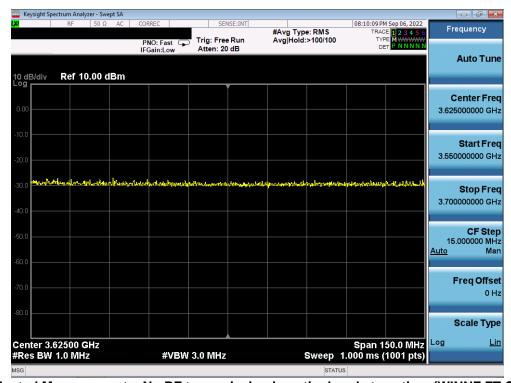


```
"registrationRequest": [
            "airInterface": {
                "radioTechnology": "E_UTRA"
            "callSign": "-",
            "cbsdCategory": "B",
            "cbsdSerialNumber": "S618627594",
            "fccId": "A3LRT4423-48A",
            "measCapability": [
                "RECEIVED_POWER_WITHOUT_GRANT"
            "userId": "Samsung_Networks"
        }
    ]
2022-09-08T22:22:56.490Z - INFO - engine sent successfully, the response to CBRS : {
    "registrationResponse": [
            "cbsdId": "A3LRT4423-48AMock-SASS618627594",
            "response": {
                "responseCode": 0
        }
    ]
}
```

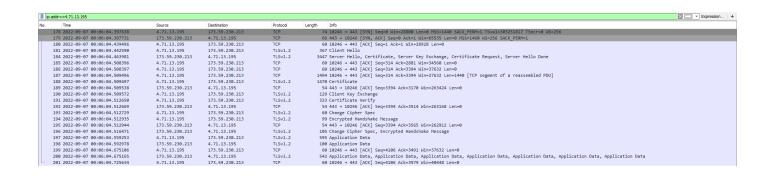
Plot 45.SAS Log - Successful Handshake (WINNF.FT.C.SCS.1) - LTE

FCC ID: A3LRT4423-48A	element	element Measurement Report (CERTIFICATION)		
Test Report S/N:	Test Dates:	EUT Type:	Page 56 of 86	
1M2208170090-01.A3L	09/06/2022 - 09/20/2022	LTE/NR Base Station	rage 30 01 00	





Plot 46.Conducted Measurement – No RF transmission in entire band at anytime (WINNF.FT.C.SCS.1) – NR



Plot 47. WireShark Screenshot – Successful Handshake (WINNF.FT.C.SCS.1) – NR

FCC ID: A3LRT4423-48A	element	Approved by: Quality Manager	
Test Report S/N:	Test Dates:	EUT Type:	Page 57 of 86
1M2208170090-01.A3L	09/06/2022 - 09/20/2022	LTE/NR Base Station	Fage 37 Ol 80



```
"registrationRequest": [
        {
            "airInterface": {
                "radioTechnology": "NR"
            "callSign": "-",
            "cbsdCategory": "B",
            "cbsdSerialNumber": "S618627594",
            "fccId": "A3LRT4423-48A",
            "measCapability": [
                "RECEIVED POWER WITHOUT GRANT"
            "userId": "Samsung_Networks"
        }
    ]
2022-09-07T00:06:04.585Z - INFO - engine sent successfully, the response to CBRS : {
    "registrationResponse": [
            "cbsdId": "A3LRT4423-48AMock-SASS618627594",
            "response": {
                "responseCode": 0
        }
    ]
}
```

Plot 48.SAS Log – Successful Handshake (WINNF.FT.C.SCS.1) – NR

FCC ID: A3LRT4423-48A	element	element Measurement Report (CERTIFICATION)		
Test Report S/N:	Test Dates:	EUT Type:	Page 58 of 86	
1M2208170090-01.A3L	09/06/2022 - 09/20/2022	LTE/NR Base Station	rage 30 01 00	

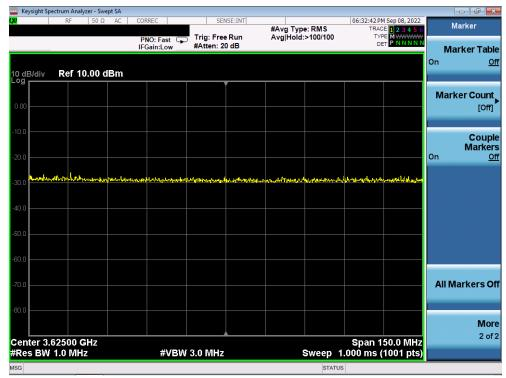


# A21 [WINNF.FT.C.SCS.2] TLS failure due to revoked certificate

	Test Execution Steps	PASS	FAIL
1	UUT shall start CBSD-SAS communication with the security procedure	$\boxtimes$	
2	<ul> <li>Make sure that UUT uses TLS v1.2 for security establishment.</li> <li>Make sure UUT selects the correct cipher suite.</li> <li>UUT shall use CRL or OCSP to verify the validity of the server certificate.</li> <li>Make sure that Mutual authentication does not happen between UUT and the SAS Test Harness</li> </ul>	X	
3	UUT may retry for the security procedure which shall fail	$\boxtimes$	
4	SAS Test-Harness shall not receive any Registration request or any application data.		
5	Monitor the RF output of the UUT from start of test until 60 seconds after Step 3 is complete. This is the end of the test. Verify:  • UUT shall not transmit RF	X	

FCC ID: A3LRT4423-48A	element	element MEASUREMENT REPORT (CERTIFICATION)	
Test Report S/N: 1M2208170090-01.A3L	<b>Test Dates:</b> 09/06/2022 – 09/20/2022	EUT Type: LTE/NR Base Station	Page 59 of 86





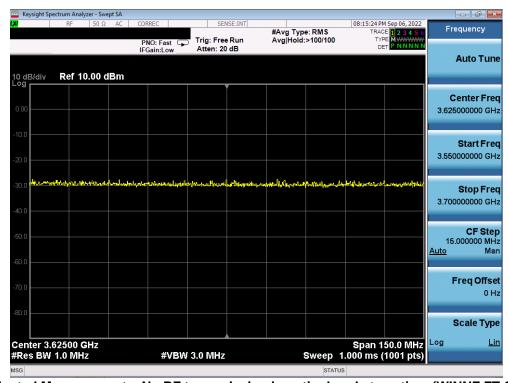
Plot 49.Conducted Measurement - No RF transmission in entire band at anytime (WINNF.FT.C.SCS.2) - LTE

N k	p. addr==4.71.13.195							
Vo.	Time	Source	Destination	Protocol	Length	Info		
	265 2022-09-08 22:28:57.340254	4.71.13.195	173.59.230.213	TCP		74 8536 + 443 [SYN] Seq=0 Win=28800 Len=0 MSS=1440 SACK_PERM=1 TSval=470220803 TSecr=0 WS=256		
	266 2022-09-08 22:28:57.340438	173.59.230.213	4.71.13.195	TCP		66 443 → 8536 [SYN, ACK] Seq=0 Ack=1 Win=65535 Len=0 MSS=1460 WS=256 SACK_PERM=1		
	267 2022-09-08 22:28:57.380905	4.71.13.195	173.59.230.213	TCP		60 8536 + 443 [ACK] Seq=1 Ack=1 Win=28928 Len=0		
	268 2022-09-08 22:28:57.383239	4.71.13.195	173.59.230.213	TLSv1.2	3	067 Client Hello		
	269 2022-09-08 22:28:57.400761	173.59.230.213	4.71.13.195	TLSv1.2	35	675 Server Hello, Certificate, Server Key Exchange, Certificate Request, Server Hello Done		
	270 2022-09-08 22:28:57.449612	4.71.13.195	173.59.230.213	TCP		60 8536 → 443 [ACK] Seq=314 Ack=3522 Win=36096 Len=0		
	271 2022-09-08 22:28:57.451008	4.71.13.195	173.59.230.213	TLSv1.2		61 Alert (Level: Fatal, Description: Certificate Unknown)		
L	272 2022-09-08 22:28:57.451009	4.71.13.195	173.59.230.213	TCP		60 8536 → 443 [RST, ACK] Seq-321 Ack-3522 Win-36096 Len-0		

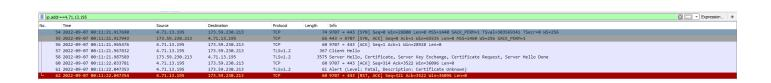
# Plot 50. WireShark Screenshot 1 - Failed Handshake - 61 Fatal Alert - Revoked Certificate (WINNF.FT.C.SCS.2) - LTE

FCC ID: A3LRT4423-48A	element	Approved by: Quality Manager	
Test Report S/N:	Test Dates:	EUT Type:	Page 60 of 86
1M2208170090-01.A3L	09/06/2022 - 09/20/2022	LTE/NR Base Station	age oo ol oo





Plot 51.Conducted Measurement – No RF transmission in entire band at anytime (WINNF.FT.C.SCS.2) – NR



Plot 52.WireShark Screenshot 1 - Failed Handshake- 61 Fatal Alert - Revoked Certificate (WINNF.FT.C.SCS.2) - NR

FCC ID: A3LRT4423-48A	element	Approved by: Quality Manager	
Test Report S/N:	Test Dates:	EUT Type:	Page 61 of 86
1M2208170090-01.A3L	09/06/2022 - 09/20/2022	LTE/NR Base Station	



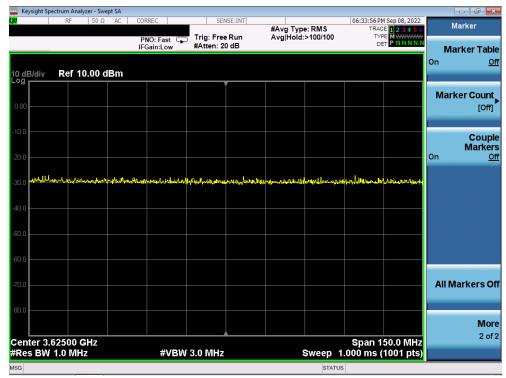
# A22 [WINNF.FT.C.SCS.3] TLS failure due to expired server certificate

	Test Execution Steps	PASS	FAIL
1	UUT shall start CBSD-SAS communication with the security procedure	$\boxtimes$	
2	<ul> <li>Make sure that UUT uses TLS v1.2 for security establishment.</li> <li>Make sure UUT selects the correct cipher suite.</li> <li>UUT shall use CRL or OCSP to verify the validity of the server certificate.</li> <li>Make sure that Mutual authentication does not happen between UUT and the SAS Test Harness.</li> </ul>	X	
3	UUT may retry for the security procedure which shall fail	$\boxtimes$	
4	SAS Test-Harness shall not receive any Registration request or any application data.	-	
5	Monitor the RF output of the UUT from start of test until 60 seconds after Step 3 is complete. This is the end of the test. Verify:  • UUT shall not transmit RF	X	

FCC ID: A3LRT4423-48A	element MEASUREMENT REPORT (CERTIFICATION)		Approved by: Quality Manager
Test Report S/N: 1M2208170090-01.A3L	<b>Test Dates:</b> 09/06/2022 – 09/20/2022	EUT Type: LTE/NR Base Station	Page 62 of 86

© 2022 Element





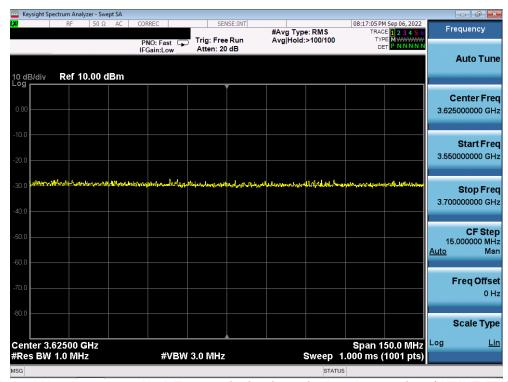
Plot 53.Conducted Measurement - No RF transmission in entire band at anytime (WINNF.FT.C.SCS.3) - LTE

ip.a	p.add==4.71.13.195						
No.	Time	Source	Destination	Protocol	Length	Info	
_	2 2022-09-08 22:30:24.754237	4.71.13.195	173.59.230.213	TCP		74 8527 → 443 [SYN] Seq=0 Win=28800 Len=0 MSS=1440 SACK_PERM=1 TSval=470308217 TSecr=0 WS=256	
	3 2022-09-08 22:30:24.754449	173.59.230.213	4.71.13.195	TCP		66 443 → 8527 [SYN, ACK] Seq=0 Ack=1 Win=65535 Len=0 MSS=1460 WS=256 SACK_PERM=1	
	4 2022-09-08 22:30:24.805367	4.71.13.195	173.59.230.213	TCP		60 8527 + 443 [ACK] Seq=1 Ack=1 Win=28928 Len=0	
	5 2022-09-08 22:30:24.807876	4.71.13.195	173.59.230.213	TLSv1.2		367 Client Hello	
	6 2022-09-08 22:30:24.828953	173.59.230.213	4.71.13.195	TLSv1.2	3	465 Server Hello, Certificate, Server Key Exchange, Certificate Request, Server Hello Done	
	7 2022-09-08 22:30:24.875051	4.71.13.195	173.59.230.213	TCP		60 8527 → 443 [ACK] Seq=314 Ack=2881 Win=34560 Len=0	
	8 2022-09-08 22:30:24.875052	4.71.13.195	173.59.230.213	TCP		60 8527 + 443 [ACK] Seq=314 Ack=3412 Win=37632 Len=0	
	9 2022-09-08 22:30:24.875388	4.71.13.195	173.59.230.213	TLSv1.2		61 Alert (Level: Fatal, Description: Certificate Unknown)	
L	10 2022-09-08 22:30:24.875388	4.71.13.195	173.59.230.213	TCP		60 8527 + 443 [RST, ACK] Seq=321 Ack=3412 Win=37632 Len=0	

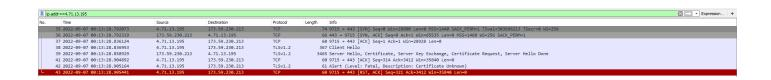
Plot 54. WireShark Screenshot - Failed Handshake - 61 Fatal Alert - Expired Certificate (WINNF.FT.C.SCS.3) - LTE

FCC ID: A3LRT4423-48A	element	MEASUREMENT REPORT (CERTIFICATION)	Approved by: Quality Manager	
Test Report S/N: 1M2208170090-01.A3L	<b>Test Dates:</b> 09/06/2022 – 09/20/2022	EUT Type: LTE/NR Base Station	Page 63 of 86	





Plot 55. Conducted Measurement – No RF transmission in entire band at anytime (WINNF.FT.C.SCS.3) – NR



# Plot 56. WireShark Screenshot - Failed Handshake - 61 Fatal Alert - Expired Certificate (WINNF.FT.C.SCS.3) - NR

FCC ID: A3LRT4423-48A	element	element MEASUREMENT REPORT (CERTIFICATION)		
Test Report S/N:	Test Dates:	EUT Type:	Page 64 of 86	
1M2208170090-01.A3L	09/06/2022 - 09/20/2022	LTE/NR Base Station	. aga a rai aa	



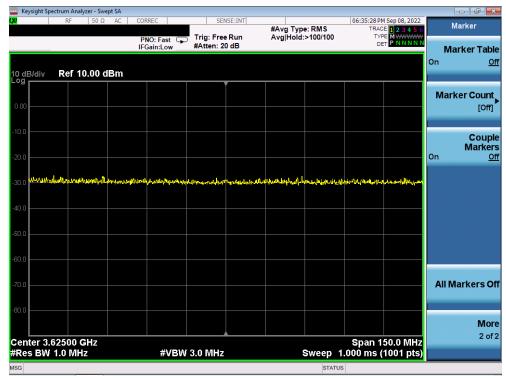
# [WINNF.FT.C.SCS.4] TLS failure when SAS Test Harness certificate is issued by unknown CA

	Test Execution Steps	PASS	FAIL
1	UUT shall start CBSD-SAS communication with the security procedure	$\boxtimes$	
2	<ul> <li>Make sure that UUT uses TLS v1.2 for security establishment.</li> <li>Make sure UUT selects the correct cipher suite.</li> <li>UUT shall use CRL or OCSP to verify the validity of the server certificate.</li> <li>Make sure that Mutual authentication does not happen between UUT and the SAS Test Harness.</li> </ul>	×	
3	UUT may retry for the security procedure which shall fail	$\boxtimes$	
4	SAS Test-Harness shall not receive any Registration request or any application data.		
5	Monitor the RF output of the UUT from start of test until 60 seconds after Step 3 is complete. This is the end of the test. Verify:  • UUT shall not transmit RF	×	

FCC ID: A3LRT4423-48A	element	element MEASUREMENT REPORT (CERTIFICATION)		
Test Report S/N:	Test Dates:	EUT Type:	Page 65 of 86	
1M2208170090-01.A3L	09/06/2022 - 09/20/2022	LTE/NR Base Station	Fage 03 01 80	



contact ct.info@element.com.



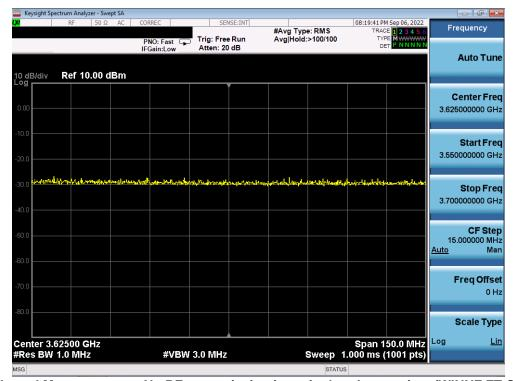
Plot 57.Conducted Measurement - No RF transmission in entire band at anytime (WINNF.FT.C.SCS.4) - LTE

ip	p.add==47.13.195						
No.	Time	Source	Destination	Protocol	Length	Info	
	35 2022-09-07 00:15:16.043371	4.71.13.195	173.59.230.213	TCP		74 10344 → 443 [SYN] Seq=0 Win=28800 Len=0 MSS=1440 SACK_PERM=1 TSval=303803456 TSecr=0 WS=256	
	36 2022-09-07 00:15:16.043607	173.59.230.213	4.71.13.195	TCP		66 443 → 10344 [SYN, ACK] Seq-0 Ack-1 Win-65535 Len-0 MSS-1460 WS-256 SACK_PERN-1	
	37 2022-09-07 00:15:16.086441	4.71.13.195	173.59.230.213	TCP		60 10344 → 443 [ACK] Seq=1 Ack=1 Win=28928 Len=0	
	38 2022-09-07 00:15:16.088859	4.71.13.195	173.59.230.213	TLSv1.2		367 Client Hello	
	39 2022-09-07 00:15:16.107267	173.59.230.213	4.71.13.195	TLSv1.2	3	3467 Server Hello, Certificate, Server Key Exchange, Certificate Request, Server Hello Done	
	40 2022-09-07 00:15:16.154679	4.71.13.195	173.59.230.213	TCP		60 10344 → 443 [ACK] Seq=314 Ack=3414 Win=35840 Len=0	
	41 2022-09-07 00:15:16.155773	4.71.13.195	173.59.230.213	TLSv1.2		61 Alert (Level: Fatal, Description: Certificate Unknown)	
L	42 2022-09-07 00:15:16.155774	4.71.13.195	173.59.230.213	TCP		60 10344 → 443 [RST, ACK] Seq-321 Ack-3414 Win-35840 Len-0	

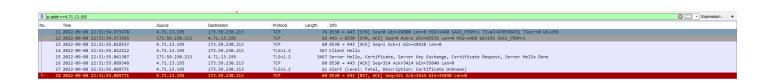
#### Plot 58. WireShark Screenshot - Failed Handshake - 61 Fatal Alert - Unknown CA (WINNF.FT.C.SCS.4) - LTE

FCC ID: A3LRT4423-48A	element	MEASUREMENT REPORT (CERTIFICATION)	Approved by: Quality Manager	
Test Report S/N:	Test Dates:	EUT Type:	Page 66 of 86	
1M2208170090-01.A3L	09/06/2022 – 09/20/2022	LTE/NR Base Station		





Plot 59.Conducted Measurement – No RF transmission in entire band at anytime (WINNF.FT.C.SCS.4) – NR



#### Plot 60. WireShark Screenshot - Failed Handshake- 61 Fatal Alert - Unknown CA (WINNF.FT.C.SCS.4) - NR

FCC ID: A3LRT4423-48A		MEASUREMENT REPORT (CERTIFICATION)	Approved by: Quality Manager	
Test Report S/N:	Test Dates:	EUT Type:	Page 67 of 86	
1M2208170090-01.A3L	09/06/2022 - 09/20/2022	LTE/NR Base Station		

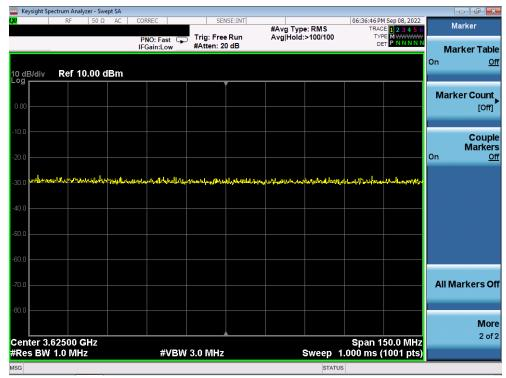


### A23 [WINNF.FT.C.SCS.5] TLS failure when certificate at the SAS Test Harness is corrupted

	Test Execution Steps	PASS	FAIL
1	UUT shall start CBSD-SAS communication with the security procedure	$\boxtimes$	
2	<ul> <li>Make sure that UUT uses TLS v1.2 for security establishment.</li> <li>Make sure UUT selects the correct cipher suite.</li> <li>UUT shall use CRL or OCSP to verify the validity of the server certificate.</li> <li>Make sure that Mutual authentication does not happen between UUT and the SAS Test Harness.</li> </ul>	×	
3	UUT may retry for the security procedure which shall fail	$\boxtimes$	
4	SAS Test-Harness shall not receive any Registration request or any application data.		
5	Monitor the RF output of the UUT from start of test until 60 seconds after Step 3 is complete. This is the end of the test. Verify:  • UUT shall not transmit RF	×	

FCC ID: A3LRT4423-48A	element	MEASUREMENT REPORT (CERTIFICATION)	Approved by: Quality Manager	
Test Report S/N:	Test Dates:	EUT Type:	Page 68 of 86	
1M2208170090-01.A3L	09/06/2022 - 09/20/2022	LTE/NR Base Station		





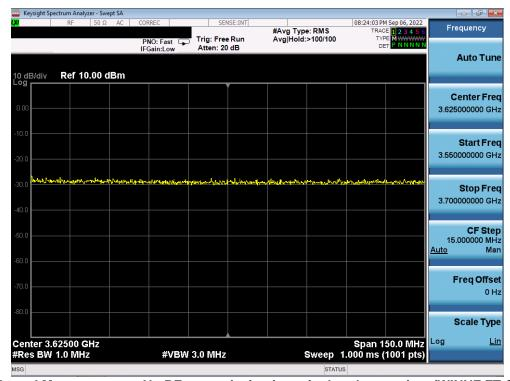
Plot 61. Conducted Measurement - No RF transmission in entire band at anytime (WINNF.FT.C.SCS.5) - LTE

ip.i	p.adr==4.71.13.195 ☑ □											
No.	Time	Source	Destination	Protocol	Length	Info						
	2 2022-09-08 22:33:12.163293	4.71.13.195	173.59.230.213	TCP		74 6022 → 443 [SYN] Seq=0 Win=28800 Len=0 MSS=1440 SACK_PERM=1 TSval=470475631 TSecr=0 WS=256						
	3 2022-09-08 22:33:12.163492	173.59.230.213	4.71.13.195	TCP		66 443 → 6022 [SYN, ACK] Seq=0 Ack=1 Win=65535 Len=0 MSS=1460 WS=256 SACK_PERM=1						
	4 2022-09-08 22:33:12.225048	4.71.13.195	173.59.230.213	TCP		60 6022 → 443 [ACK] Seq=1 Ack=1 Win=28928 Len=0						
	5 2022-09-08 22:33:12.225568	4.71.13.195	173.59.230.213	TLSv1.2		367 Client Hello						
	6 2022-09-08 22:33:12.247796	173.59.230.213	4.71.13.195	TLSv1.2	3	447 Server Hello, Certificate, Server Key Exchange, Certificate Request, Server Hello Done						
	7 2022-09-08 22:33:12.290662	4.71.13.195	173.59.230.213	TCP		60 6022 + 443 [ACK] Seq=314 Ack=1441 Win=31744 Len=0						
	8 2022-09-08 22:33:12.290662	4.71.13.195	173.59.230.213	TCP		60 6022 → 443 [ACK] Seq=314 Ack=3394 Win=35840 Len=0						
	9 2022-09-08 22:33:12.292353	4.71.13.195	173.59.230.213	TLSv1.2		61 Alert (Level: Fatal, Description: Certificate Unknown)						
L	10 2022-09-08 22:33:12.292354	4.71.13.195	173.59.230.213	TCP		60 6022 + 443 [RST, ACK] Seq=321 Ack=3394 Win=35840 Len=0						

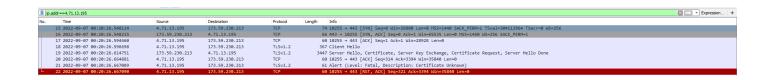
# Plot 62.WireShark Screenshot - Failed Handshake - 61 Fatal Alert - Corrupted Certificate (WINNF.FT.C.SCS.5) - LTE

FCC ID: A3LRT4423-48A	element	MEASUREMENT REPORT (CERTIFICATION)	Approved by: Quality Manager
Test Report S/N: 1M2208170090-01.A3L	<b>Test Dates:</b> 09/06/2022 – 09/20/2022	EUT Type: LTE/NR Base Station	Page 69 of 86





Plot 63. Conducted Measurement – No RF transmission in entire band at anytime (WINNF.FT.C.SCS.5) – NR



#### Plot 64. WireShark Screenshot - Failed Handshake - 61 Fatal Alert - Corrupted Certificate (WINNF.FT.C.SCS.5) - NR

FCC ID: A3LRT4423-48A	element	MEASUREMENT REPORT (CERTIFICATION)	Approved by: Quality Manager	
Test Report S/N:	Test Dates:	EUT Type:	Page 70 of 86	
1M2208170090-01.A3L	09/06/2022 - 09/20/2022	LTE/NR Base Station		



# A24 [WINNF.PT.C.HBT.1] UUT RF Transmit Power Measurement

	Test Execution Steps	PASS	FAIL
1	<ul> <li>Ensure the following conditions are met for test entry:</li> <li>UUT has successfully completed SAS Discovery and Authentication with the SAS Test Harness</li> <li>UUT has registered with the SAS, with CBSD ID = C</li> <li>UUT has a single valid grant G with parameters {lowFrequency = FL, highFrequency = FH, maxEirp = Pi}, with grant in AUTHORIZED state, and grantExpireTime set to a value far past the duration of this test case</li> <li>Note: in order for the UUT to request a grant with the parameters {lowFrequency, highFrequency, maxEirp}, the SAS Test Harness may need to provide appropriate guidance in the availableChannel object of the spectrumInquiry response message, and the operationParam object of the grant response message. Alternately, the UUT vendor may provide the ability to set those parameters on the UUT so that the UUT will request a grant with those parameters.</li> </ul>	-	
2	<ul> <li>UUT and SAS Test Harness perform a series of Heartbeat Request/Response cycles, which continues until the other test steps are complete. Messaging for each cycle is as follows:         <ul> <li>UUT sends Heartbeat Request, including:</li></ul></li></ul>	1-	
3	Tester performs power measurement on RF interface(s) of UUT, and verifies it complies with the maxEirp setting, Pi. The RF measurement method is out of scope of this document, but may include additional configuration of the UUT, as required, to fulfil the requirements of the power measurement method.  Note: it may be required for the vendor to provide a method or configuration to bring the UUT to a mode which is required by the measurement methodology. Any such mode is vendor-specific and depends upon UUT behavior and the measurement methodology.	⊠	

FCC ID: A3LRT4423-48A	element	MEASUREMENT REPORT (CERTIFICATION)	Approved by: Quality Manager
Test Report S/N:	Test Dates:	EUT Type:	Page 71 of 86
1M2208170090-01.A3L	09/06/2022 - 09/20/2022	LTE/NR Base Station	Fage / Fol 80



#### **RF Power Measurements:**

Testing is performed per KDB 971168 D01 and KDB 662911 D01 and across the transmit dynamic range of 37dBm/MHz to 23dBm/MHz for 20MHz Bandwidth. Per manufacturer, Tx0, Tx1, Tx2, and Tx3 produce correlated signals per KDB 662911 D01, with Tx0 and Tx2 cross-polarized with Tx1 and Tx3. The PSD of each transmitter was measured and summed in linear terms and then the antenna gain was added to yield the maxEIRP.

The summed maxEIRP is calculated per the following formula:

Directional Gain (AntGain(Tx1+Tx3) and AntGain(Tx2+Tx4) = G + 10log(NAnt) = 17.8 + 10log(2) = 20.8dBi

Summed maxEIRP = ConductedPower(Tx1+Tx3) + AntGain(Tx1+Tx3) + ConductedPower(Tx2+Tx4) + AntGain(Tx2+Tx4)

Frequency [MHz]	Bandwidth [Mhz]	may FIRP	Tx1 Conducted	Tx2 Conducted PSD [dBm/MHz]	Tx3 Conducted PSD [dBm/MHz]	Tx4 Conducted PSD [dBm/MHz]	Antonna	EIRP Tx1 + Tx3 [dBm/MHz]	IdBm/MHzI	Summed max EIRP [dBm/MHz	Margin [dB]
3630	20	37	9.75	9.73	10.09	10.28	20.70	33.63	33.72	36.69	-0.31
3630	20	36	8.83	8.80	9.05	9.16	20.70	32.65	32.69	35.68	-0.32
3630	20	35	7.83	7.80	8.04	8.11	20.70	31.65	31.67	34.67	-0.33

Table 7-1 RF Output Power Measurements (WINNF.PT.C.HBT.1) – NR

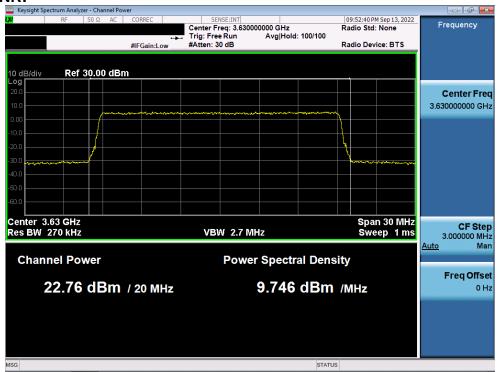
Frequency [MHz]	Bandwidth	SAS Granted max EIRP [dBm/MHz]	Tx1 Conducted PSD [dBm]	Tx2 Conducted PSD [dBm]	Tx3 Conducted PSD [dBm]	Tx4 Conducted PSD [dBm]	Directional Antenna Gain [dBi]	EIRP Tx1 + Tx3 [dBm/MHz]	IdBm/MHzi	Summed max EIRP [dBm/MHz	Margin [dB]
3630	20	37	9.77	9.81	9.76	10.12	20.70	33.48	33.68	36.59	-0.41
3630	20	36	8.63	8.78	9.04	8.94	20.70	32.55	32.57	35.57	-0.43
3630	20	35	7.7	7.90	7.97	8.08	20.70	31.55	31.70	34.64	-0.36

Table 7-2 RF Output Power Measurements (WINNF.PT.C.HBT.1) – LTE

FCC ID: A3LRT4423-48A	element	MEASUREMENT REPORT (CERTIFICATION)	Approved by: Quality Manager	
Test Report S/N:	Test Dates:	EUT Type:	Page 72 of 86	
1M2208170090-01.A3L	09/06/2022 - 09/20/2022	LTE/NR Base Station	1 9 - 1 - 1 - 0 0	



### **Test Plots - NR:**



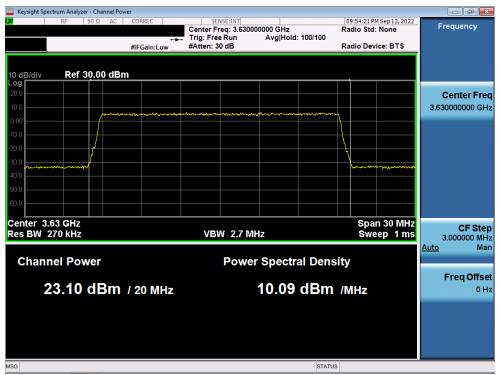
Plot 65. Conducted PSD, Mid-Channel SAS Granted maxEIRP 37 – ANT1



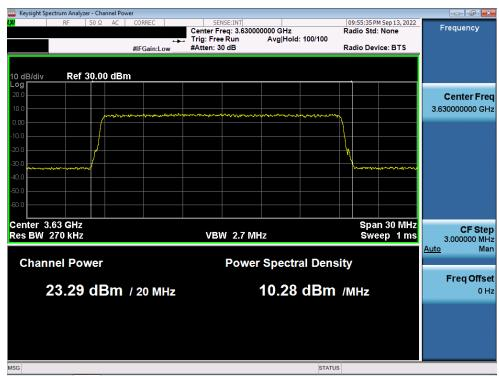
Plot 66. Conducted PSD, Mid-Channel SAS Granted maxEIRP 37 – ANT2

FCC ID: A3LRT4423-48A	element MEASUREMENT REPORT (CERTIFICATION)		Approved by: Quality Manager
Test Report S/N:	Test Dates:	EUT Type:	Page 73 of 86
1M2208170090-01.A3L	09/06/2022 - 09/20/2022	LTE/NR Base Station	19





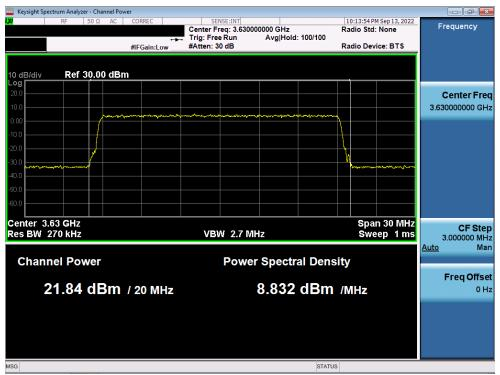
Plot 67. Conducted PSD, Mid-Channel SAS Granted maxEIRP 37 – ANT3



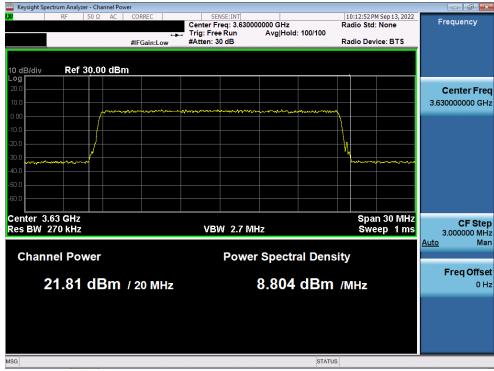
Plot 68. Conducted PSD, Mid-Channel SAS Granted maxEIRP 37 – ANT4

FCC ID: A3LRT4423-48A	element MEASUREMENT REPORT (CERTIFICATION)		Approved by: Quality Manager
Test Report S/N: 1M2208170090-01.A3L	<b>Test Dates:</b> 09/06/2022 – 09/20/2022	EUT Type: LTE/NR Base Station	Page 74 of 86





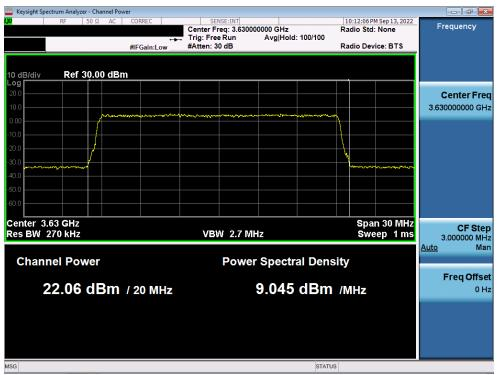
Plot 69. Conducted PSD, Mid-Channel SAS Granted maxEIRP 36 – ANT1



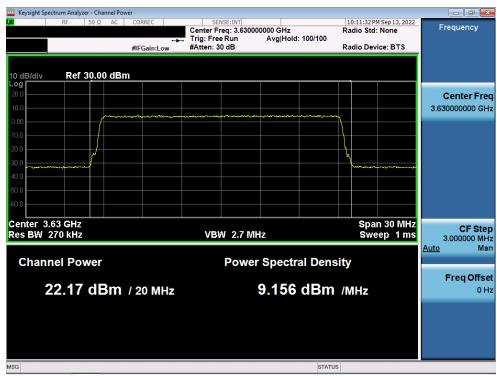
Plot 70. Conducted PSD, Mid-Channel SAS Granted maxEIRP 36 – ANT2

FCC ID: A3LRT4423-48A	element MEASUREMENT REPORT (CERTIFICATION)		Approved by: Quality Manager
Test Report S/N: 1M2208170090-01.A3L	<b>Test Dates:</b> 09/06/2022 – 09/20/2022	EUT Type: LTE/NR Base Station	Page 75 of 86





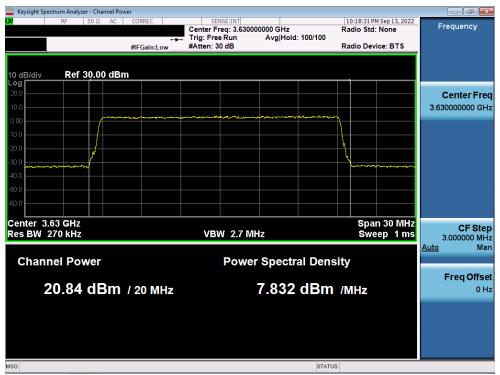
Plot 71. Conducted PSD, Mid-Channel SAS Granted maxEIRP 36 - ANT3



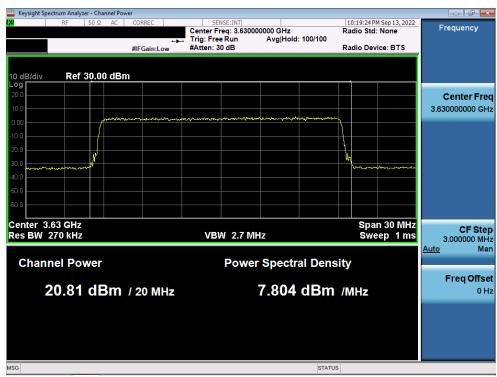
Plot 72. Conducted PSD, Mid-Channel SAS Granted maxEIRP 36 - ANT4

FCC ID: A3LRT4423-48A	element MEASUREMENT REPORT (CERTIFICATION)		Approved by: Quality Manager
Test Report S/N: 1M2208170090-01.A3L	<b>Test Dates:</b> 09/06/2022 – 09/20/2022	EUT Type: LTE/NR Base Station	Page 76 of 86





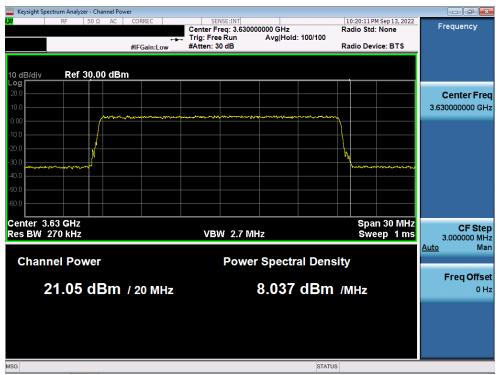
Plot 73. Conducted PSD, Mid-Channel SAS Granted maxEIRP 35 - ANT1



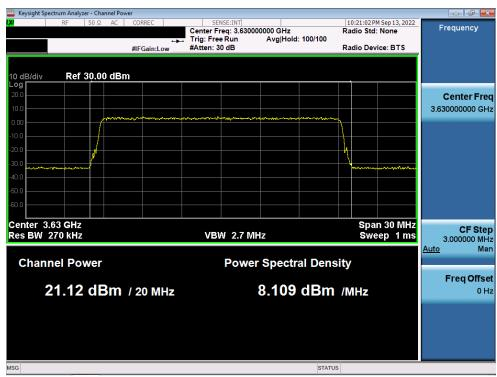
Plot 74. Conducted PSD, Mid-Channel SAS Granted maxEIRP 35 – ANT2

FCC ID: A3LRT4423-48A	element	element MEASUREMENT REPORT (CERTIFICATION)	
Test Report S/N:	Test Dates:	EUT Type:	Page 77 of 86
1M2208170090-01.A3L	09/06/2022 - 09/20/2022	LTE/NR Base Station	rage // 0/ 00





Plot 75. Conducted PSD, Mid-Channel SAS Granted maxEIRP 35 - ANT3

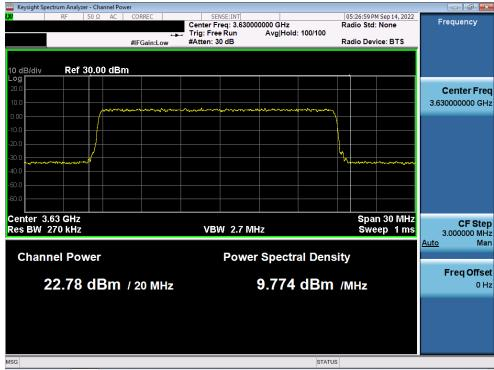


Plot 76. Conducted PSD, Mid-Channel SAS Granted maxEIRP 35 – ANT4

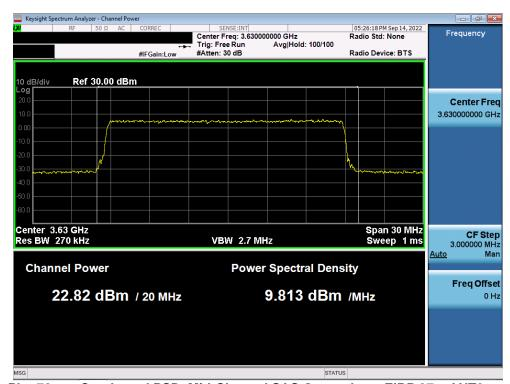
FCC ID: A3LRT4423-48A	element	element MEASUREMENT REPORT (CERTIFICATION)	
Test Report S/N:	Test Dates:	EUT Type:	Page 78 of 86
1M2208170090-01.A3L	09/06/2022 - 09/20/2022	LTE/NR Base Station	rage 10 01 00



### **Test Plots - LTE:**



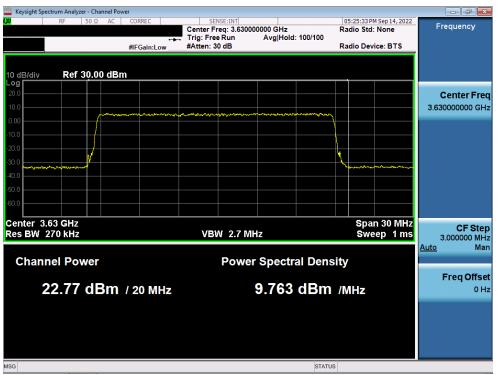
Plot 77. Conducted PSD, Mid-Channel SAS Granted maxEIRP 37 - ANT1



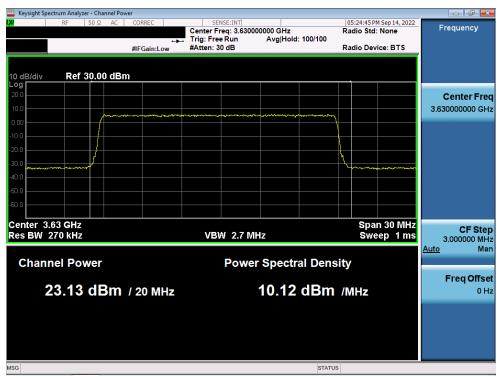
Plot 78. Conducted PSD, Mid-Channel SAS Granted maxEIRP 37 – ANT2

FCC ID: A3LRT4423-48A	element MEASUREMENT REPORT (CERTIFICATION)		Approved by: Quality Manager
Test Report S/N:	Test Dates:	EUT Type:	Page 79 of 86
1M2208170090-01.A3L	09/06/2022 - 09/20/2022	LTE/NR Base Station	





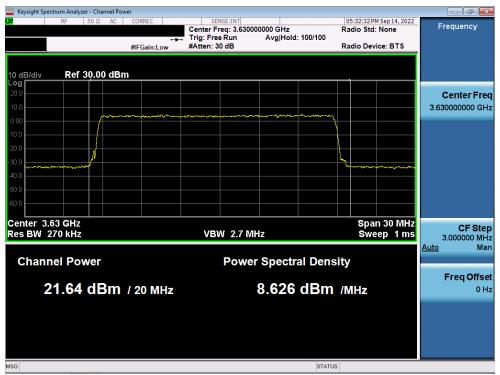
Plot 79. Conducted PSD, Mid-Channel SAS Granted maxEIRP 37 - ANT3



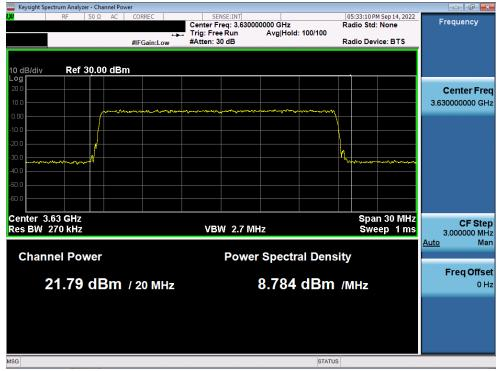
Plot 80. Conducted PSD, Mid-Channel SAS Granted maxEIRP 37 – ANT4

FCC ID: A3LRT4423-48A	element MEASUREMENT REPORT (CERTIFICATION)		Approved by: Quality Manager
Test Report S/N: 1M2208170090-01.A3L	Test Dates: 09/06/2022 – 09/20/2022	EUT Type: LTE/NR Base Station	Page 80 of 86





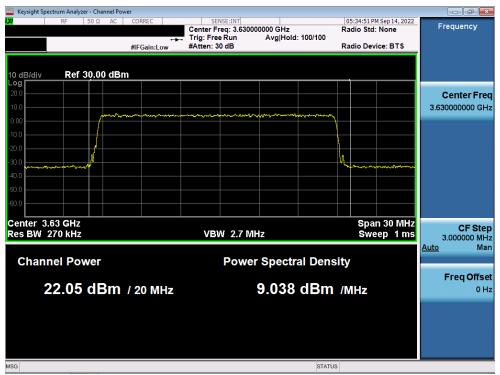
Plot 81. Conducted PSD, Mid-Channel SAS Granted maxEIRP 36 – ANT1



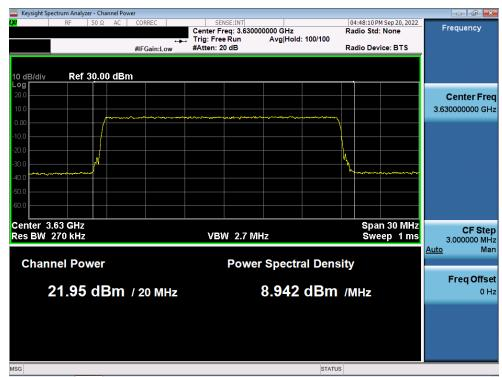
Plot 82. Conducted PSD, Mid-Channel SAS Granted maxEIRP 36 – ANT2

FCC ID: A3LRT4423-48A	element	MEASUREMENT REPORT (CERTIFICATION)	Approved by: Quality Manager
Test Report S/N: 1M2208170090-01.A3L	<b>Test Dates:</b> 09/06/2022 – 09/20/2022	EUT Type: LTE/NR Base Station	Page 81 of 86





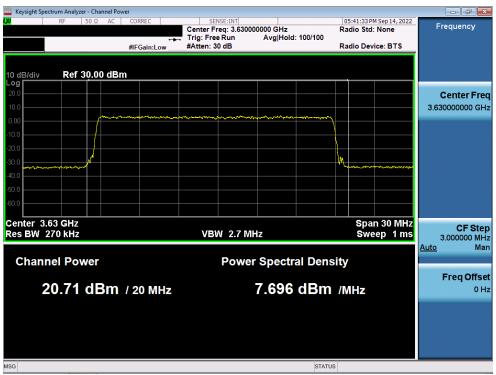
Plot 83. Conducted PSD, Mid-Channel SAS Granted maxEIRP 36 - ANT3



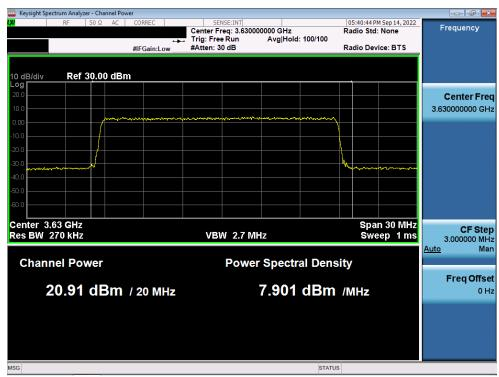
Plot 84. Conducted PSD, Mid-Channel SAS Granted maxEIRP 36 - ANT4

FCC ID: A3LRT4423-48A	element	MEASUREMENT REPORT (CERTIFICATION)	Approved by: Quality Manager
Test Report S/N: 1M2208170090-01.A3L	<b>Test Dates:</b> 09/06/2022 – 09/20/2022	EUT Type: LTE/NR Base Station	Page 82 of 86





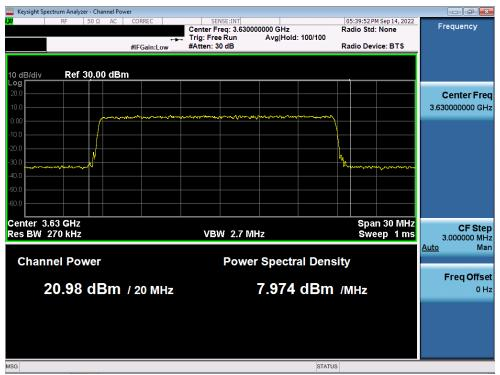
Plot 85. Conducted PSD, Mid-Channel SAS Granted maxEIRP 35 - ANT1



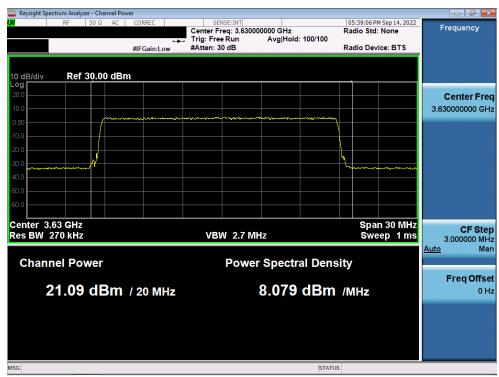
Plot 86. Conducted PSD, Mid-Channel SAS Granted maxEIRP 35 – ANT2

FCC ID: A3LRT4423-48A	element	MEASUREMENT REPORT (CERTIFICATION)	Approved by: Quality Manager
Test Report S/N: 1M2208170090-01.A3L	<b>Test Dates:</b> 09/06/2022 – 09/20/2022	EUT Type: LTE/NR Base Station	Page 83 of 86





Plot 87. Conducted PSD, Mid-Channel SAS Granted maxEIRP 35 – ANT3



Plot 88. Conducted PSD, Mid-Channel SAS Granted maxEIRP 35 – ANT4

FCC ID: A3LRT4423-48A	element	element MEASUREMENT REPORT (CERTIFICATION)	
Test Report S/N:	Test Dates:	EUT Type:	Page 84 of 86
1M2208170090-01.A3L	09/06/2022 - 09/20/2022	LTE/NR Base Station	raye o4 or ob



# APPENDIX B - TEST LOGS


### Logs are available upon request

WINNF.FT.C.DRG.1_2022-09-07T02.44.27Z	PowerMeasTest_2022-09-14T21.12.45Z
WINNF.FT.C.GRA.1_2022-09-07T00.34.16Z	PowerMeasTest_2022-09-14T21.26.12Z
WINNF.FT.C.GRA.2_2022-09-07T00.38.54Z	PowerMeasTest_2022-09-14T21.33.59Z
WINNF.FT.C.HBT.1_2022-09-07T01.11.46Z	WINNF.FT.C.DRG.1_2022-09-09T00.00.34Z
WINNF.FT.C.HBT.3_2022-09-07T01.23.44Z	WINNF.FT.C.GRA.1_2022-09-08T22.49.44Z
WINNF.FT.C.HBT.4_2022-09-07T01.29.13Z	WINNF.FT.C.GRA.2 2022-09-08T22.53.46Z
_	WINNF.FT.C.HBT.1_2022-09-08T22.56.06Z
WINNF.FT.C.HBT.5_2022-09-07T01.37.26Z	WINNF.FT.C.HBT.3_2022-09-08T23.10.57Z
WINNF.FT.C.HBT.6_2022-09-07T01.56.38Z	
WINNF.FT.C.HBT.9_2022-09-07T02.17.51Z	WINNF.FT.C.HBT.4_2022-09-08T23.20.59Z
WINNF.FT.C.HBT.10_2022-09-07T02.22.34Z	WINNF.FT.C.HBT.5_2022-09-08T23.31.22Z
WINNF.FT.C.MES.1_2022-09-07T02.30.44Z	WINNF.FT.C.HBT.6_2022-09-08T23.34.29Z
WINNF.FT.C.REG.1_2022-09-07T00.05.33Z	WINNF.FT.C.HBT.7_2022-09-14T21.40.59Z
WINNF.FT.C.REG.8_2022-09-07T00.21.58Z	WINNF.FT.C.HBT.9_2022-09-08T23.40.53Z
WINNF.FT.C.REG.10_2022-09-07T00.22.45Z	WINNF.FT.C.HBT.10_2022-09-08T23.46.29Z
WINNF.FT.C.REG.12_2022-09-07T00.23,20Z	WINNF.FT.C.MES.1_2022-09-09T00.05.19Z
WINNF.FT.C.REG.14_2022-09-07T00.24.45Z	WINNF.FT.C.REG.1_2022-09-08T22.22.43Z
WINNF.FT.C.REG.16_2022-09-07T00.25.46Z	WINNF.FT.C.REG.8_2022-09-08T22.34.45Z
WINNF.FT.C.REG.18_2022-09-07T00.26.33Z	WINNF.FT.C.REG.10_2022-09-08T22.35.44Z
WINNF.FT.C.RLQ.1_2022-09-07T02.32.58Z	WINNF.FT.C.REG.12_2022-09-08T22.36.15Z
PowerMeasTest_2022-09-14T01.27.14Z	WINNF.FT.C.REG.14_2022-09-08T22.37.06Z
PowerMeasTest_2022-09-14T02.02.25Z	WINNF.FT.C.REG.16_2022-09-08T22.37.55Z
PowerMeasTest_2022-09-14T02.12.39Z	WINNF.FT.C.REG.18_2022-09-08T22.38.28Z
WINNF.FT.C.HBT.7_2022-09-14T01.14.20Z	WINNF.FT.C.RLQ.1_2022-09-08T23.55.15Z

FCC ID: A3LRT4423-48A	element	MEASUREMENT REPORT (CERTIFICATION)	Approved by: Quality Manager
Test Report S/N:	Test Dates:	EUT Type:	Page 85 of 86
1M2208170090-01.A3L	09/06/2022 - 09/20/2022	LTE/NR Base Station	rage of 01 of



## APPENDIX C - TEST SETUP



FCC ID: A3LRT4423-48A	element	MEASUREMENT REPORT (CERTIFICATION)	Approved by: Quality Manager
Test Report S/N: 1M2208170090-01.A3L	<b>Test Dates:</b> 09/06/2022 – 09/20/2022	EUT Type: LTE/NR Base Station	Page 86 of 86