


- CONDUCTED EMISSION TEST












30 MHz ~ 1 GHz




1 GHz ~ 18 GHz





18 GHz ~ 40 GHz



40 GHz ~ 200 GHz