

#### HCT Co., Ltd.

Appendix A: Test Setup Photo

FCC ID A3LAT1H04-A10

File No. HCT-RF-2109-FC040-P


#### **REVISION HISTORY**

The revision history for this document is shown in table.

Revision No.	Date of Issue	Description
0	September 28, 2021	Initial Release



## Radiated Test Setup Photo – Spurious (Loop Antenna, Horizontal)






#### Radiated Test Setup Photo – Spurious (Loop Antenna, Vertical)






## Radiated Test Setup Photo – Spurious (Bi-log Antenna, Horizontal)






#### Radiated Test Setup Photo – Spurious (Bi-log Antenna, Vertical)






## Radiated Test Setup Photo – Spurious (Horn Antenna 1.5 M, Horizontal)






## Radiated Test Setup Photo – Spurious (Horn Antenna 1 M, Horizontal)






## Radiated Test Setup Photo – Spurious (Horn Antenna 1.5 M, Vertical)






## Radiated Test Setup Photo – Spurious (Horn Antenna 1 M, Vertical)






#### Radiated Test Setup Photo – Spurious (WR-19 Horn Antenna, Horizontal)






# Radiated Test Setup Photo – Spurious (WR-19 Horn Antenna, Vertical)






## Radiated Test Setup Photo – Spurious (WR-12 Horn Antenna, Horizontal)






## Radiated Test Setup Photo – Spurious (WR-12 Horn Antenna, Vertical)






#### Radiated Test Setup Photo – Spurious (WR-08 Horn Antenna, Horizontal)






## Radiated Test Setup Photo – Spurious (WR-08 Horn Antenna, Vertical)






## Radiated Test Setup Photo – Spurious (WR-05 Horn Antenna, Horizontal)





## Radiated Test Setup Photo – Spurious (WR-05 Horn Antenna, Vertical)



End of report