产品规格承认书

SPECIFICATIONS

=± N G L I ALE: AWN B		IED TOLER/ X.XX= HOLEDI UNIT: mm CHECKEDI APPROVED	A = ± 1 BY: XD	THESEDR TECHNOL	AWINGS OGY Li IS FOR WITHOL	S AND SP mited AND	KingYe ShenZhen T ECIFICATIONS ARE TH D SHALL NOT BE REP NUFACTURE OR SAL SION	IE PROPER	RTY OF PBXY OR USED AS
=± N G L I ALE: AWN B	X.X=± E S = ± N/A SY : Sera	X.XX= HOLEDI UNIT: mm CHECKEDI	A = ± 1 BY: XD	THESEDR TECHNOL THE BAS	AWINGS OGY Li	S AND SP mited AND	ECIFICATIONS ARE THE SHALL NOT BE REP NUFACTURE OR SAL	IE PROPER	RTY OF PBXY OR USED AS
=± N G L I ALE:	X.X=± E S = ± N/A	X.XX= HOLEDI UNIT: mm	A = ±	THESEDR TECHNOL	AWINGS	S AND SP	ECIFICATIONS ARE THE SHALL NOT BE REP	IE PROPER	RTY OF PBXY OR USED AS
=± NGLI	X.X=± ES = ±	X.XX= HOLEDI	$A = \pm$	PENGBANXIN					
=±	$x.x=\pm$	X.XX =		PP	ıc P	engBan)	KingYe ShenZhen 1	echnolog	y Co. , Ltd
NLESS	OTHER SPECIF	IED TOLERA	ANCES ON:						
		Date	e						
		TOWITOWIE	uges of	gnature					
	Customer A	Acknowla	ndgos Si	maturo					
			I	I	<u> </u>		l		
	Approved	LiuFei	Audit	LiuFei	Mak	ing	LiuXiaoMei		
	WITH YOUR A	PPROVED	SIGNATU	RES					
	PLEASE RETU	ININ TO US	ONE CO	ri Ur S	OFEU	TL TCW	IION FUK AP	TRUVA.	L
					יחהכ	TETCA	TION DOD AD		т <i>"</i>
花	认签字,盖章	巴達 海區	承:1 土	_ <i>\</i> \\\					
	日期:								
	OUR MODEL N	0:]	PBX3216H	C01				
	产品型号:								
	CUSTOMER PA	RT No:_							
	客户型号:								
		·	D1	porar an	<u> </u>	ııa			
	DESCRIPTION	·	Ri	nolar an	tan	na			
	产品名称:								
	CUSTOMER: _								
	客户:								

PBX3216HC01 Specification

Operating Temp. : -40 ℃~+85 ℃

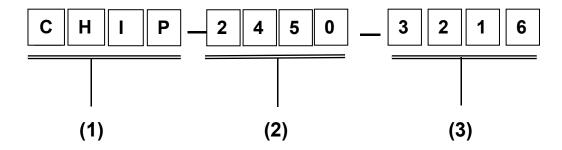
1. FEATURES:

- Light weight, compact
- Wide bandwidth, low cost
- Built-in antenna with high gain

2. APPLICATIONS:

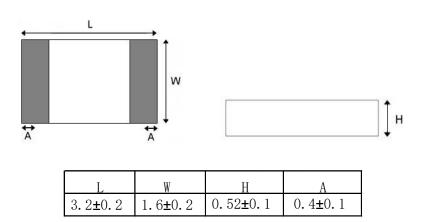
- Bluetooth, Wireless LAN, Mobile TV
- Home RF System, etc

3. PRODUCT IDENTIFICATION



- (1) Product type: Multilayer chip Antenna
- (2) Center Frequency: 2450MHz
- (3) External Dimensions (L×W) (mm): 3.2*1.6

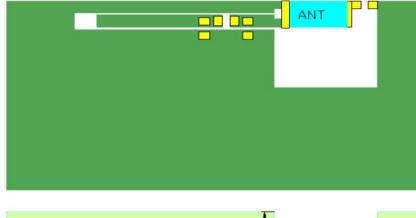
4. SHAPE AND DIMENSIONS:

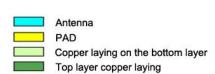


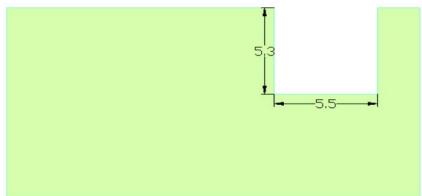
UNLESS OTHER SPECIFIED TOLERANCES ON: X=± X.X=± X.XX= ANGLES = ± HOLEDIA = ±		PENGBANXING F	engBanXingYe ShenZhen Technolog	y Co. , Ltd		
SCALE: N/A UNIT: mm		THESEDRAWINGS AND SPECIFICATIONS ARE THE PROPERTY OF PBXY				
DRAWN BY : Sera CHECKED BY: XD		TECHNOLOGY Limited AND SHALL NOT BE REPRODUCED OR USED AS THE BASIS FOR THE MANUFACTURE OR SALE OF APPARATUS OR				
DESIGNED BY: Sera APPROVED BY: XD		DEVICES WITHOU	JT PERMISSION			
TITLE: CHIP2450-3216 Specification		DOCUMENT	3216	SPEC REV.		
111LL: CITIF 2430-3210	Specification	NO.	3210	D4		

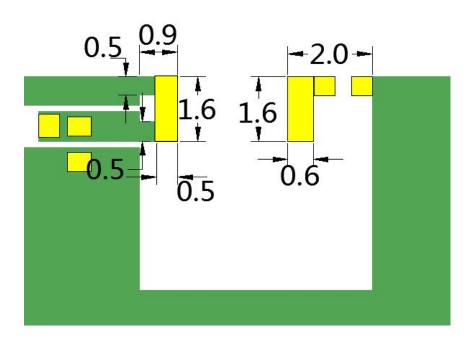
Test plate reference size:

Company: mm



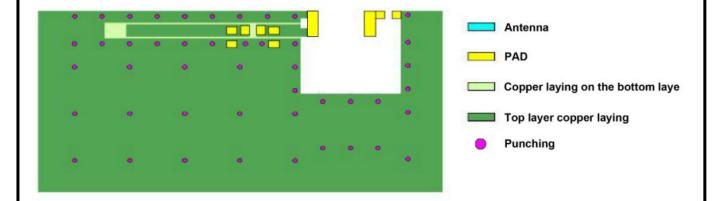




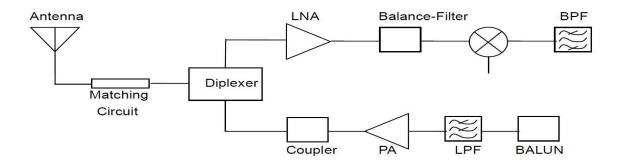


UNLESS OTHER SPECIFIED TOLERANCES ON: X=± X.X=± X.XX= ANGLES = ± HOLEDIA = ±		PENGBANXING F	PengBanXingYe ShenZhen Technolog	y Co. , Ltd	
SCALE: N/A UNIT: mm		THESEDRAWINGS AND SPECIFICATIONS ARE THE PROPERTY OF PBXY			
DRAWN BY : Sera	CHECKED BY: XD		imited and shall not be reproduced of The Manufacture or sale of app		
DESIGNED BY: Sera APPROVED BY: XD		DEVICES WITHO	UT PERMISSION		
TITLE: CHIP2450-3216 Specification		DOCUMENT	3216	SPEC REV.	
111LL: CIMP2450-3216	Specification	NO.] 3210	P1	

Hole punching reference diagram



APPLICATION GUIDE



5. SPECIFICATIONS:

Test Item	Specifications	
Bandwidth	2400-2483MHz	
Polarization mode	Linear polarization	
* Maximum gain	2.67dBi	
* Efficiency	72.3%	
Input Impedance	50Ω	

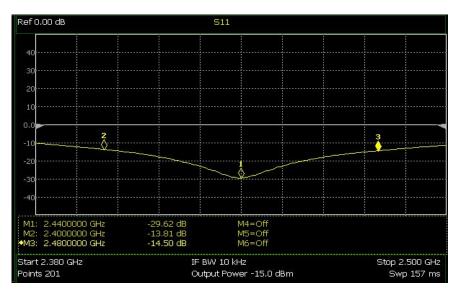
* Test condition: Test board size 90*40 mm

Matching circuit: Pi matching circuit will be required

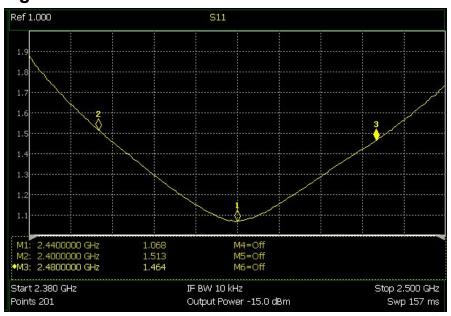
UNLESS OTHER SPEC X=± X.X=± ANGLES = ±	IFIED TOLERANCES ON: X.XX= HOLEDIA = ±	PengBanXingYe ShenZhen Technology		ıy Co. , Ltd	
SCALE: N/A UNIT: mm		THESEDRAWINGS AND SPECIFICATIONS ARE THE PROPERTY OF PBXY TECHNOLOGY Limited AND SHALL NOT BE REPRODUCED OR USED AS THE BASIS FOR THE MANUFACTURE OR SALE OF APPARATUS OR			
DRAWN BY : Sera CHECKED BY: XD					
DESIGNED BY: Sera APPROVED BY: XD		DEVICES WITHOU	JT PERMISSION	_	
TITLE: CHIP2450-3216 Specification		DOCUMENT	3216	SPEC REV.	
1111 EE; SIM 2430-3210	Opecinication	NO.	J210	P1	

6. Electrical Characteristics:

Return loss



Standing wave ratio

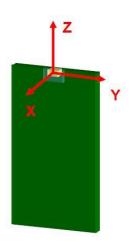


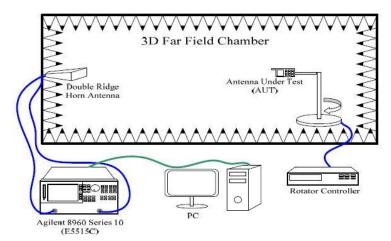
Mark	Frequency	VSWR
1	2400 MHz	1.513
2	2440 MHz	1.068
3	2480 MHz	1.464

UNLESS OTHER SPECI X=± X.X=±	X.XX =	PENGBANXING F	engBanXingYe ShenZhen Technolog	y Co. , Ltd
$ANGLES = \pm$	$HOLEDIA = \pm$			
SCALE: N/A	UNIT: mm		S AND SPECIFICATIONS ARE THE PROPER	-
DRAWN BY : Sera	CHECKED BY: XD		mited and shall not be reproduced (The manufacture or sale of app.	
DESIGNED BY: Sera	APPROVED BY: XD	DEVICES WITHOUT PERMISSION		
TITLE: CHIP2450-3216 Specification		DOCUMENT	3216	SPEC REV.
111EE: 61111 2430-3210 C	Specification	NO.	3210	P1

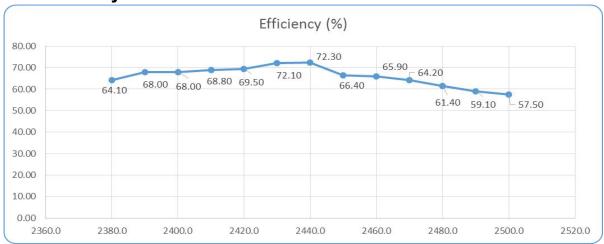
Radiation Pattern

The Gain pattern is measured in FAR-field chamber. DUT is placed on the table of rotator,a standard horn antenna and Vector Network Analyzer is used to collect data.

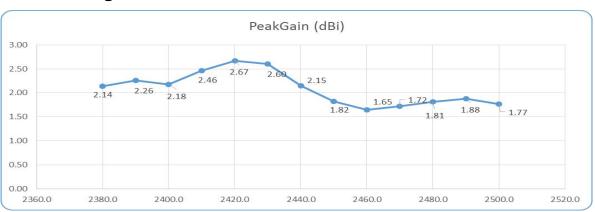




© Efficiency

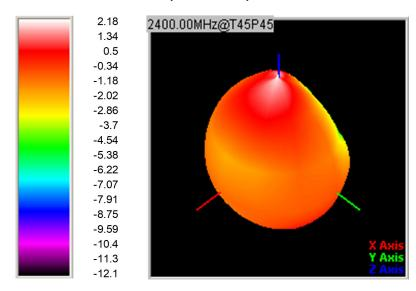


Maximum gain

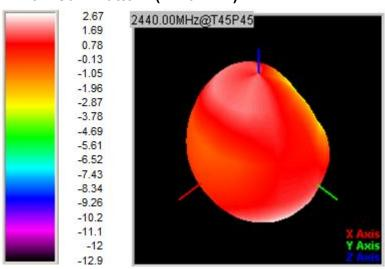


UNLESS OTHER SPEC X=± X.X=± ANGLES = ±	CIFIED TOLERANCES ON: X.XX= HOLEDIA = ±	PENGBANXING F	PengBanXingYe ShenZhen Technolog	y Co. , Ltd	
SCALE: N/A	UNIT: mm		S AND SPECIFICATIONS ARE THE PROPER		
DRAWN BY : Sera CHECKED BY: XD		TECHNOLOGY Limited AND SHALL NOT BE REPRODUCED OR USED AS THE BASIS FOR THE MANUFACTURE OR SALE OF APPARATUS OR			
DESIGNED BY: Sera	APPROVED BY: XD	DEVICES WITHOUT PERMISSION			
TITLE: CHIP2450-3216 Specification		DOCUMENT	3216	SPEC REV.	
111 LL: CHIP 2430-3210	Specification	NO.	3210	P1	

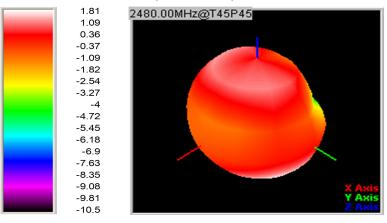
3D Gain Pattern (2400 MHz)



◎ 3D Gain Pattern (2440 MHz)



O 3D Gain Pattern (2480 MHz)



UNLESS OTHER SPEC X=± X.X=±	CIFIED TOLERANCES ON: X.XX=	PENGBANXING F	PengBanXingYe ShenZhen Technolog	ıv Co I td	
$ANGLES = \pm$	$HOLEDIA = \pm$	PENGBANXING 1 ONG DAILY AND 1 O CHOIL PROPERTIES		,, 00.,	
SCALE: N/A UNIT: mm		THESEDRAWINGS AND SPECIFICATIONS ARE THE PROPERTY OF PBXY TECHNOLOGY Limited AND SHALL NOT BE REPRODUCED OR USED AS THE BASIS FOR THE MANUFACTURE OR SALE OF APPARATUS OR			
DRAWN BY : Sera CHECKED BY: XD					
DESIGNED BY: Sera APPROVED BY: XD DEVICES WITHOUT PERMISSION		UT PERMISSION			
TITLE: CHIP2450-3216 Specification		DOCUMENT	3216	SPEC REV.	
111 LL: 01111 2430-3210	Opecification	NO.	3210	P1	

PengBanXingYe ShenZhen Technology Co. , Ltd

Address: Room 608, Building 4,1970 Science and Technology Town, Minzhi Street, Longhua District, Shenzhen.

7. Environmental Characteristics

(1) Reliability Test

Item	Condition	Specification
Thermal shock	1. 30±3 minutes at -40° C±5° C, 2. Convert to +105° C (5 minutes) 3. 30±3 minutes at +105° C±5° C, 4. Convert to -40° C (5 minutes) 5. Total 100 continuous cycles	No apparent damage Fulfill the electrical spec. after test.
Humidity resistance	1. Humidity: 85% R.H. 2. Temperature: $85\pm5^{\circ}$ C 3. Time: 1000 hours.	No apparent damage Fulfill the electrical spec. after test.
High temperature resistance	1. Temperature: 150° C±5° C 2. Time: 1000 hours.	No apparent damage Fulfill the electrical spec. after test.
Low temperature resistance	1. Temperature: -40° C±5° C 2. Time: 1000 hours.	No apparent damage Fulfill the electrical spec. after test.
Soldering heat resistance	1. Solder bath temperature : $260\pm5^{\circ}$ C 2. Bathing time: 10 ± 1 seconds	No apparent damage
Solderability	The dipped surface of the terminal shall be at least 95% covered with solder after dipped in solder bath of $245\pm5^\circ\!\!\!\!\!\!\!\!\!\!\!\!\!\!\!\!\!\!\!\!\!\!\!\!\!\!\!\!\!\!\!\!\!\!\!\!$	No apparent damage

(2) Storage Condition

(a) At warehouse:

The temperature should be within 0 ~ 30°C and humidity should be less than 60% RH.

The product should be used within 1 year from the time of delivery.

(b) On board:

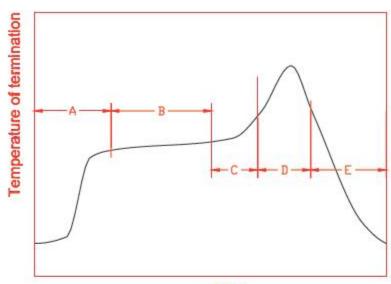
The temperature should be within -40~85°C and humidity should be less than 85% RH.

(3) Operating Temperature Range

Operating temperature range : -40° C to $+105^{\circ}$ C.

UNLESS OTHER SPEC X=± X.X=± ANGLES = ±	FIED TOLERANCES ON: X.XX= HOLEDIA = ±	PB PENGBANXING F	engBanXingYe ShenZhen Technolog	y Co. , Ltd
SCALE: N/A	UNIT: mm		S AND SPECIFICATIONS ARE THE PROPER	
DRAWN BY : Sera	CHECKED BY: XD	TECHNOLOGY Limited AND SHALL NOT BE REPRODUCED OR USED A THE BASIS FOR THE MANUFACTURE OR SALE OF APPARATUS OF		
DESIGNED BY: Sera	APPROVED BY: XD	DEVICES WITHOUT PERMISSION		
TITLE: CHIP2450-3216 Specification		DOCUMENT	3216	SPEC REV.
111LL; 51111 2430-3210	Opecinication	NO.	3210	P1

8. Recommended Reflow Soldering



Time

Α	1 st rising temperature	The normal to Preheating temperature	30s to 60s
В	Preheating	140°C to 160°C	60s to 120s
С	2 nd rising temperature	Preheating to 200°C	20s to 40s
		if 220°C	50s∼60s
	Main heating	if 230°C	40s~50s
D		if 240°C	30s~40s
		if 250°C	20s~40s
		if 260°C	20s~40s
E	Regular cooling	200°C to 100°C	1°C/s ~ 4°C/s
	75050 (0)	AT	277

^{*}reference: J-STD-020C

(1) Soldering Gun Procedure

Note the follows, in case of using solder gun for replacement.

- (a) The tip temperature must be less than $350^{\circ}\,$ C for the period within 3 seconds by using soldering gun under 30 W.
- (b) The soldering gun tip shall not touch this product directly.

(2) Soldering Volume

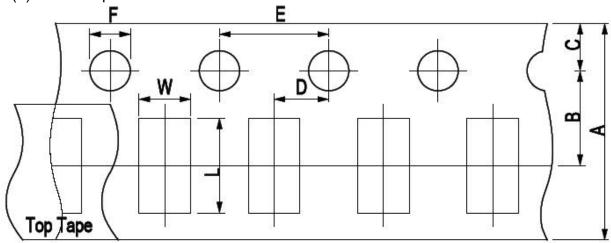
Note that excess of soldering volume will easily get crack the body of this product.

UNLESS OTHER SPECIF X=± X.X=± ANGLES = ±	TIED TOLERANCES ON: X.XX= HOLEDIA = ±	PENGBANXING F	engBanXingYe ShenZhen Technolog	y Co. , Ltd
	•			
SCALE: N/A	UNIT: mm	THESEDRAWINGS AND SPECIFICATIONS ARE THE PROPERTY OF PBXY		-
DRAWN BY : Sera	CHECKED BY: XD	TECHNOLOGY Limited AND SHALL NOT BE REPRODUCED OR USE THE BASIS FOR THE MANUFACTURE OR SALE OF APPARATUS		
DESIGNED BY: Sera	APPROVED BY: XD	DEVICES WITHOUT PERMISSION		
TITLE: CHIP2450-3216 Specification		DOCUMENT	3216	SPEC REV.
		NO.	3210	P1

9. Taping Package and Label Marking: (unit: mm)

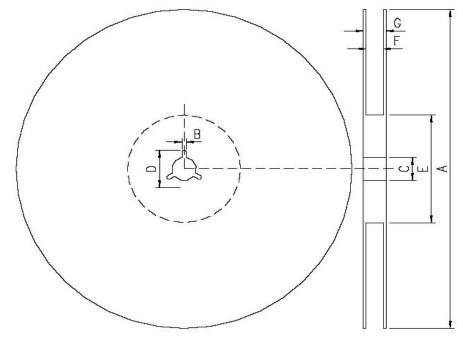
(1) Quantity/Reel: 5000pcs/Reel

(2) Carrier tape dimensions



Type	A	В	С	D	Е	F	L	W
2450-21	8.00 ± 0.3	3.50 ± 0.05	1.75 \pm 0.1	2.00 ± 0.05	4.00 ± 0.1	1.50 ± 0.1	2.30 ± 0.1	1.55 ± 0.1

(3) Taping reel dimensions



Α	178.0±2.0
В	2.0±0.5
С	13.0±0.5
D	21.0±0.8
Ε	62.0±1.5
F	9.0±0.5
G	13.0±1.0

UNLESS OTHER SPECIFIED	TOLERANCES ON:
------------------------	----------------

 $X=\pm X.X=\pm X.XX=$

 $ANGLES = \pm HOLEDIA = \pm$

 SCALE:
 N/A
 UNIT:
 mm

 DRAWN BY:
 Sera
 CHECKED BY:
 XD

 DESIGNED BY:
 Sera
 APPROVED BY:
 XD

pb
PENGBANXING

 $\label{thm:pengBanXingYe} PengBanXingYe \ ShenZhen \ Technology \ Co. \ , \ Ltd$

SPEC REV.

P1

THESEDRAWINGS AND SPECIFICATIONS ARE THE PROPERTY OF PBXY TECHNOLOGY Limited AND SHALL NOT BE REPRODUCED OR USED AS THE BASIS FOR THE MANUFACTURE OR SALE OF APPARATUS OR DEVICES WITHOUT PERMISSION

TITLE: CHIP2450-3216 Specification

DOCUMENT NO. 3216