


# Appendix IV EUT Internal Photographs

Photo 12 Internal of EUT




Photo 13 Internal of EUT





#### Photo 14 Appearance of PCB




#### Photo 15 Appearance of PCB






### Photo 16 Appearance of PCB



## Photo 17 Appearance of PCB





#### Photo 18 Appearance of PCB



Photo 19 Appearance of PCB





#### Photo 20 Appearance of PCB





Photo 21 Appearance of PCB





## Photo 22 Appearance of PCB



## Photo 23 Appearance of PCB





Photo 24 Appearance of PCB

9.74 2000mbb 7 44% or