




Figure 2: Overview (Device Base and Probe)



30 40 50 60 70 80 90100 19 30 40 50 66 70 89 99 100 19 20 20 20 20 20 2 8 




Figure 5: Overview (Device Base and Probe)




Figure 6: Overview (Device Base and Probe)

