

RF Exposure Evaluation Report

Report No.: DL-20240103034E

1 Product Information

FCC ID:	2BEE9-S10020		
Product Name:	Multi-function charger		
Model Number:	\$10020 \$10021, \$10022, \$10023, \$10024, \$10025, \$10026, \$10027, \$10028, \$10029, \$10030, \$10031, \$10032, \$10033, \$10034, \$10035, \$10036, \$10037, \$10038, \$10039, \$10040		
Power Supply:	Input: 9V/2A Wireless charging output: 15W(Max) Watch output: 2.5W(Max)		
Frequency Range:	115kHz ~ 205KHz		
Antenna Type:	Inductive loop coil Antenna		
Hardware version	H1.0		
Software version	S1.0		
Accessories	Mobile phone: SAMSUNG/Galaxy S21 5G Watch: Apple/ Series 6		
	Adapter: XIAOMI /AD65G		
Exposure category	General population/uncontrolled environment		
EUT Type	Production Unit		
Device Type	Portable Device		

Site Description

Test Lab: Shenzhen DL Testing Technology Co., Ltd.

101-201, Building C, Shuanghuan, No.8, Baoqing Road, Baolong

Address: Industrial Zone, Baolong Street, Longgang District, Shenzhen,

Guangdong, China

FCC Test Firm Registration Number: 854456

Designation Number: CN1307 IC Registered No.: 27485

CAB ID.: CN0118

Test Report Tel: 400-688-3552 Web:www.dl-cert.com Email: service@dl-cert.com Page 1 of 9



Shenzhen DL Testing Technology Co., Ltd.

2 Evaluation Method

Per KDB 680106 D01v04. RF Exposure Requirements;

1) Consumer wireless power transfer devices approved under Part 18 in some cases have to demonstrate compliance with RF exposure requirements. The potential for exposure must be assessed according to the operating configurations of the wireless system and the exposure conditions of users and bystanders. RF exposure must be evaluated with the client device(s) being charged by the primary at maximum output power. The RF exposure requirements must be determined in conjunction with the device operating characteristics, according to the mobile and portable exposure requirements in Section 2.1091 and Section 2.1093 of the rules. SAR and MPE limits do not cover the frequency range for wireless power transfer applications which operate below 100 kHz and 300 kHz respectively; therefore, RF exposure compliance needs to be determined with respect to 1.1307 (c) and (d) of the FCC rules.

Report No.: DL-20240103034E

- 2) Based on the design and implementation of the power transfer application, it must be clearly identified if mobile or portable RF exposure conditions apply. Devices that are installed to provide separation of at least 20 cm from users and bystanders may qualify for mobile exposure conditions. For some conditions where users and bystanders may be exposed at closer than 20 cm, section 2.1091(d) (4) of the rules may apply.
- 3) For devices designed for typical desktop applications, such a wireless charging pads, RF exposure evaluation should be conducted assuming a user separation distance of 15 cm. E and H field strength measurements or numerical modeling may be used to demonstrate compliance. Measurements should be made from all sides and the top of the primary/client pair, with the 15 cm measured from the center of the probe(s) to the edge of the device. Emissions between 100 kHz to 300 kHz should be assessed versus the limits at 300 kHz in Table 1 of Section 1.1310: 614 V/m and 1.63 A/m. A KDB inquiry is required to determine the applicable exposure limits below 100 kHz
- 4) Portable exposure conditions from 100 kHz to 6 GHz are determined with respect to SAR requirements. Existing SAR systems and test procedures are generally intended for measurements above 100 MHz. While numerical modeling can be an alternative, the constraints of substantial computational—resources at low frequencies could introduce further limitations. Under these circumstances, including operations below 100 kHz, the Commission may consider a combination of analytical analysis, field strength, radiated and conducted power measurements, in conjunction with some limited numerical modeling to assess compliance.

 5) Depending on the operating frequency, existing SAR and MPE measurement procedures may be adapted
- 5) Depending on the operating frequency, existing SAR and MPE measurement procedures may be adapted to evaluate wireless power transfer devices for compliance with respect to mobile or portable exposure conditions. If the grantee or its test lab have any questions regarding RF exposure evaluation they should contact the FCC Laboratory with sufficient system operating configuration details to determine if RF exposure evaluation is necessary and, if required, how to apply specific test procedures. Below 100 MHz, when SAR testing is required and the device is operating at close proximity to persons, information on device design, implementation, operating configurations, exposure conditions of users and bystanders are needed to determine the evaluation and testing requirements. In addition, the influence of nearby objects may also need consideration according to the wireless power transfer system implementation; for example, the effects of placing the device, its coils or radiating elements on or near metallic surfaces.
- 6) According to April 2018 TCB Workshop, No need to report E-field measurements. Only H-field required.

Test Report Tel: 400-688-3552 Web:www.dl-cert.com Email: service@dl-cert.com Page 2 of 9



3 Evaluation Limit

3.1 Refer evaluation method

ANSI C95.1 - 1999: IEEE Standard for Safety Levels with Respect to Human Exposure to Radio Frequency Electromagnetic Fields, 3 kHz to 300 GHz.

Report No.: DL-20240103034E

680106 D01 RF Exposure Wireless Charging Apps v04: RF Exposure Considerations for Low Power Consumer Wireless Power Transfer Applications

FCC CFR 47 part1 1.1310: Radiofrequency radiation exposure limits.

FCC CFR 47 part2 2.1091: Radiofrequency radiation exposure evaluation: mobile devices

FCC CFR 47 part 18.107:Indusial, Scientific, and Medical Equipment

3.2 Limit

Limits for Maximum Permissible Exposure (MPE)/Controlled Exposure

Frequency	Electric Field	Magnetic Field	Power Density	Averaging Time
Range(MHz)	Strength(V/m)	Strength(A/m)	(mW/cm²)	(minute)
Limits for Occupational/Controlled Exposure				
0.3-3.0	614	1.63	*100	6
3.0-30	1842/f	4.89/f	*900/f²	6
30-300	61.4	0.163	1.0	6
300-1,500	/	/	f/300	6
1,500-100,000	/	/	5	6

Limits for Maximum Permissible Exposure (MPE)/Uncontrolled Exposure

Frequency	Electric Field	Magnetic Field	Power Density	Averaging Time
Range(MHz)	Strength(V/m)	Strength(A/m)	(mW/cm²)	(minute)
Limits for General Population/Uncontrolled Exposure				
0.3-1.34	614	1.63	*100	30
1.34-30	824/f	2.19/f	*180/f²	30
30-300	27.5	0.073	0.2	30
300-1,500	/	/	f/1500	30
1,500-100,000	/	/	1.0	30

F=frequency in MHz

According to FCC KDB 680106 v04. RF Exposure Requirements clause 3 the Emission-Limits in the frequency range from 100 KHz to 300 KHz should be assessed versus the limits at 300 KHz in Table 1 of CFR 47 - Section1.310 as following (measured distance shall be 15cm from the center of the probe to the edge of the device):

	E-Field	*/*	B-Field
Frequency	V/m	A/m	uT
0.3 MHz – 3.0 MHz	614	1.613	2.0
3.0 MHz – 30 MHz	824/f (=27.5 _{30MHz})	2.19/f (=0.073 _{30MHz})	

A KDB inquire was required to determine/confirm the applicable limits below 100 KHz.

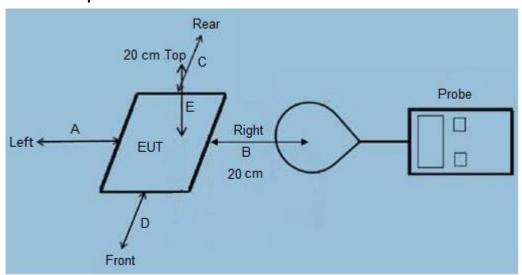
Test Report Tel: 400-688-3552 Web:www.dl-cert.com Email: service@dl-cert.com Page 3 of 9

^{*=}Plane-wave equivalent power density

Report No.: DL-20240103034E



4 Test Setup



5 Test Instruments list

Test Equipment	Manufacturer	Model No.	SN.	Cal.Date (mm-dd-yy)	Cal.Due date (mm-dd-yy)
Exposure Level Tester	Narda	ELT-400	N-0231	June. 25 2023	June. 26 2024
Magnetic field probe 100cm ²	Narda	ELT probe 100cm ²	M0675	June. 25 2023	June. 26 2024
Field Probe	ETS	HI-6105	/	June. 25 2023	June. 26 2024
Laser Data Interface	ETS	HI-6113	/	June. 25 2023	June. 26 2024

6 Measurement Procedure

- 1) The RF exposure test was performed in anechoic chamber.
- 2) The measurement probe was placed at test distance (15 cm from all sides and 20 cm from the top) which is between the edge of the charger and the geometric center of probe.
- 3) The highest emission level was recorded and compared with limit as soon as measurement of each points (A, B, C, D, E) were completed.
- 4) The EUT was measured according to the dictates of KDB 680106 v03r01.

Remark: The EUT's test position A, B, C, D and E is valid for the E and H field measurements.

7 Test Uncertainty

E-Filed Strength : ±0.08V/m

H-Filed Strength : $\pm 0.02 A/m$

Test Report Tel: 400-688-3552 Web:www.dl-cert.com Email: service@dl-cert.com Page 4 of 9



8 Equipment Approval Considerations

The EUT does comply with item 5.2 of 680106 D01 RF Exposure Wireless Charging Apps v04 as follows table;

Report No.: DL-20240103034E

Yes / No	Description
Yes	The device operate in the frequency range 115.0 KHz - 205 KHz
Yes	The maximum output power of the primary coil is less than 15W.
Yes	The transfer system includes single coil that is able to detect receiver device.
Yes	Client device is placed directly in contact with the transmitter.
Yes	Mobile exposure conditions only.
Yes	See test result in item 9.
	Yes Yes Yes Yes

In all other cases, unless excluded above, an RF exposure evaluation report must be reviewed and accepted through a KDB or PBA inquiry to enable authorization of the equipment. When evaluation is required to show compliance; for example, using field strength, power density, SAR measurements or computational modeling etc., the specific authorization requirements will be determined based on the results of the RF exposure evaluation.

Test Report Tel: 400-688-3552 Web:www.dl-cert.com Email: service@dl-cert.com Page 5 of 9

Shenzhen DL Testing Technology Co., Ltd.

9 H field Strength

Test Modes:	Description	
Mode1.	Type-C Input+Mobile phone wireless charging Output Mode(Full Load, 1%)	
Mode2.	Type-C Input+Mobile phone wireless charging Output Mode(Half Load, 50%)	
Mode3.	Type-C Input+Mobile phone wireless charging Output Mode(No Load, 99%)	
Mode4.	Type-C Input+Watch wireless charging Output Mode(Full Load, 1%)	
Mode5.	Type-C Input+Watch wireless charging Output Mode(Half Load, 50%)	
Mode6.	Type-C Input+Watch wireless charging Output Mode(No Load, 99%)	
Mode7.	Type-C Input+Mobile phone wireless charging Output Mode+Watch wireless charging Output Mode(Full Load, 1%)	
Mode8.	Type-C Input+Mobile phone wireless charging Output Mode+Watch wireless charging Output Mode(Half Load, 50%)	
Mode9.	Type-C Input+Mobile phone wireless charging Output Mode+Watch wireless charging Output Mode(No Load, 99%)	

Report No.: DL-20240103034E

Note: 1. We have evaluated 1%, 50% and 99% battery charging mode, and the worst mode (1%) is showed in this report.

2. All modes have been tested, and the report only shows the results of the worst mode7.

E-Filed Strength at 15 cm from the edges surrounding the EUT (V/m)

Frequency Range	Test	Test	Test	Test	Limits
(MHz)	Position A	Position B	Position C	Position D	(V/m)
0.115-0.205	2.13	2.36	2.35	2.12	614

E-Filed Strength at 20 cm from the top of the EUT (V/m)

Frequency Range	Test	Limits
. , ,		
(MHz)	Position E	(V/m)
0.115-0.205	2.13	614

H-Filed Strength at 15 cm from the edges surrounding the EUT (A/m)

Frequency Range	Test	Test	Test	Test	Limits
(MHz)	Position A	Position B	Position C	Position D	(A/m)
0.115-0.205	0.06	0.17	0.09	0.15	1.63

H-Filed Strength at 20 cm from the top of the EUT (A/m)

3		
Frequency Range	Test	Limits
(MHz)	Position E	(A/m)
0.115-0.205	0.19	1.63


Test Report Tel: 400-688-3552 Web:www.dl-cert.com Email: service@dl-cert.com Page 6 of 9



10 Test Set-up Photo

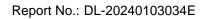


Report No.: DL-20240103034E




Test Report Tel: 400-688-3552 Web:www.dl-cert.com Email: service@dl-cert.com Page 7 of 9










Test Report Tel: 400-688-3552 Web:www.dl-cert.com Email: service@dl-cert.com Page 8 of 9





Report No.: DL-20240103034E

Test Report Tel: 400-688-3552 Web:www.dl-cert.com Email: service@dl-cert.com Page 9 of 9