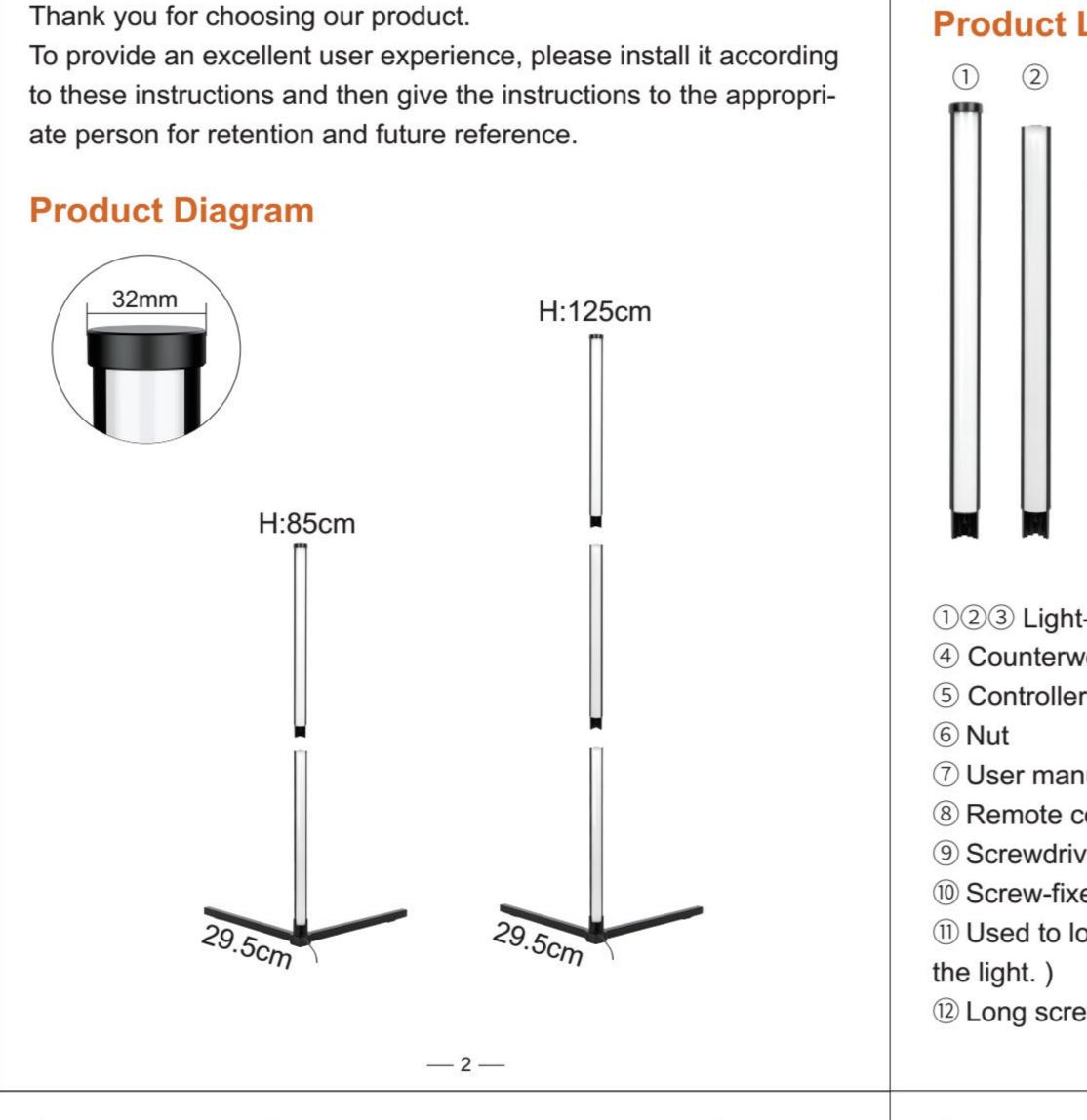
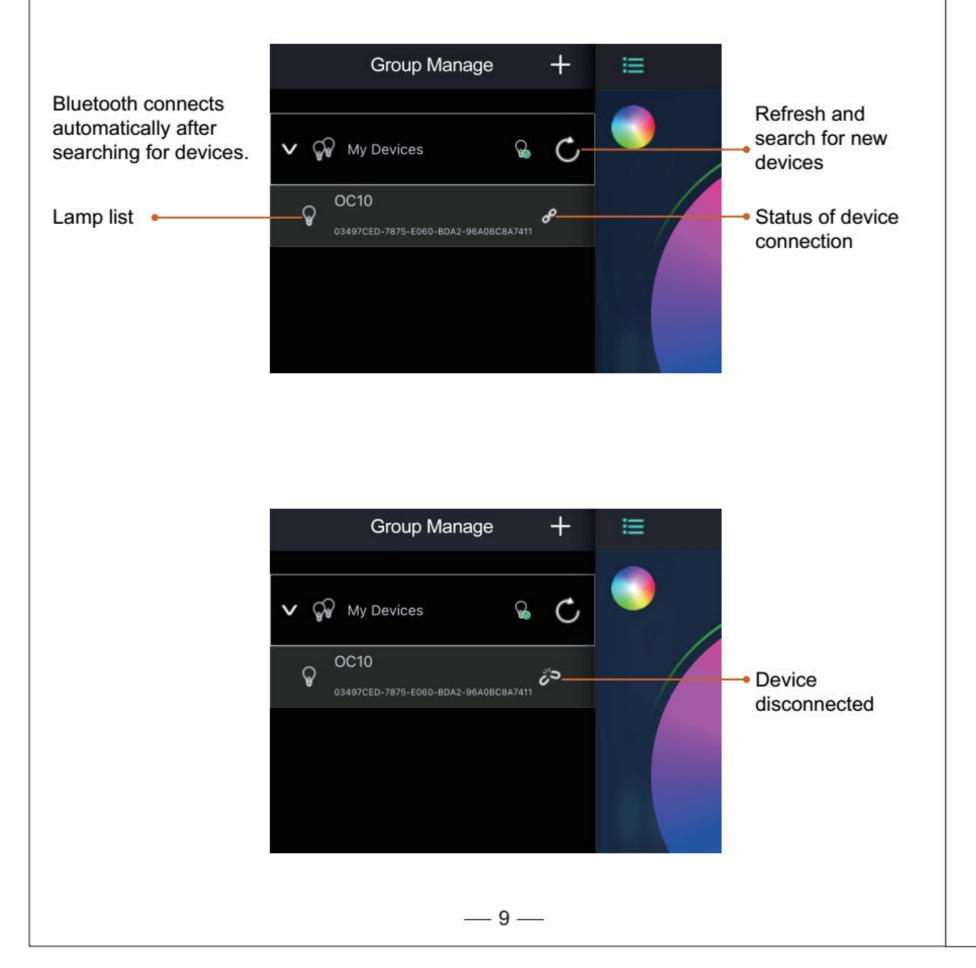
Corner Floor Lamp User Manual

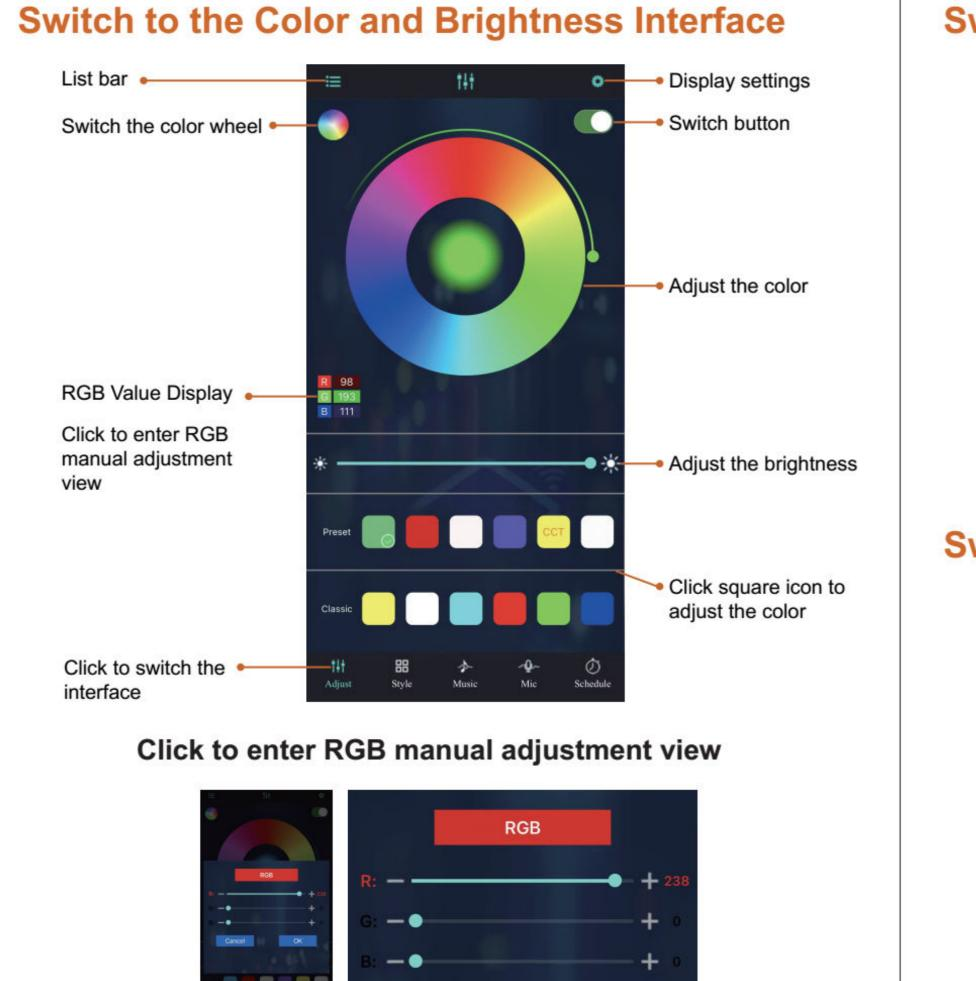




App Instructions

Enter the APP interface and open the upper right corner Settings to view Guide. You'll have all the instructions here. Click to show the lamp list, then view the lamp list.

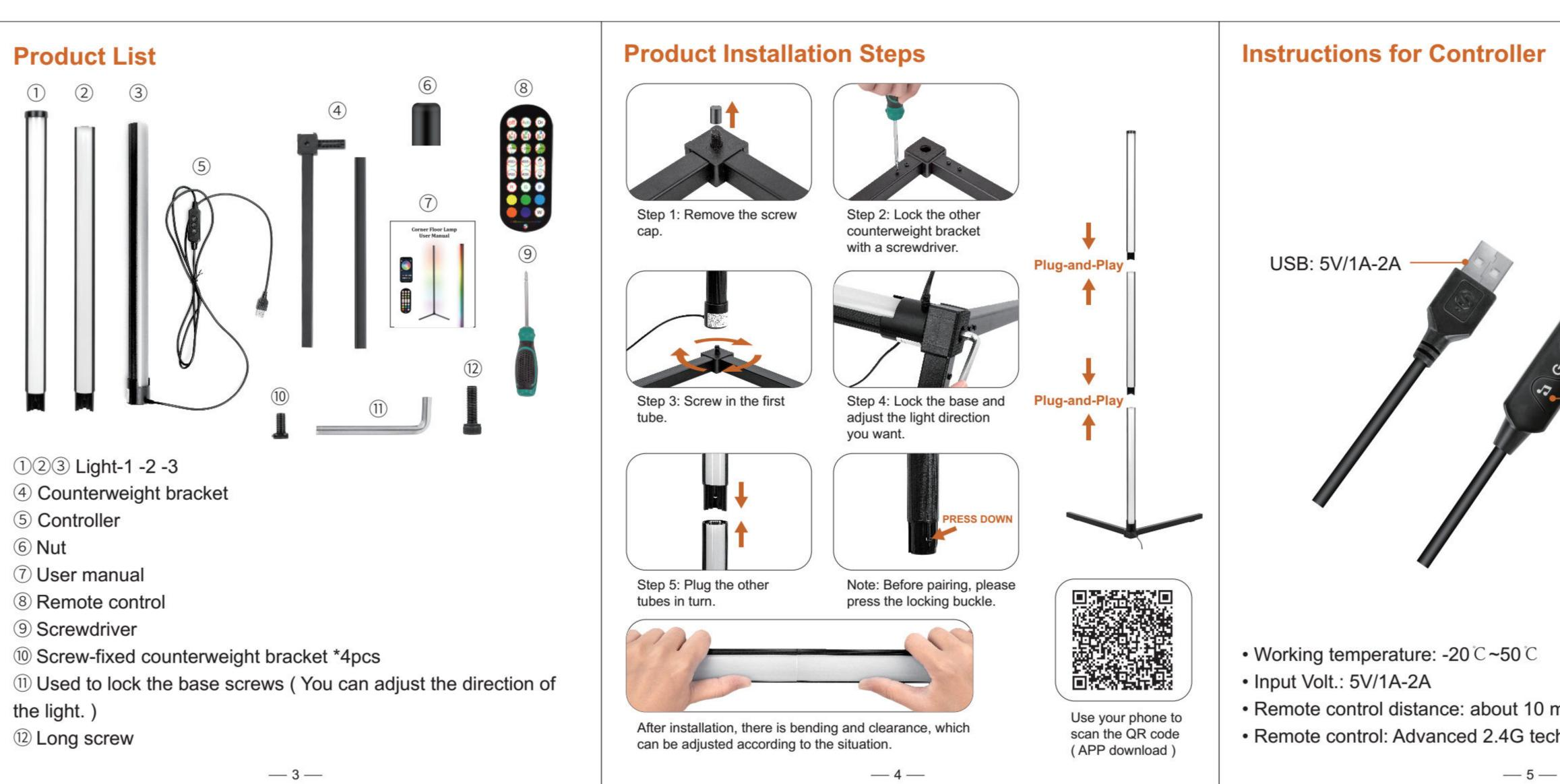




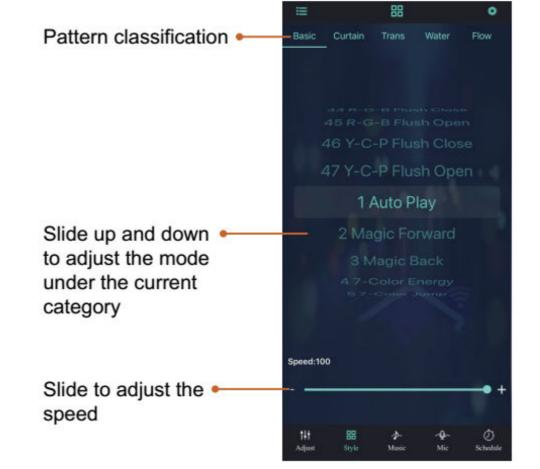
OK

—10—

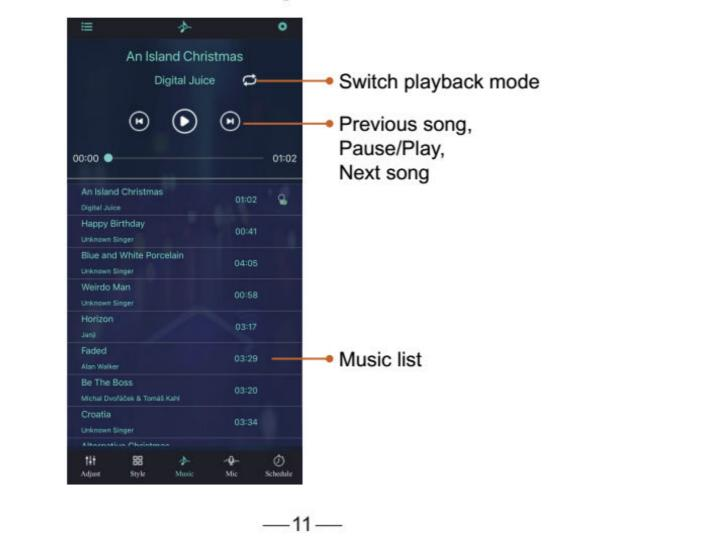
尺寸:80*100mm

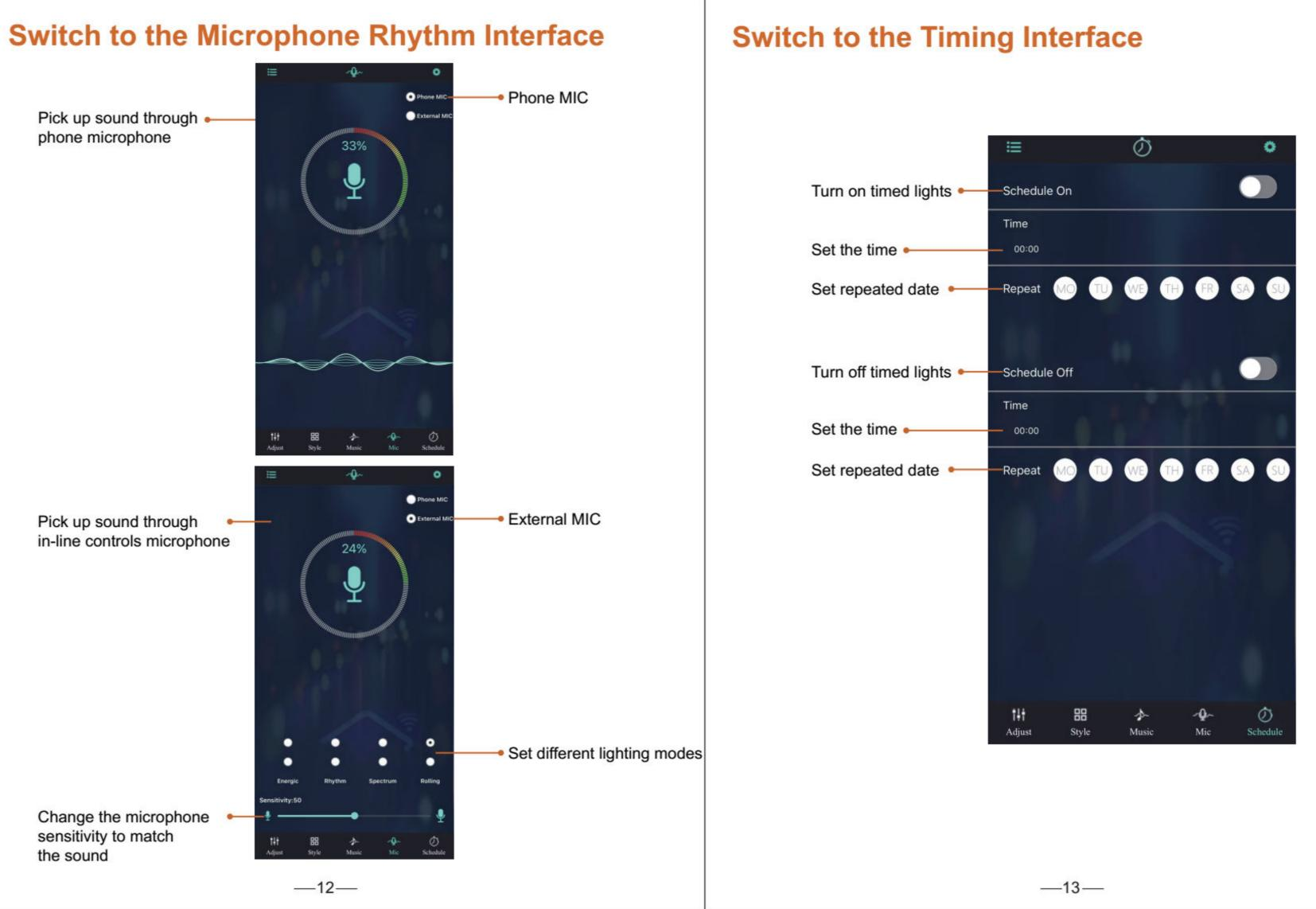


Switch to the Mode Interface



Switch to the Music Rhythm Interface







 Remote control distance: about 10 meters Remote control: Advanced 2.4G technology

— 5 —

Instructions for Remote Control

The remote control has 24 buttons

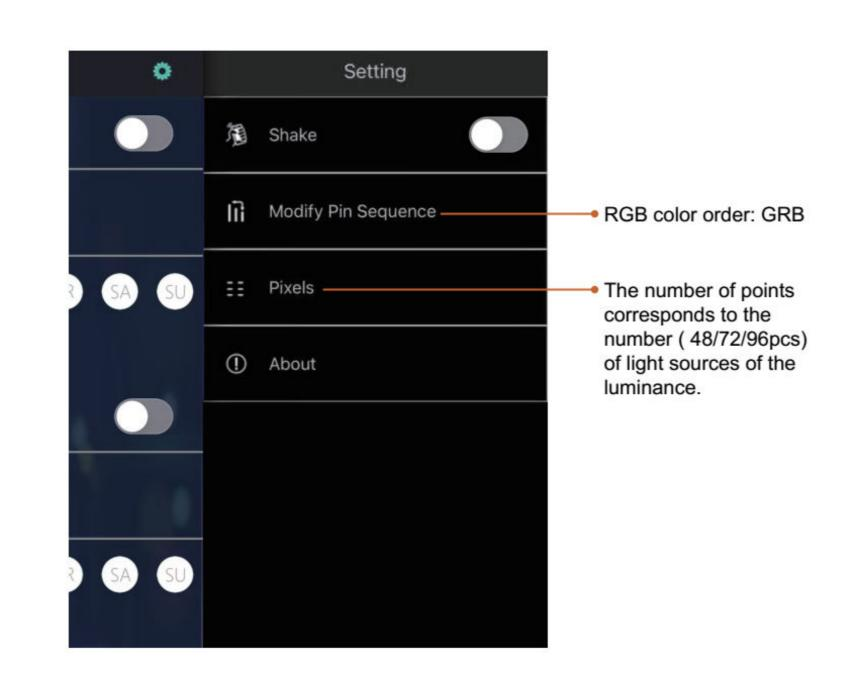


NOTE:

1. If the remote control is out of control, please check whether it is locked or check its battery. 2.Remove the plastic film before use.

Plastic Film

Switch to the Setting Interface



*Do not change the settings at will.

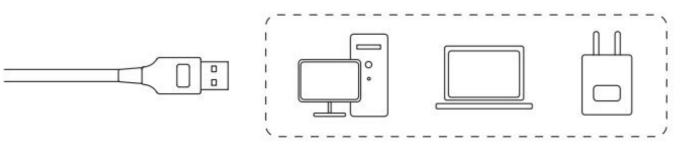
1.Please do not change the "Modify Pin Sequence", otherwise the corresponding color will be changed. For example, choosing blue shows red.

2. The change of the number of points will affect the dynamic effect of the light.

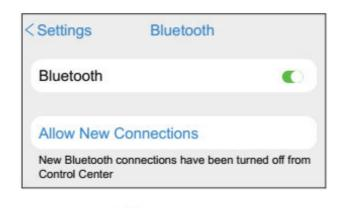
Android and iOS systems can download the APP by scanning the QR code. Open the browser or other tools with " scan QR code" function, scan the QR code as below. Scan the QR code to download the duoCo StripX APP



Bluetooth Connection 1.Connect the floor lamp to the power supply.



2.Turn on Bluetooth function on cellphone, then click duoCo StripX icon to enter the APP.



Common Problems

APP cannot connect to the Bluetooth. ——Check whether the power supply is normal. ——Check whether the Bluetooth is turned on. ——Check whether there are other cellphones connected, only support one to one connections, not many to many. ——Please check the APP Bluetooth setting if the cellphone is APP will automatically connect. reopen.

——Exit the APP, restart the cellphone, power on the strip light, reopen the APP, then it will automatically connect.

*DO NOT IMMERSE IT IN FIRE. *CHILDREN UNDER THE AGE OF 16 SHOULD USE THIS PRODUCT UNDER ADULT SUPERVISION.

APP Download and Bluetooth Connection



3.For iOS system device: After entering the APP, the cellphone

— 7 —

- connected to the device. If connect, exit the APP and reopen it, the
- ——Normal operation but can not connect, please exit the APP and

will automatically pop up whether to enable the Bluetooth function of this device, please click "OK".



For Android system device: After entering the APP, and then the cellphone will pop up to whether allow to find and connect nearby devices, please click "Allow".



NOTE:

This product uses USB 5V/1A-2A cable and it can be conveniently, safely, and stably connected to any USB port power supply.



Happy?

Thank you for choosing our products! We sincerely hope it will be your new-found happiness.

If you are fully satisfied with your using experience, could you please kindly share to your friends?

We also engage with our fans to learn how we can do better by offering free pre-release products. If you are interested, do not hesitate to follow us on

Website: https://www.riyo.com/en/

Not Happy?

If you have any questions, concerns or just not satisfied with any regards, feel to contact us by e-mail at:



C Tel: (USA) 1-626-701-7623 (UK) 07845854035

Address: 3rd FI, Bldg E, Guanghao Ind., No. 23, Yunfeng Rd, Dalang St., Longhua Dist., Shenzhen City, Guangdong Prov., China

—15—

—16—

80 mm

FCC Warnning:

This equipment has been tested and found to comply with the limits for a Class B digital device, pursuant to part 15 of the FCC Rules. These limits are designed to provide reasonable protection againstharmful interference in a residential installation. This equipment generates, uses and can radiateradio frequency energy and, if not installed and used in accordance with the instructions, maycause harmful interference to radio communications. However, there is no guarantee thatinterference will not occur in a particular installation. If this equipment does cause harmfulinterference to radio or television reception, which can be determined by turning the equipmentoff and on, the user is encouraged to try to correct the interference by one or more of thefollowing measures:

- Reorient or relocate the receiving antenna.
- Increase the separation between the equipment and receiver.
- Connect the equipment into an outlet on a circuit different from that to which the receiver is connected.
- Consult the dealer or an experienced radio/TV technician for help.

Caution: Any changes or modifications to this device not explicitly approved by manufacturer could void your authority to operate this equipment.

This device complies with part 15 of the FCC Rules. Operation is subject to the following two conditions:

(1)This device may not cause harmful interference, and (2) this device must accept any interference received, including interference that may cause undesired operation.

This equipment complies with FCC radiation exposure limits set forth for an uncontrolled environment. This equipment should be installed and operated with minimum distance 0cm between the radiator and your body.

ISED Statement

- English: This device complies with Industry Canada license-exempt RSS standard(s). Operation is subject to the following two conditions: (1) This device may not cause interference, a nd (2) This device must accept any interference, including interference that may cause undesired operation of the device.

The digital apparatus complies with Canadian CAN ICES-3 (B)/NMB-3(B).

French: Le présentappareilestconforme aux CNR d'Industrie Canada applicables aux appareils radio exempts de licence. L'exploitationestautorisée aux deux conditions suivantes: (1) l'appareil ne doit pas produire de brouillage, et (2) l'utilisateur de l'appareildoit accepter tout brouillageradi oélectriquesubi, mêmesi le brouillageest susceptible d'encompromettre le fonctionnement.
l'appareil numérique du ciem conforme canadien peut - 3 (b) / nmb - 3 (b).

This device meets the exemption from the routine evaluation limits in section 2.5 of RSS 102 and compliance with RSS 102 RF exposure, users can obtain Canadian information on RF exposure and compliance.

cet appareil est conforme à l'exemption des limites d'évaluation courante dans la section 2.5 du cnr - 102 et conformité avec rss 102 de l'exposition aux rf, les utilisateurs peuvent obtenir des données canadiennes sur l'exposition aux champs rf et la conformité.

This equipment complies with Canada radiation exposure limits set forth for an uncontrolled environment.

This equipment should be installed and operated with minimum distance 0cm between the radiator & your body.

Cet équipement est conforme Canada limites d'exposition aux radiations dans un environnement non contrôlé.

Cet équipement doit être installé et utilisé avec une distance minimale de 0 cm entre le radiateur et votre corps.