## **TEST SETUP PHOTOGRAPHS**





**Conducted Emissions Side View-Adapter 1** 




## **Conducted Emissions Front View-Adapter 2**




**Conducted Emissions Side View-Adapter 2** 



Radiated Emission 9k-30MHz Parallel View-Adapter 1




Radiated Emission 9k-30MHz Perpendicular View- Adapter 1



Radiated Emission 9k-30MHz Ground-parallel View- Adapter 1




Radiated Emission 30M-1GHz View- Adapter 1




Radiated Emission 9k-30MHz Parallel View- Adapter 2




Radiated Emission 9k-30MHz Perpendicular View- Adapter 2



Radiated Emission 9k-30MHz Ground-parallel View- Adapter 2



Radiated Emission 30M-1GHz View- Adapter 2



**Radiated Emission 1-18GHz View** 



Radiated Emission 18-25GHz View

