

● 将耳机从包装盒里拿出来佩戴好 《 长按电源键, 听到提示音则开机成功



3 打开手机蓝牙功能,在配对页面上,搜索设备: iKF-R2, 点击并完成配对

△ 首次配对连接成功后,耳机每次开机会自动连接上一部 有连接记录的手机, 无需重复配对

注: 如有必要, 请关闭耳机后重复上述步骤重新连接

开机: 【长按】电源键3秒, 听到提示音则开机成功 关机: 【长按】电源键3秒, 听到提示音则关机成功

音量键:【单击】">"音量增加 音量键:【单击】"<"音量减小

音量键:【长按】">"下一曲 音量键:【长按】"<"上一曲 电源键: 【单击】暂停/播放音频(均无提示音)

电源键:【单击】接听电话 电源键:【单击】挂断电话 电源键:【长按】拒接电话

开启语音助手: 【双击】电源键,唤起手机自带的语音助手功能 关闭语音助手: 【双击】电源键, 关闭语音助手

关机状态下, 【长按】"电源键"5秒后进入重新配对状态

开启游戏模式: 【三击】电源键, 听到三下提示音则成功进

入游戏模式 关闭游戏模式: 【三击】电源键, 听到一下提示音则成功退 出游戏模式

充电时:指示灯常亮

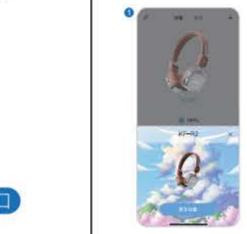
充满时: 指示灯熄灭 充电时长:约2小时

产品充电注意事项

₫ 建议使用Type-C充电线接5V─2A手机充电器给产品进行充电 ② 若没有对应充电参数的手机充电器,亦可使用其他参数如:9V=2A

或 5V = 4.5A 等规格手机快充头对产品进行充电。 ③ 此处需注意手机充电头功率≤24W(如9V==2A 功率18W),超过此功率 容易充坏电池

▲ 不要使用车充、座充、USB墙充、USB排插、快充充电宝对产品进行 有线充电, 因输出功率较高且不稳定, 极容易出现产品无法充电、 及产品耗电异常快(续航变短)、甚至信号不稳定等情况。



iKF APP配对连接操作

ndroid(安卓)系统连接操

S(苹果)系统连接操作

2、进入iKF APP连接操作

、 ◆ APP页面弹出对应型号弹窗。连接即可

② APP首页点击右上角 "⇔"添加设备

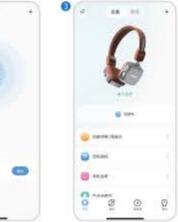
3 自动搜索设备后,点击"连接"即可。

、需先在本地手机蓝牙完成手动连接耳机配对

3. ① APP页面弹出对应型号弹窗,连接即可

1、保证耳机处于开机状态且手机蓝牙开启,APP打开至运行页面

② APP首页点击右上角 "S"添加设备 ③ 自动搜索设备后,点击"连接"即可。



搜索 "APP桌面弹窗" *iKF APP需要手机系统Android6.1和iOS12及以上系统版本

请扫描二维码关注官方公众号

酒弹窗设置(安卓手机支持,ios手机不支

需要在本地手机打开对应权限

以小米手机为例: 步骤一: 打开"设置"-"应用设置"-"应用管理"

①请扫描二维码关注官方公众号搜索 "APP桌面弹窗"

步骤二:打开"应用管理"找到iKF APP 步骤三: 打开"自启动" 步骤四: 打开"省电策略", 选中"无限制"

位置权限 步骤五: 打开"权限管理" 4、退出APP后台 步骤六: 开启的"后台弹出界面", 选中"始终允许" 5、打开APP,进入搜索页面 步骤七: 打开"定位", 选中"始终允许" 6、打开耳机并取出 不同品牌的安卓手机操作步骤亦有不同: 7、未解决请扫描二维码重新安装软件

获取不同品牌详细的操作步骤 ②找到APP页面"我的-使用帮助"下获取不同品牌详细 的操作步骤

如若操作失败,请前往APP"我的-设置-APP后台运行设 置"进行步骤操作



IKF-APP客户端

APP存在兼顾不同手机系统所计算的差值问题以及耳机电池老化的

关于APP连接的注意事项

1、确认手机是否开启蓝牙和GPS(定位)

APP弹窗慢或有时不弹窗可能是以下原因:

3、弹窗速度慢和手机性能也有一定关系

iKF APP设置权限把蓝牙的选项打开即可。

硬件问题,请以实际耳机使用的为准。

牙连接是分开的信号),那就不会再弹窗了。

号轮流匹配),弹窗就会有点延缓,时间不固定。

2、前往手机的应用设置,找到APP的权限设置将定位权限设置为允i

3、打开APP、添加耳机、看到顶部允许定位权限提示、点击允许获取

1、若APP已有连接记录,且APP已回连耳机(手机蓝牙连接和APP蓝

2、如果没有连接记录, APP搜索iKF存在轮循检索(和周围其他iKF信

手机连接上蓝牙打开APP后不用去点击添加耳机。直接在APP主界面

等待弹窗弹出即可, 如无法弹出弹窗, 可以去手机设置里面, 找到

APP搜不到解决方法

什么我的耳机开机连接后没有声音

1、出现这种情况时, 先对产品进行重新开机, 一般重新连接后可 恢复正常, (程序未能正常被激活工作)。

2、确保手机蓝牙设置里的音频功能勾选,均已显示勾选完成情况。 B、确保播放音频的APP已调整设置为由蓝牙设备发出音频声音。



蓝牙版本: 5.4 输入电流: 300mA 电池容量: 400mAh

充电时间:约2小时 支持协议: HSP/HFP/A2DP/AVRCP

售后服务与支持保修期 指导说明书、精美包装盒 自用户签收日起12个月内

2、回顾耳机是否有机械损坏(摔坏、进水、挤压等),若无以上 行为,可联系客服帮助您进行售后流程并处理。

属于无线信号传输,就跟wifi网络一样,偶尔的不稳定属于正 1、产品上有电源键、音量键,均为物理按键,需正确按下并回弹 后,产品方可响应,若首次操作不成功,建议重新进行一遍操

2、回顾耳机是否有机械损坏(摔坏、进水、挤压等),若无以上 行为,可联系客服帮助您进行售后流程并处理。

用连接PC电脑或者使用有线连接等

1、包装内配置了一条3.5mm的AUX音频线,将耳机关机,并且使 佩戴角度调整至最佳情况。 用AUX音频线插入连接耳机与PC电脑、笔记本、或者其他设备, 可将耳机作为有线耳机使用。 iKF小K小姐姐温馨提醒:

2、PC电脑或者笔记本等设备拥有蓝牙功能情况下,也可以使用蓝 若您收到的iKF-R2 有任何使用上的疑虑或者 问题, 请第一时间联系我们, 我们将竭诚为

牙方式连接耳机。

产品名称: iKF-R2 头戴式复古耳机

蓝牙连接名:iKF-R2 输入电压: DC 5V 充电接口: Type-C

极大程度上避免故障的出现。 主:此方式可有效延长产品使用的寿命及极大程度上避免故障的出现。 包装明细:头戴式蓝牙耳机本体、Type-C充电线、AUX音频线、

使用头戴耳机时请留意以下信号等注意事项: 1、确保耳机有电的情况下,长按电源键开机 ● 日常耳机与手机之间,确保两者距离不要超过10-20米,以及其

常现象。可能此时信号传输受到了部分环境的干扰, 请稍等片 刻或者换一下位置即可解决。 3 关于头戴耳机的隔音、是否漏音问题与佩戴方法有很大的关系。 避免耳机包耳海绵部分没有完全封闭在耳朵,您可以根据实际

使用的舒适性,及时调整耳机的佩戴角度和包耳程度。 4 头戴耳机将音量调至最大, 出现部分的音频漏音情况实属正常, 若您想要更私密的隔音环境,建议将音量调低到正常情况以及

请勿佩戴耳机洗澡/淋雨,或将产品泡入水中,以及异常

温度情况等极端环境下使用,且每次正常使用后,建议

用干布、纸巾等工具擦干耳机上的汗水、雨水、污渍后,

再进行静置存放,此方式可有效延长耳机使用的寿命及

[用心研发的好产品,深怕用户们误解它,IKF-R2 也不想被大家所怪罪]

中不能有太多干扰性强的障碍物(比如腔体),避免影响蓝牙

2 日常使用过程中, 若有偶尔断连问题属于正常现象, 毕竟蓝牙

信号传输出现断连卡顿问题。

您处理问题。愿通过我们的努力可以让您用

上一个优秀的音频产品。

产品日常维护

4、因不可抗力造成的故障或损坏; 5、已超三包有效期;

6、产品附带配件,包含:产品赠品、充电线。物理按键、 7、不符合《iKF蓝牙耳机性能故障表》所罗列性能故障的情况;

接触尖锐物体等人为导致的损坏:

、因自行拆卸造成损坏的;

iKF蓝牙耳机三包凭证

若需售后服务,请联系iKF旗舰店客服

运营地址: 东莞市南城区隆溪路南信产业国际D栋315-317

在产品保修期内,凡属产品本身质量引起的故障,请用户凭此

1、因日常使用造成的正常磨损脏污如: 刮痕, 因接触化学试剂、

保修卡和购物凭证与经销商取得联系以享受免费维修。

3、因进水或跌落、挤压而造成的故障等机械损坏;

品牌商: 东莞市欧木科技有限公司

网 址: http://www.ikeepfun.com

微信公众号: iKF官方(iKFchina)

8、因其他非正常使用导致本产品及配件产生《iKF蓝牙耳机性能故 障表》所罗列的性能故障。

能故障表》所列性能故障的情况、经由iKF售后服务中心检测确

定,依据你的选择,免费办理退货或者维修服务。

iKF蓝牙耳机焦后服务承诺、严格依据《中国人民共和国消费者权益 、请勿以任何理由拆除或维修改装耳机,否则可能会导致产品起火 保护法》、《中华人民共和国产品质量法》实行售后三包服务,服 务内容如下:在三包有效期内,你可依照本规定享受修理、更换、退 货的权利,修理、更换、退货应当凭发票办理。 1.自你签收日起7日,iKF蓝牙耳机出现《iKF蓝牙耳机商品性能故障 表》所列性能故障的情况,经由iKF售后服务中心检测确定,依据你

的选择,免费办理退货和更换服务。 2.自你签收日起15日内, iKF蓝牙耳机出现《iKF蓝牙耳机商品性

1、使用产品前请仔细阅读本使用说明书并请妥善保管。

2、首次使用,请先将本产品充满电。 3、若产品需超过1个月不用,请对其充满电后,再妥善静置存放,期 间建议每一个月都对其充满电,可极大有效延长产品的使用寿命, 否则产品内的电池会因自身的特性持续性的自放电, 过度放电会 导致产品彻底损坏,无法继续使用,亦不属于质保范围。

、必须洗择正规厂家生产经过国家CCC认证的充电器对产品进行充电。

1.蓝牙耳机听不到声音

3.无法为蓝牙耳机充电

蓝牙耳机 2.通话过程中,对方听不到声音

3.自你签收日起12个月内,IKF蓝牙耳机出现《IKF蓝牙耳机商品性能故

障表》所列性能故障的情况,经由iKF售后服务中心检测确定,依据你

、若手机无法搜索蓝牙耳机、请确认蓝牙耳机是否处于开机等待配对 的状态, 若长时间未成功配对或者链接, 蓝牙耳机配对功能将关闭 (关机),需重开机蓝牙耳机并处于配对状态中,若手机程序出错。 请重开机手机, 若蓝牙耳机程序出错, 请重开机蓝牙耳机。

的选择,免费进行维修。

蓝牙耳机性能故障表

名称 故障

电子击穿甚至彻底损坏本产品,而该行为损坏产品与我司无关, 后果将由买家自行承担。 、请勿将设备置于温度0℃以下或45°C以上的环境中。

请避免靠近儿童或动物的眼睛使用设备指示灯。 4、请勿在雷暴天气下使用该设备,雷暴可导致设备工作不正常,并

5、请勿用油及其他挥发性化学液体擦拭本产品表面。但可采用酒精 日常清理保养产品。

6、请勿将设备接触液体弄湿。

哥微信公众号





Official package including Headphone*1 Audio line*1 Charging cable*1 User manual*1

Before use

manufacturer.

Important Safety Instructions Read these instructions.

- Keep these instructions. Heed all warnings.
- Follow all instructions. Do not use this apparatus near water.
- Clean only with a dry cloth. Only use attachments/accessories specified by the

Thank you for using the iKF-R2. We hope you will enjoy it!

WARNINGS/CAUTIONS Do NOT use the headphones at a high volume for any

operate normally, or has been dropped.

extended period. To avoid hearing damage, use your headphones at a comfortable, moderate volume level.

8. Refer all servicing to qualified personnel. Servicing is

such as power-supply cord or plug is damaged, liquid has

been spilled or objects have fallen into the apparatus, the

apparatus has been exposed to rain or moisture, does not

- Turn the volume down on your device before placing the

headphones on your ears, then turn the volume up gradually until you reach a comfortable listening level.

 Do NOT use your headphones while driving for phone calls or any other purpose. Do NOT use the headphones with noise canceling on at any time the inability to hear surrounding sounds may

present a danger to yourself or others, e.g., while riding a bicycle or walking in or near traffic, a construction site or railroad, etc., and follow applicable laws regarding headphone use.

can hear surrounding sounds, including alarms and warning

- Remove the headphones, or use the headphones with · Do NOT make unauthorized alterations to this product. noise cancelling off and adjust your volume, to ensure you Use this product only with an agency-approved power

 Be aware of how sounds that you rely on as reminders required when the apparatus has been damaged in anyway, or warnings may vary in character when using the Do NOT use the headphones if they emit any loud

> contact iKF customer service. Remove headphones immediately if you experience a warming sensation or loss of audio.

unusual noise. If this happens, turn the headphones off and

· Do NOT use mobile phone adapters to connect headphones to airplane seat jacks, as this could result in injury or property damage due to overheating. Do NOT use the headphones as aviation communication

headsets. Contains small parts which may be a choking hazard. Not suitable for children under age 3. This product contains magnetic material. Consult your physician on whether this might affect your implantable

medical device. To reduce the risk of fire or electrical shock, do NOT expose this product to rain, liquids or moisture. Do NOT expose this product to dripping or splashing, and do not place objects filled with liquids, such as vases, on or near the product.

supply that meets local regulatory requirements

(e.g., UL, CSA, VDE, CCC).

If the battery leaks, do not allow the liquid to come in contact with the skin or eyes. If contact is made, seek medical advice.

Website: http://ikf.net.cn

Email: supportikf@163.com

 Do not expose products containing batteries to excessive heat (e.g. from storage in direct sunlight, fire or the like). Do NOT wear the headphones while charging. The headphones do not play audio while charging

For assistance with this product, please contact our customer

Company: Dongguan Oumu Technology Co., Ltd.

service at the website where you purchased the product, leave a message or email us, we will answer as soon as possible.

Address: Room 315-318, Building D, Nanxin Industry International,

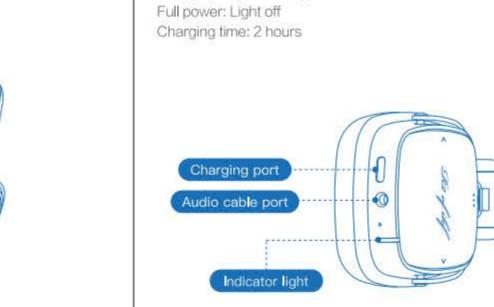
Nancheng District, Dongguan City, Guangdong Province, China



Specifications Model: iKF-R2

Bluetooth version: 5.4 Power input: DC 5V Input parameters: 300mA Charging interface: TYPE- C USB Battery capacity: 400mAh Charging time: about 2 hours Supporting agreement: HSP/HFP/A2DP/AVRCP

Charging Your Headset For the first time use, please fully charge the product.

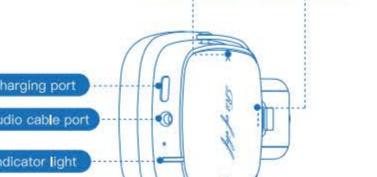


Charging: Light is always on

Warnings

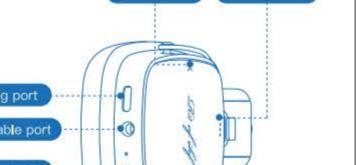
When charging the headset, to avoid damage to the battery, it is recommended to use a 5V/2A charging head to charge. The power of the charging head should not exceed 24W. Avoid using car charger/fast charging power bank or charging head with unknown power for charging, there may be situations where charging cannot be performed or the power consumption is too fast and the signal is poor.

How to use



Turn on and Turn off

hear the prompt that it is turned on; hear the prompt that it is turned off;



Turn on: Long press the power button 3 seconds and Turn off: Long press the power button 3 seconds and

How to connect

Long press the power button 3S and hear the prompt that it is turned on;

search for "iKF-R2", click to connect; After the first pairing and connection is successful, the headset will automatically connect to the last mobile phone with a connection record every time it is turned on, and

there is no need to repeat pairing.



Long press the power button Open the Bluetooth interface of the mobile phone,

Long press the ">" button Skip track forward

Voice Assistant Double- tap the power button to activate the built- in voice assistant function on your phone. Double- tap the power button to turn off and close the voice

Long press the "<" button Skip track backward

urn on /Turn off game mode

which means that the game mode is turned on. Triple- tap the power button and hear 1 beep indicating, which means that the game mode is turned off.

Reconnect/Rese

iKF APP connection

Incoming telegram: Reject

Volume up Tap the ">" button Volume down Tap the "<" button

Answer/ Hang up

Play/Pause

assistant function on your phone.

Triple- tap the power button and hear 3 beeps indicating,

In the shutdown state, press and hold the "power button" for 5S to force the headset to enter the pairing state,re-search and connect.

Android phone connection 4. Please fully charge the Headphone once a month. If the The headphone is turned on and the Bluetooth of the mobile phone is turned on, and the APP is running on the page Headphones may be damaged.

On the home page of the APP, click "g" in the upper right comer to add a device volume of the headphones. 3 After automatically searching for the device, click "Connect".

Need to manually connect the headset on the iOS device Bluetooth page

3. APP page pop- up window pops up the model, just connect On the home page of the APP, click " g " in the upper right 3 After automatically searching for the device, click "Connect".

2. Open the iKF APP page

comer to add a device

 Make sure the headset and the connected device are within a valid connection range and there are not too many obstacles that interfere with the signal; 2. It is normal for the headset to be disconnected occasionally. Just like WiFi, occasionally the connection is

unstable. It may be due to interference in signal transmission. Please wait a moment or change the location to resolve;

3. When the headset cannot be connected to the device, please check whether the headset has power or is connected to other devices;

Headphone isnot used for a long time, the battery of the 5. The sound insulation and sound leakage of headphones are related to the way of wearing the headphones and the

You can adjust the wearing angle and degree of ear wrapping of the headphones in time according to the actual comfort of use. Please close the ear/head foam part of the appearance of the product; headphone as much as possible.

charge the headset. 7. Do not wear the product for bathing, or use it in the rain, and do not soak the product in water. After each normal use, it is recommended to dry the sweat or stains

6. Please use a standard- compliant charging head to

on the headphone with a dry cloth, paper towel, etc., and then store it.

Limited warranty

Warranty period: 1 year from the date of product receipt

During the warranty period of the product, due to the quality of the product itself, please contact us with the warranty card and shopping records to receive a return authorization / free maintenance and shipping instructions.

Fault Table

Unable to charge Bluetooth headset

The other side cannot hear the voice during the call;

Unauthorized maintenance, misuse, collision, neglect, abuse, accident, alteration, or damage or alteration of the

The following conditions will not provide free repair

. Bluetooth headset cannot hear sound;

The product exceeds the warranty period specified by the company; Damage caused by self- disassembly;

Failures caused by accidents such as water ingress or falling, squeezing, etc; Normal wear and dirt caused by use, such as scratches, damage caused by contact with chemical reagents,

contact with sharp objects, etc; 6. Outer packaging and accessories, gifts, services other than the products promised by the sales staff, and additional configurations and gifts;

Improper storage: If the product is exposed to abnormal humidity and temperature for a long time, the performance is damaged; Failure or damage caused by force majeure;

Made in China

Focus on interesting

musical products

FCC Statement

This device complies with part 15 of the FCC rules. Operation is subject to the following two conditions: (1) this device may not cause harmful interference, and (2) this device must accept any interference received, including interference that may cause undesired operation.

Changes or modifications not expressly approved by the party responsible for compliance could void the user's authority to operate the equipment.

NOTE: This equipment has been tested and found to comply with the limits for a Class B digital device, pursuant to part 15 of the FCC Rules. These limits are designed to provide reasonable protection against harmful interference in a residential installation. This equipment generates uses and can radiate radio frequency energy and, if not installed and used in accordance with the instructions, may cause harmful interference to radio communications. However, there is no guarantee that interference will not occur in a particular installation. If this equipment does cause harmful interference to radio or television reception, which can be determined by turning the equipment off and on, the user is encouraged to try to correct the interference by one or more of the following measures:

- Reorient or relocate the receiving antenna.
- Increase the separation between the equipment and receiver.
- Connect the equipment into an outlet on a circuit different from that to which the receiver is connected.
- Consult the dealer or an experienced radio/TV technician for help.

The device has been evaluated to meet general RF exposure requirement. The device can be used in portable exposure condition without restriction.