

FIGURE 13
HOI CROSS PRO (CT1063-400US)
COVER REMOVE




FIGURE 14
HOI CROSS PRO (CT1063-400US)
POWER BOARD FRONT




FIGURE 15
HOI CROSS PRO (CT1063-400US)
POWER BOARD BACK




FIGURE 16
HOI CROSS PRO (CT1063-400US)
PANEL COVER REMOVE1




FIGURE 17
HOI CROSS PRO (CT1063-400US)
RF SINGLE MODULE (ICT-M) FRONT



FIGURE 18
HOI CROSS PRO (CT1063-400US)
RF SINGLE MODULE (ICT-M) BACK




FIGURE 19
HOI CROSS PRO (CT1063-400US)
RF SINGLE MODULE (ICT-M) LABEL



FIGURE 20
HOI CROSS PRO (CT1063-400US)
RF SINGLE MODULE (ICT-M) SHIELDED REMOVED



FIGURE 21
HOI CROSS PRO (CT1063-400US)
RF SINGLE MODULE (GEM3NFC) FRONT




FIGURE 22
HOI CROSS PRO (CT1063-400US)
RF SINGLE MODULE (GEM3NFC) BACK



FIGURE 23
HOI CROSS PRO (CT1063-400US)
RF SINGLE MODULE (GEM3NFC) LABEL



FIGURE 26
HOI CROSS PRO (CT1063-400US)
PANEL BOARD1 FRONT
RF MODULE (WLT5283M) ON BOARD1




FIGURE 27
HOI CROSS PRO (CT1063-400US)
PANEL BOARD1 BACK




FIGURE 28
HOI CROSS PRO (CT1063-400US)
CRYSTAL ON BOARD1




FIGURE 29
HOI CROSS PRO (CT1063-400US)
CHIP & CRYSTAL & ANTENNA




FIGURE 30
HOI CROSS PRO (CT1063-400US)
PANEL BOARD2 FRONT




FIGURE 31
HOI CROSS PRO (CT1063-400US)
PANEL BOARD2 BACK




FIGURE 32
HOI CROSS PRO (CT1063-400US)
PANEL BOARD3 FRONT




FIGURE 33
HOI CROSS PRO (CT1063-400US)
PANEL BOARD3 BACK




FIGURE 34
HOI CROSS PRO (CT1063-400US)
PANEL BOARD3 SHIELDED REMOVE




FIGURE 35
HOI CROSS PRO (CT1063-400US)
CRYSTAL ON BOARD3




FIGURE 36
HOI CROSS PRO (CT1063-400US)
RF MODULE (SKI.WB688BS.3) ON BOARD3




FIGURE 37
HOI CROSS PRO (CT1063-400US)
ANTENNA PORT OF RF MODULE (SKI.WB688BS.3)




FIGURE 38
HOI CROSS PRO (CT1063-400US)
ANTENNA LOCATION



FIGURE 39
HOI CROSS PRO (CT1063-400US)
PANEL COVER REMOVE2



FIGURE 40
HOI CROSS PRO (CT1063-400US)
ANTENNA OF RF MODULE (SKI.WB688BS.3)




FIGURE 41
HOI CROSS PRO (CT1063-400US)
ANTENNA FRONT



FIGURE 42
HOI CROSS PRO (CT1063-400US)
ANTENNA BACK




FIGURE 43
HOI CROSS PRO (CT1063-400US)
PANEL DISPLAY FRONT



FIGURE 44
HOI CROSS PRO (CT1063-400US)
PANEL DISPLAY BACK




FIGURE 45
HOI TOUR+ (EM1060-400US)
COVER REMOVE



FIGURE 46
HOI TOUR+ (EM1060-400US)
POWER BOARD FRONT




FIGURE 47
HOI TOUR+ (EM1060-400US)
POWER BOARD BACK




FIGURE 48
HOI TOUR+ (EM1060-400US)
PANEL COVER REMOVE




FIGURE 49
HOI TOUR+ (EM1060-400US)
RF SINGLE MODULE (ICT-M) FRONT




FIGURE 50
HOI TOUR+ (EM1060-400US)
RF SINGLE MODULE (ICT-M) BACK




FIGURE 51
HOI TOUR+ (EM1060-400US)
RF SINGLE MODULE (ICT-M) LABEL



FIGURE 52
HOITOUR+ (EM1060-400US)
RF SINGLE MODULE (ICT-M) SHIELDED REMOVED



FIGURE 53
HOI TOUR+ (EM1060-400US)
RF SINGLE MODULE (GEM3NFC) FRONT




FIGURE 54
HOI TOUR+ (EM1060-400US)
RF SINGLE MODULE (GEM3NFC) BACK



FIGURE 55
HOI TOUR+ (EM1060-400US)
RF SINGLE MODULE (GEM3NFC) LABEL



FIGURE 56
HOI TOUR+ (EM1060-400US)
RF SINGLE MODULE (GEM3NFC) SHIELDED1 REMOVE




FIGURE 57
HOI TOUR+ (EM1060-400US)
RF SINGLE MODULE (GEM3NFC) SHIELDED2 REMOVE




FIGURE 58
HOI TOUR+ (EM1060-400US)
PANEL BOARD1 FRONT
RF MODULE (WLT5283M) ON BOARD1




FIGURE 59
HOI TOUR+ (EM1060-400US)
PANEL BOARD1 BACK




FIGURE 60
HOI TOUR+ (EM1060-400US)
CRYSTAL ON BOARD




FIGURE 61
HOI TOUR+ (EM1060-400US)
CHIP & CRYSTAL & ANTENNA




FIGURE 62
HOI TOUR+ (EM1060-400US)
PANEL BOARD2 FRONT




FIGURE 63
HOI TOUR+ (EM1060-400US)
PANEL BOARD2 BACK




FIGURE 64
HOI TOUR+ (EM1060-400US)
PANEL BOARD3 FRONT




FIGURE 65
HOI TOUR+ (EM1060-400US)
PANEL BOARD3 BACK




FIGURE 66
HOI TOUR+ (EM1060-400US)
PANEL BOARD3 SHIELDED REMOVE




FIGURE 67
HOI TOUR+ (EM1060-400US)
CRYSTAL ON BOARD3



FIGURE 68
HOI TOUR+ (EM1060-400US)
RF MODULE (SKI.WB688BS.3) ON BOARD3




FIGURE 69
HOI TOUR+ (EM1060-400US)
ANTENNA PORT OF RF MODULE (SKI.WB688BS.3)




FIGURE 70
HOI TOUR+ (EM1060-400US)
ANTENNA LOCATION



FIGURE 71
HOI TOUR+ (EM1060-400US)
PANEL COVER REMOVE2



FIGURE 72
HOI TOUR+ (EM1060-400US)
ANTENNA OF RF MODULE (SKI.WB688BS.3)




FIGURE 73
HOI TOUR+ (EM1060-400US)
ANTENNA FRONT



FIGURE 74
HOI TOUR+ (EM1060-400US)
ANTENNA BACK




FIGURE 75
HOI TOUR+ (EM1060-400US)
PANEL DISPLAY FRONT



FIGURE 76
HOI TOUR+ (EM1060-400US)
PANEL DISPLAY BACK



-END-