WE APPRECIATE FEEDBACK!

Please allow our customer service team to help with any issues before you leave a review.



/atomismartine






@atomi.smart

Need assistance?



DO NOT RETURN THIS PRODUCT TO THE STORE

Call 1-800-757-1440 Mon-Fri 9:00 a.m. - 5:00 p.m. EST (U.S.) or email us at info@atomiusa.com



Thank you for purchasing the Atomi Neon Boom Speaker

The Neon Boom LED Color-Changing Bluetooth® Speaker is tuned to deliver crisp, powerful sound with a vibrant, visual impact. Create extraordinary fun in any indoor setting.

This device complies with part 15 of the FCC Rules. Operation is subject to the following two conditions: (1) This device may not cause harmful interference, and (2) this device must accept any interference received, including interference that may cause undesired operation.

This equipment has been tested and found to comply with the limits for a Class B digital device, pursuant to part 15 of the FCC Rules. These limits are designed to provide reasonable protection against harmful interference in a residential installation. This equipment generates, uses and can radiate radio frequency energy and, if not installed and used in accordance with the instructions, may cause harmful interference to radio communications. However, there is no guarantee that interference will not occur in a particular installation. If this equipment does cause harmful interference to radio or television reception. which can be determined by turning the equipment off and on, the user is encouraged to try to correct the interference by one or more of the following measures: - Reorient or relocate the receiving antenna. - Increase the separation between the equipment and receiver. - Connect the equipment into an outlet on a circuit different from that to which the receiver is connected. - Consult the dealer or an experienced radio/TV technician for help.

What's Inside

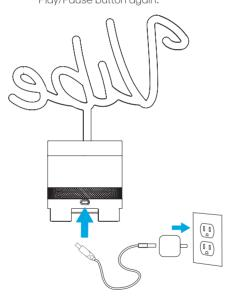
LED Color-Changing Bluetooth® Speaker USB-C to USB-A Cable Wall Charger

Specifications

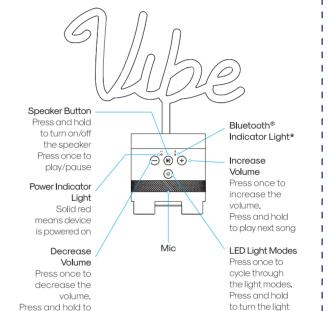
USB Input: 5V DC 3A Speaker: 5W Bluetooth: Bluetooth® 5.3 - 33ft. range

Powering Your LED Bluetooth® Speaker

To turn on the speaker, use the included USB-C to USB-A cable and plug one end into the speaker and the other end into the included wall charger. Then plug the wall charger into any outlet and hold the Play/Pause button. To turn it off, press and hold the Play/Pause button again.



Control Panel



*Bluetooth® Indicator Light

play previous sona

Flashing blue light means the Atomi Neon Boom Speaker is ready to be paired to your device through Bluetooth®.

ON/OFF

If the light turns solid blue, then Bluetooth® pairing is successful. Continuous flashing blue light means the Bluetooth® pairing failed.

Safety Information

- 1. Read these instructions carefully for best use.
- 2. DO NOT use the Atomi Neon Boom Speaker near water or expose it to rain or moisture.
- 3. DO NOT use the Atomi Neon Boom Speaker near open flames, such as candles, heat sources, radiators and stoves.
- 4. Only clean the Atomi Neon Boom Speaker with a dry cloth.
- 5. For connection to a power supply not in the U.S.A., use an attachment plug adapter of the proper configuration for the power outlet, if needed.
- 6. Please check prior use, if output voltage and current of the power supply is suitable for the product.
- 7. Children should be supervised to ensure that they do not play with the appliance.
- 8. Changes or modifications not expressly approved by the party responsible for compliance could void the user's authority to operate this device.
- 9. This device complies with part 15 of the FCC Rules. Operation is subject to the following two conditions: (1) This device may not cause harmful interference. (2) this device must accept any interference received. including interference that may cause undesired operation.

For questions or concerns, email us at info@atomiusa.com Manufactured and marketed by Atomi Inc. 10 West 33rd St., New York, NY 10001 atomi™ is a trademark of Atomi Inc. Designed by Atomi in New York, Made in China

One-year limited warranty from the date of purchase against defects in material and workmanship.

FCC Caution:

This device complies with part 15 of the FCC Rules. Operation is subject to the following two conditions:(1) this device may not cause harmful interference, and (2) this device must accept any interference received, including interference that may cause undesired operation.

Any changes or modifications not expressly approved by the party responsible for compliance could void the user's authority to operate the equipment.

NOTE: This equipment has been tested and found to comply with the limits for a Class B digital device, pursuant to Part 15 of the FCC Rules. These limits are designed to provide reasonable protection against harmful interference in a residential installation. This equipment generates, uses and can radiate radio frequency energy and, if not installed and used in accordance with the instructions, may cause harmful interference to radio communications. However, there is no guarantee that interference will not occur in a particular installation.

If this equipment does cause harmful interference to radio or television reception, which can be determined by turning the equipment off and on, the user is encouraged to try to correct the interference by one or more of the following measures:

- -- Reorient or relocate the receiving antenna.
- -- Increase the separation between the equipment and receiver.
- -- Connect the equipment into an outlet on a circuit different from that to which the receiver is connected.
- -- Consult the dealer or an experienced radio/TV technician for help.

To maintain compliance with FCC's RF Exposure guidelines, This equipment should be installed and operated with minimum distance between 20cm the radiator your body: Use only the supplied antenna.