



| Product Name: | Fast Charging Station | | |
|---|--|--|--|
| Product Model No.: \$10001 \$10002, \$10003, \$10004, \$10005, \$10006, \$10007, \$10008 \$10010, \$10011, \$10012, \$10013, \$10014, \$10015, \$10016 \$10018, \$10019, \$10020 | | | |
| Test Auxiliary: | AC/DC adapter, phone, watch, earbuds | | |
| Test Auxiliary Model No.: | PD-25W, ZKT-01,ZKT-02, ZKT-03 | | |
| Transmitting mode | Keep the EUT in continuously wireless charging mode | | |
| Power supply: | Input: DC 9V/3A, 12V/2.25A Charging phone output: 20W(MAX) Charging watch output: 3.3W(MAX) Charging earbuds output: 3W(MAX) | | |
| Test Description: Phone and watch and earbuds Battery > 98%, =50% and < 1% and the worst is < 1%. | | | |

| Test Mod | es: | |
|----------|---|--------|
| Mode 1 | AC/DC adapter (12V/2.25A) + EUT + phone | |
| Mode 2 | AC/DC adapter (12V/2.25A) + EUT + watch | |
| Mode 3 | AC/DC adapter (12V/2.25A) + EUT + earbuds | |
| Mode 4 | AC/DC adapter (12V/2.25A) + EUT + phone + watch | |
| Mode 5 | AC/DC adapter (12V/2.25A) + EUT + phone + earbuds | |
| Mode 6 | AC/DC adapter (12V/2.25A) + EUT + watch + earbuds | |
| Mode 7 | AC/DC adapter (12V/2.25A) + EUT + phone + watch + earbuds | Record |
| Mode 8 | AC/DC adapter (9V/3A) + EUT + phone | |
| Mode 9 | AC/DC adapter (9V/3A) + EUT + watch | |
| Mode 10 | AC/DC adapter (9V/3A) + EUT + earbuds | |
| Mode 11 | AC/DC adapter (9V/3A) + EUT + phone + watch | |
| Mode 12 | AC/DC adapter (9V/3A) + EUT + phone + earbuds | |
| Mode 13 | AC/DC adapter (9V/3A) + EUT + watch + earbuds | |
| Mode 14 | AC/DC adapter (9V/3A) + EUT + phone + watch + earbuds | |
| N/A | | |

Shenzhen ZKT Technology Co., Ltd. 1/F, No. 101, Building B, No. 6, Tangwei Community Industrial Avenue, Fuhai Street, Bao'an District, Shenzhen, China











RF Exposure Evaluation

1 Measuring Standard

- 1.1 KDB 680106 RF Exposure Wireless Charging Apps v03r01
- 1.2 MEASUREMENT UNCERTAINTY

The reported uncertainty of measurement y ±U, where expended uncertainty U is based on a standard uncertainty multiplied by a coverage factor of k=2, providing a level of confidence of approximately 95 %.

| No. | Item | Uncertainly |
|-----|---------|-------------|
| 1 | H-filed | ±0.93dB |
| 2 | E-filed | ±0.51dB |

2 Requirements

According to the item 5 of KDB 680106 v03r01:

Inductive wireless power transfer applications that meet all of the following requirements are excluded from submitting an RF exposure evaluation.

- (1) Power transfer frequency is less than 1MHz.
- (2) Output power from each primary coil is less than or equal to 15 watts.
- (3) The system may consist of more than one source primary coils, charging one or more clients. If more than one primary coil is present, the coil pairs may be powered on at the same time.
- (4) Client device is placed directly in contact with the transmitter.
- (5) Mobile exposure conditions only (portable exposure conditions are not covered by this exclusion).
- (6) The aggregate H-field strengths anywhere at or beyond 15 cm surrounding the device, and 20 cm away from the surface from all coils that by design can simultaneously transmit, and while those coils are simultaneously energized, are demonstrated to be less than 50% of the applicable MPE limit. Remark: Meet all the above requirements.

Limits

The criteria listed in the following table shall be used to evaluate the environment impact of human exposure to radio frequency (RF) radiation as specified in 1.1307(b)

Limits for Maximum Permissible Exposure (MPE)

| Frequency range (MHz) | Electric field strength (V/m) | Magnetic field strength (A/m) | Power density (mW/cm²) | Averaging time (minutes) | | |
|--|-------------------------------|-------------------------------|---------------------------|-----------------------------|--|--|
| (A) Limits for Occupational/Controlled Exposures | | | | | | |
| 0.3-3.0 614 1.63 *(100) 6 | | | | | | |
| 3.0-30 | 1842/f | 4.89/f | *(900/f ²) | 6 | | |
| 30-300 | 61.4 | 0.163 | 1.0 | 6 | | |
| 300-1500 | / | / | f/300 | 6 | | |
| 1500-100,000 | / | 1 | 5 | 6 | | |
| | (B) Limits for Genera | l Population/Uncontrolle | ed Exposure | | | |
| 0.3-1.34 | 614 | 1.63 | *(100) | 30 | | |
| 1.34-30 | 824/f | 2.19/f | *(180/f ²) | 30 | | |
| 30-300 | 27.5 | 0.073 | 0.2 | 30 | | |
| 300-1500 | 1 | 1 | f/1500 | 30 | | |
| 1500-100,000 | 1 | / | 1.0 | 30 | | |

⁼Plane-wave equivalent power density

RF exposure compliance will need to be determined with respect to 1.1307(c) and (d) of the FCC rules. The emissions should be within the limits at 300kHz in Table 1 of 1.1310(use the 300kHz limits for 150kHz:614V/m,1.63A/m).

Shenzhen ZKT Technology Co., Ltd.

1/F, No. 101, Building B, No. 6, Tangwei Community Industrial Avenue, Fuhai Street, Bao'an District, Shenzhen, China



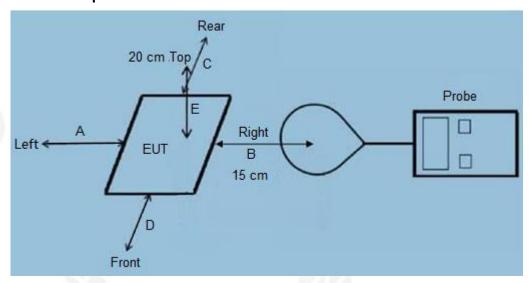








3 Test Setup



4 Test Procedure

- 1) The RF exposure test was performed in anechoic chamber.
- 2) The measurement probe was placed at test distance (15 cm from all sides and 20 cm from the top) which is between the edge of the charger and the geometric center of probe.
- 3) The highest emission level was recorded and compared with limit as soon as measurement of each points (A, B, C, D, E) were completed.
- 4) The EUT was measured according to the dictates of KDB 680106 v03r01.

Remark: The EUT's test position A, B, C, D and E is valid for the E and H field measurements.

5 Test Instruments list

| Test Equipment | Manufacturer | Model No. | SN. | Cal.Date | Cal.Due date |
|--|--------------|------------------------------|--------|---------------|---------------|
| rest Equipment | Manufacturer | Model No. SN. | | (mm-dd-yy) | (mm-dd-yy) |
| Exposure Level Tester | Narda | ELT-400 | N-0231 | June. 26 2022 | June. 25 2023 |
| Magnetic field probe 100cm ² | Narda | ELT probe 100cm ² | M0675 | June. 26 2022 | June. 25 2023 |



1/F, No. 101, Building B, No. 6, Tangwei Community Industrial Avenue, Fuhai Street, Bao'an District, Shenzhen, China











6 Test Result

H-Filed Strength at 15 cm from the edges surrounding the EUT (A/m)

| Frequency Range | Test | Test | Test | Test | Limits |
|-----------------|------------|------------|------------|------------|--------|
| (MHz) | Position A | Position B | Position C | Position D | (A/m) |
| 0.115-0.205 | 0.65 | 0.67 | 0.68 | 0.70 | 1.63 |

H-Filed Strength at 20 cm from the top of the EUT (A/m)

| Frequency Range | Test | Limits |
|-----------------|------------|--------|
| (MHz) | Position E | (A/m) |
| 0.115-0.205 | 0.66 | 1.63 |

Shenzhen ZKT Technology Co., Ltd. 1/F, No. 101, Building B, No. 6, Tage













7 Test Set-up Photo





Shenzhen ZKT Technology Co., Ltd. 1/F, No. 101, Building B, No. 6, Tangwei Community Industrial Avenue, Fuhai Street, Bao'an District, Shenzhen, China













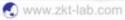


Shenzhen ZKT Technology Co., Ltd.
1/F, No. 101, Building B, No. 6, Tangwei Community Industrial Avenue, Fuhai Street, Bao'an District, Shenzhen, China














Shenzhen ZKT Technology Co., Ltd.
1/F, No. 101, Building B, No. 6, Tangwei Community Industrial Avenue, Fuhai Street, Bao'an District, Shenzhen, China





