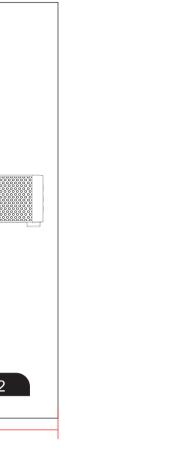


封面封底背面空白

Foxnovo 60W声霸黑色 说明书 (SKU: 9386287)

尺寸大小: 180x110 mm

材质工艺: 108克铜版纸, 单色双面印刷, 装订成册



Contents

Deutsche..

Grateful for your purchase, we are here providing you a detailed user manual to make you acquainted with our sound bar, please read it carefully and keep it for future reference.

Foxnovo MX2 sound bar measures about 94cm in length, with 2 cavities, about 40cm in length each, providing a super-large sound field, 4pcs 2.25-inch mid-bass speakers and 2pcs 1-inch treble speakers, plus rear type inverted tubes, featuring with shocking feeling of low frequency, mildness intermediate frequency, and permeability treble. An excellent product for watching movies and listening to music.

Important Safety Instructions

7. For better result, only use the accessories we provide.

1. Please read this instruction manual carefully and follow all instructions, pay attention to all precautions. 2. Do not use this apparatus near water and clean only with dry cloth. 3. Do not block any ventilation openings. Install in accordance with the installation instructions.

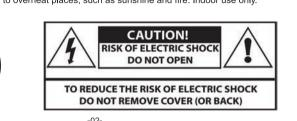
8. Unplug this apparatus during lightning storms or when unused for long periods of time.

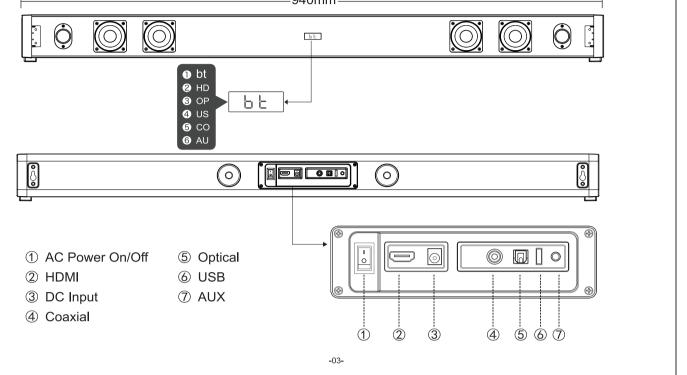
- 4. Do not install near any heat sources such as radiators, heat registers, stoves, or other apparatuses that may generate heat. 5. Do not defeat the safety purpose of the polarized or grounding-type plug. A polarized plug has two blades with one wider than the other. A grounding type plug has two blades and a third grounding prong. If the provided AC adapter plug does not fit into your outlet, consult an electrician for replacement of the obsolete outlet. 6. Please protect the AC adapter from being walked on or pinched particularly the plugs, be careful when plugging and unplugging.
- Refer all servicing to qualified service personnel. Servicing is required when the apparatus has been damaged in any way, such as power supply cord or plug is damaged, liquid has been spilled or objects have fallen into the apparatus, the apparatus has been exposed to rain or moisture, does not operate normally, or has been dropped. 10. If you have any questions, please feel free to contact us, we will reply you as soon as possible.
- 5. Never place the sound bar near fire sources, magnetic objects or anywhere with too much water. 6. To reduce the risk of fire or electric shock, do not expose this apparatus to rain or moisture. 7. As long as the machine is connected to an AC power outlet, the power will not be disconnected, even if the machine itself is turned off. 8. To reduce the fire hazard, please do not cover the vents of the device with newspapers, tablecloths, curtains, etc.

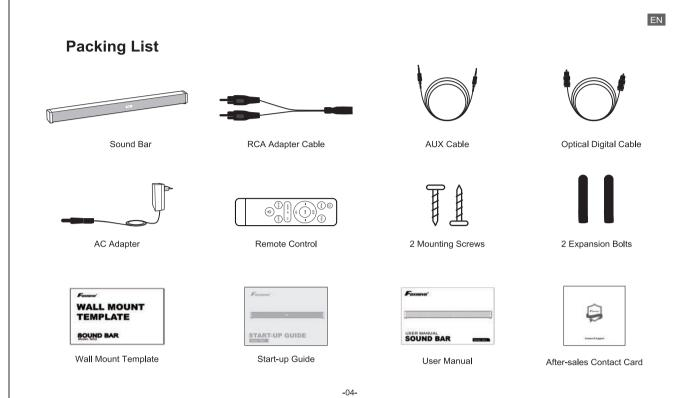
3. Please make sure the sound bar is off before you plug in.

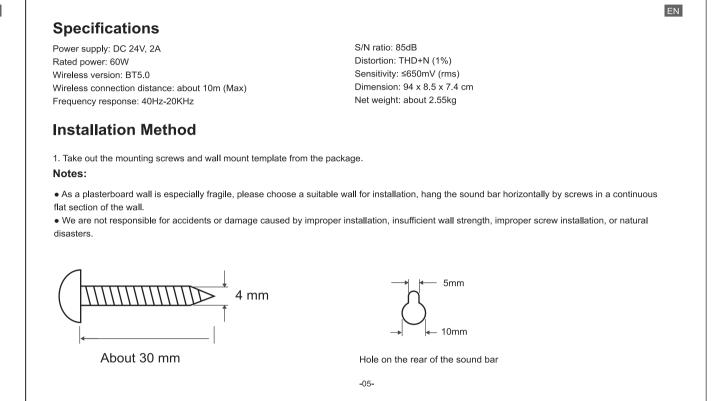
9. Do not place the appliance near fire source like lighted candles.

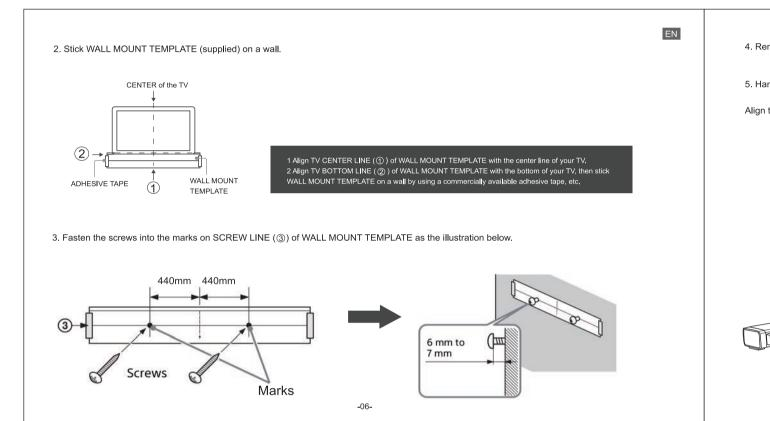


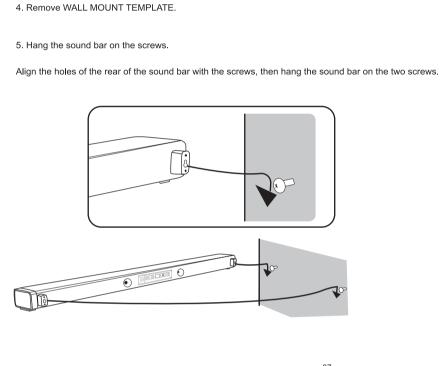












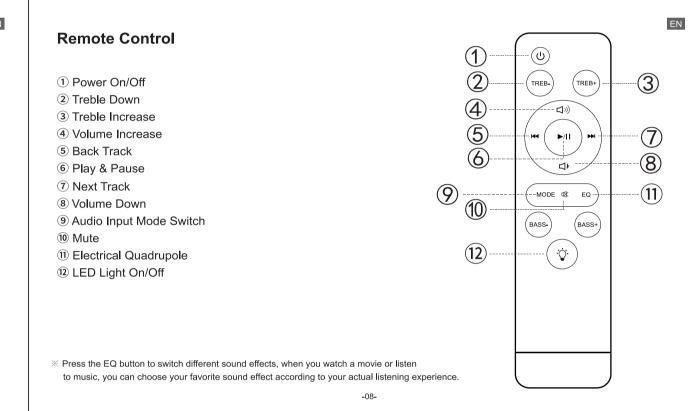
1. Please be careful not to drop and hit the sound bar, for it will damage the cavity structure and affect the sound quality.

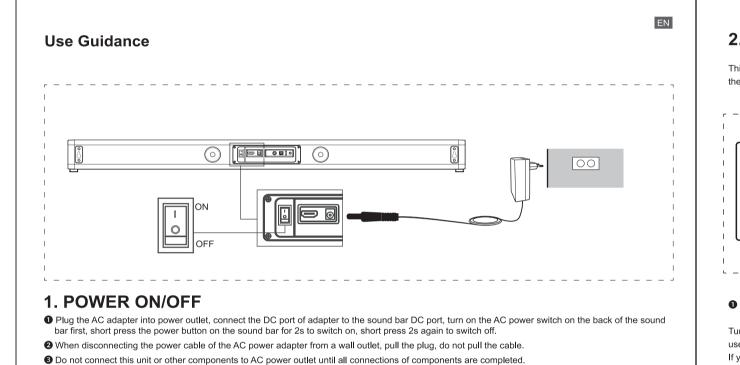
2. Please charge with the provided AC power adapter, if you use other adapters, may cause damage to the product.

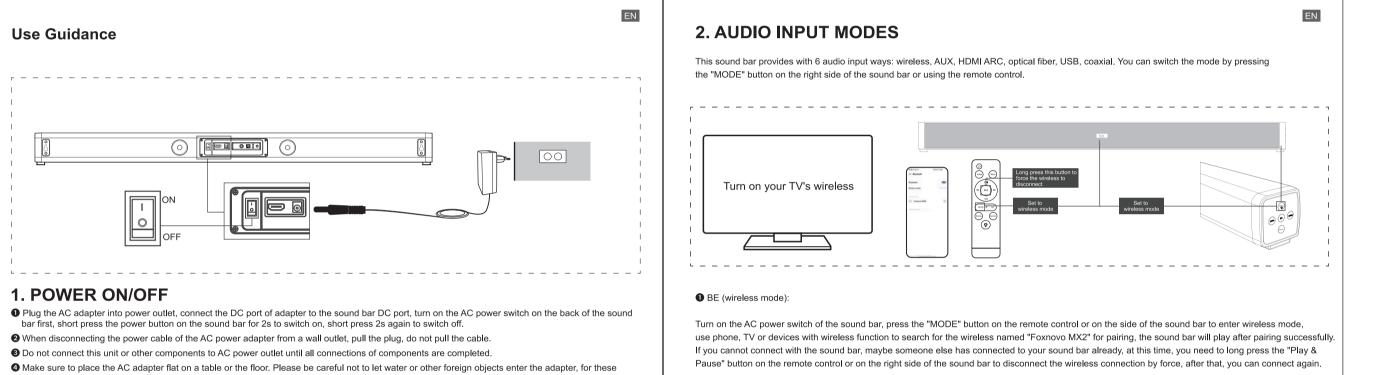
10. Do not expose this appliance to drip or splash area, and do not place objects filled with liquids on the appliance.

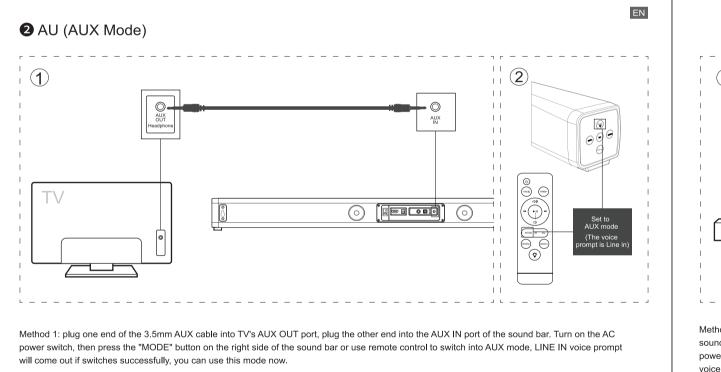
Any individuals shall not be unauthorized to dismantle or refit the product. Our company is not responsible for the damage to persons or product caused by this reason.

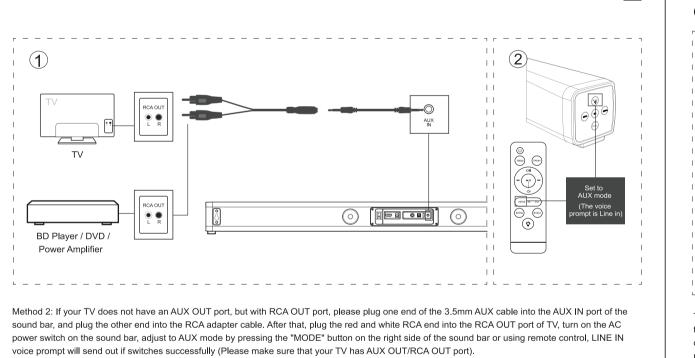
11. As the AC power adapter is used to connect the unit with power outlet, please use an easily accessible AC outlet. If you notice an abnormality in the unit, disconnect the AC adapter from the AC outlet immediately.

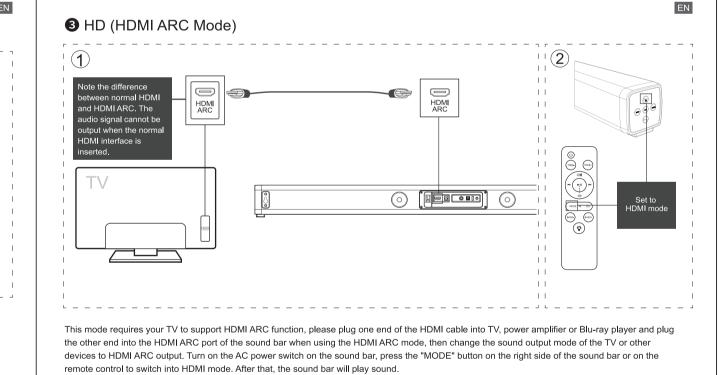


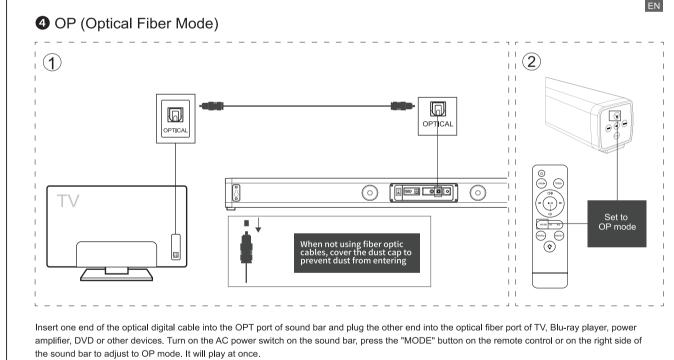


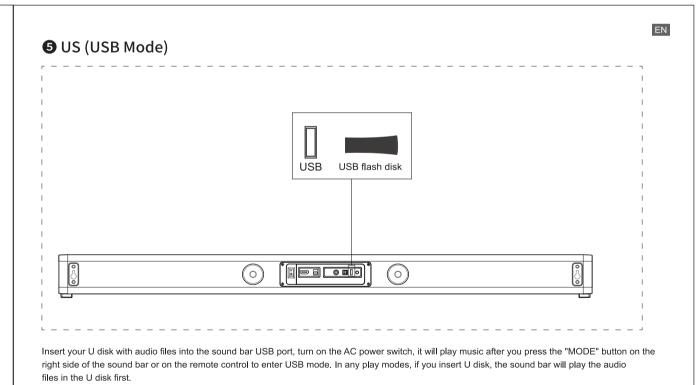


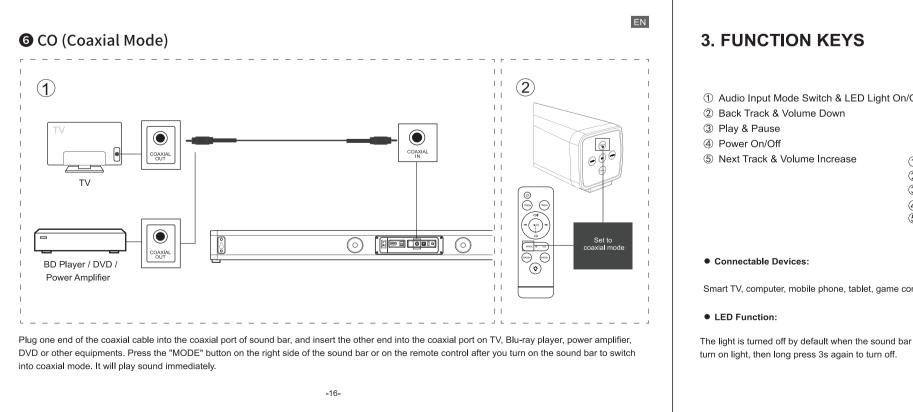


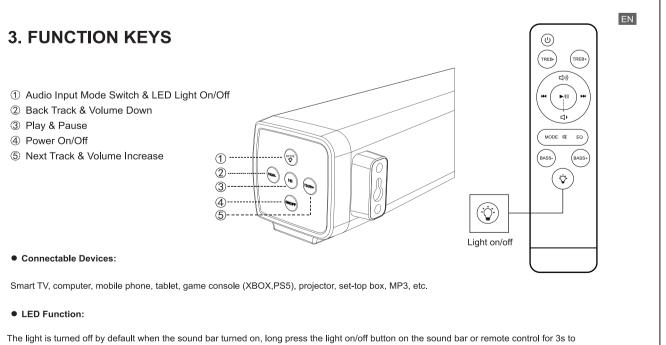


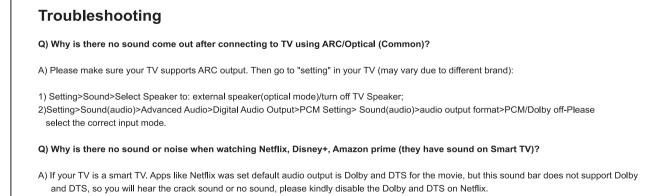








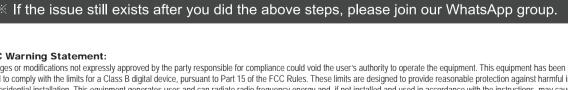


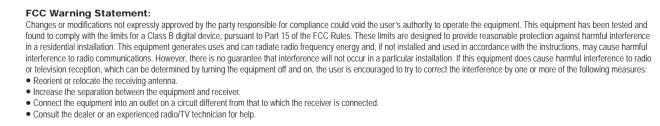




A3) When connecting wireless, try not to place routers and other devices next to the sound bar. Q) Is this compatible with Fire TV/ Firestick? A) Yes, plug the Fire TV to the TV. And connect the TV using any input mode. If using Optical or ARC, please make sure you have followed our manual setting.







This device complies with part 15 of the FCC Rules. Operation is subject to the following two conditions: (1) This device may not cause harmful interference, and (2) this device must accept any interference received, including interference that may cause undesired operation. The device has been evaluated to meet general RF exposure requirement.

