



Test Setup Photograph

Mode 1: WPT Radiated Spurious Emission Test Setup for below 30MHz




Mode 1: WPT Radiated Spurious Emission Test Setup for 30MHz ~ 1GHz






Mode 2: WPT Radiated Spurious Emission Test Setup for below 30MHz




Mode 2: WPT Radiated Spurious Emission Test Setup for 30MHz ~ 1GHz






Mode 3: WPT Radiated Spurious Emission Test Setup for below 30MHz




Mode 3: WPT Radiated Spurious Emission Test Setup for 30MHz ~ 1GHz






Description: NFC Radiated Spurious Emission Test Setup for below 30MHz




Description: NFC Radiated Spurious Emission Test Setup for $30 \text{MHz} \sim 1 \text{GHz}$






Mode 1: WPT RF Exposure Test Setup for Electric Field Emissions




Mode 1: WPT RF Exposure Test Setup for Magnetic Field Emissions






Mode 2: WPT RF Exposure Test Setup for Electric Field Emissions




Mode 2: WPT RF Exposure Test Setup for Magnetic Field Emissions





Mode 3: WPT RF Exposure Test Setup for Electric Field Emissions



Mode 3: WPT RF Exposure Test Setup for Magnetic Field Emissions

