


## Test Setup Photos of the EUT



Test Setup Photo(s) of Radiated Emissions Measurement

Fig. 1 (Below 1GHz)


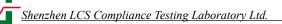


Fig. 2 (Above 1GHz)





Test Setup Photo of Line Conducted Emissions Measurement

AC Conducted Emission of charge from power adapter mode