



EXHIBIT B - EUT EXTERNAL PHOTOGRAPHS





Model: EM400-TLD-915M

(Note: EM400-TLD-9M, NB400-TLD-915M, NB400-TLD-9M are electrically identical with the model EM400-TLD-915M)











Model:EM400-MUD-915M

(Note: EM400-MUD-9M, NB400-MUD-915M, NB400-MUD-9M are electrically identical with the model EM400-MUD-915M)













Model: EM400-UDL-915M, PN: W050

(Note: EM400-UDL-9M, NB400-UDL-915M, NB400-UDL-9M are electrically identical with the model EM400-UDL-915M)









Model: EM400-UDL-915M PN: C050

(Note: EM400-UDL-9M, NB400-UDL-915M, NB400-UDL-9M are electrically identical with the model EM400-UDL-915M)







