

Report No.: HR/2020/C000403

Page: 1 of 76

FCC TEST REPORT

Application No.: HR/2020/C0004

Applicant: Honor Device Co., Ltd.

Address of Applicant Shum Yip Sky Park, No. 8089, Hongli West Road, Shenzhen, Guangdong, China

Manufacturer: Honor Device Co., Ltd.

Address of Manufacturer Shum Yip Sky Park, No. 8089, Hongli West Road, Shenzhen, Guangdong, China

Smart Watch EUT Description: KAN-B39 Model No.:

2AYGCKAN-B39 FCC ID:

HONOR Trade Mark:

47 CFR FCC Part 2, Subpart J Standards:

47 CFR Part 15, Subpart C

Date of Receipt: 2020/12/12

Date of Test: 2020/12/12 to 2020/12/24

Date of Issue: 2021/2/22

Test Result: PASS *

In the configuration tested, the EUT detailed in this report complied with the standards specified above.

Authorized Signature:

Derole yang

Derek Yang Wireless Laboratory Manager



Unless otherwise agreed in writing, this document is issued by the Company subject to its General Conditions of Service printed overleaf, available on request or accessible at http://www.sgs.com/en/Terms-and-Conditions.aspx and, for electronic format documents, subject to Terms and Conditions for Electronic Documents at http://www.sgs.com/en/Terms-and-Conditions/Terms-e-Document.aspx. Attention is drawn to the limitation of liability, indemnification and jurisdiction issues defined therein. Any holder of this document is advised that information contained hereon reflects the Company's findings at the time of its intervention only and within the limits of Client's instructions, if any. The Company's sole responsibility is to its Client and this document does not exonerate parties to a transaction from exercising all their rights and obligations under the transaction documents. This document cannot be reproduced except in full, without prior written approval of the Company. Any unauthorized alteration, forgery or falsification of the content or appearance of this document is unlawful and offenders may be prosecuted to the fullest extent of the law. Unless otherwise stated the results shown in this test report refer only to the sample(s) tested and such sample(s) are retained for 30 days only.

Attention:To check the authenticity of testing inspection report & certificate, please contact us at telephone: (86-755) 8307 1443, **Attention:**To check the authenticity of testing inspection report & certificate, please contact us at telephone: (86-755) 8307 1443, **Certificate, please contact us at telephone: (86-755) 8307 1443, **Certificate, please contact us at telephone: (86-755) 8307 1443, **Certificate, please contact us at telephone: (86-755) 8307 1443, **Certificate, please contact us at telephone: (86-755) 8307 1443, **Certificate, please contact us at telephone: (86-7



Report No.: HR/2020/C000403

Page: 2 of 76

Version

Revision Record						
Version	Chapter	Date	Modifier	Remark		
01		2020-12-24		Original		
02		2021-2-22		Comment Revised		

Authorized for issue by:		
Tested By	Mike Mu (Mike Hu) /Project Engineer	
Checked By	David Chen (David Chen) /Reviewer	





Report No.: HR/2020/C000403

Page: 3 of 76

2 **Test Summary**

Test Item	Test Requirement	Test Method	Test Result	Result
AC Power Line Conducted Emission	15.207	ANSI C63.10 2013	Clause 4.2	PASS
Conducted Output Power	15.247 (b)(3)	ANSI C63.10 2013	Clause 4.3	PASS
DTS (6 dB) Bandwidth & 99% Occupied Bandwidth	15.247 (a)(2)	ANSI C63.10 2013	Clause 4.4	PASS
Power Spectral Density	15.247 (e)	ANSI C63.10 2013	Clause 4.5	PASS
Band-edge for RF Conducted Emissions	15.247(d)	ANSI C63.10 2013	Clause 4.6	PASS
RF Conducted Spurious Emissions	15.247(d)	ANSI C63.10 2013	Clause 4.7	PASS
Radiated Spurious Emissions	15.205/15.209	ANSI C63.10 2013	Clause 4.8	PASS
Restricted bands around fundamental frequency (Radiated Emission)	15.205/15.209	ANSI C63.10 2013	Clause 4.9	PASS



Unless otherwise agreed in writing, this document is issued by the Company subject to its General Conditions of Service printed overleaf, available on request or accessible at http://www.sgs.com/en/Terms-and-Conditions.aspx and, for electronic format documents, subject to Terms and Conditions for Electronic Documents at http://www.sgs.com/en/Terms-and-Conditions/Terms-e-Document.aspx. Attention is drawn to the limitation of liability, indemnification and jurisdiction issues defined therein. Any holder of this document is advised that information contained hereon reflects the Company's findings at the time of its intervention only and within the limits of Client's instructions, if any. The Company's sole responsibility is to its Client and this document does not exonerate parties to a transaction from exercising all their rights and obligations under the transaction documents. This document cannot be reproduced except in full, without prior written approval of the Company. Any unauthorized attention, forgety or falsification of the content or appearance of this document is unlawful and offenders may be prosecuted to the fullest extent of the law. Unless otherwise stated the results shown in this test report refer only to the sample(s) test and such sample(s) are retained for 30 days only.

Attention: To check the authenticity of testing /inspection report & certificate, please contact us at telephone: (86-755) 8307 1443, or email: CN.Doccheck@gs.com.

No.1 Workshop, M-10, Middle Section, Science & Technology Park, Shenzhen, China 518057 t (86-755) 26012053 f (86-755) 26710594 www.sgsgroup.com.cn 中国·深圳·科技园中区M-10栋一号厂房



Report No.: HR/2020/C000403

Page: 4 of 76

Contents

1	Version	2
2	Test Summary	3
3	General Information	6
	3.1 Details of Client	6
	3.2 Test Location	6
	3.3 Test Facility	7
	3.4 General Description of EUT	8
	3.5 Test Environment	g
	3.6 Description of Support Units	g
4	Test results and Measurement Data	10
	4.1 Antenna Requirement	10
	4.2 AC Power Line Conducted Emissions	11
	4.3 Duty Cycle	15
	4.3.1 Test Results	15
	4.3.2 Test Plots	16
	4.4 Conducted Output Power	18
	4.4.1 Test Results	19
	4.4.2 Test Plots	
	4.5 DTS (6 dB) Bandwidth & 99% Occupied Bandwidth	
	4.5.1 Test Results	24
	4.5.2 Test Plots	25
	4.6 Power Spectral Density	31
	4.6.1 Test Results	31
	4.6.2 Test Plots	32
	4.7 Band-edge for RF Conducted Emissions	36
	4.7.1 Test Plots	37
	4.8 RF Conducted Spurious Emissions	40
	4.8.1 Test Plots	41
	4.9 Radiated Spurious Emissions	
	4.9.1 Transmitter Emission above 1GHz	50
	4.10 Restricted bands around fundamental frequency	
	4.10.1 Test plots	64





	Report No.:	HR/2020/C000403	
	Page:	5 of 76	
5	Measurement Uncertainty (95% confidence levels, k=2)	7	2
6	Equipment List	7	3
7	Photographs - EUT Constructional Details	7	6





Report No.: HR/2020/C000403

6 of 76 Page:

3 **General Information**

3.1 Details of Client

Applicant:	Honor Device Co., Ltd.
Address of Applicant	Shum Yip Sky Park, No. 8089, Hongli West Road, Shenzhen, Guangdong,
Address of Applicant	China
Manufacturer:	Honor Device Co., Ltd.
Address of Manufacturer	Shum Yip Sky Park, No. 8089, Hongli West Road, Shenzhen, Guangdong,
Address of Manufacturer	China

3.2 Test Location

Company:	SGS-CSTC Standards Technical Services Co., Ltd. Shenzhen Branch
Address:	No. 1 Workshop, M-10, Middle section, Science & Technology Park, Shenzhen, Guangdong, China
Post code:	518057





Report No.: HR/2020/C000403

Page: 7 of 76

3.3 Test Facility

The test facility is recognized, certified, or accredited by the following organizations:

CNAS (No. CNAS L2929)

CNAS has accredited SGS-CSTC Standards Technical Services Co., Ltd. Shenzhen Branch EMC Lab to ISO/IEC 17025:2017 General Requirements for the Competence of Testing and Calibration Laboratories (CNAS-CL01 Accreditation Criteria for the Competence of Testing and Calibration Laboratories) for the competence in the field of testing.

A2LA (Certificate No. 3816.01)

SGS-CSTC Standards Technical Services Co., Ltd., Shenzhen EMC Laboratory is accredited by the American Association for Laboratory Accreditation(A2LA). Certificate No. 3816.01.

VCCI

The 3m Fully-anechoic chamber for above 1GHz, 10m Semi-anechoic chamber for below 1GHz, Shielded Room for Mains Port Conducted Interference Measurement and Telecommunication Port Conducted Interference Measurement of SGS-CSTC Standards Technical Services Co., Ltd. have been registered in accordance with the Regulations for Voluntary Control Measures with Registration No.: G-20026, R-14188, C-12383 and T-11153 respectively.

• FCC -Designation Number: CN1178

SGS-CSTC Standards Technical Services Co., Ltd., Shenzhen EMC Laboratory has been recognized as an accredited testing laboratory.

Designation Number: CN1178. Test Firm Registration Number: 406779.

Industry Canada (IC)

Two 3m Semi-anechoic chambers and the 10m Semi-anechoic chamber of SGS-CSTC Standards Technical Services Co., Ltd. Shenzhen Branch EMC Lab have been registered by Certification and Engineering Bureau of Industry Canada for radio equipment testing with Registration No.: 4620C-1, 4620C-2, 4620C-3.





Report No.: HR/2020/C000403

8 of 76 Page:

3.4 General Description of EUT

EUT Description:	Smart Watch	
Model No.:	KAN-B39	
Trade Mark:	HONOR	
Hardware Version:	Ajc8ac	
Software Version:	10.1.2.52SP1	
Operation Frequency:	2400MHz~2483.5MHz fc = 2402 MHz + N * 2 MHz, where: -fc = "Operating Frequency" in MHz, -N = "Channel Number" with the range from 0 to 39.	
Bluetooth version:	Bluetooth V5.1 LE	
Modulation Type:	GFSK	
Number of Channel:	40	
Sample Type:	□ Portable Device, □ Module	
Antenna Type:	☐ External, ☑ Integrated	
Antenna Gain:	-5.2dBi	
Power Supply	☐ AC/DC Adapter; ⊠ Battery ☐ PoE:; ☐ Other:	

	Operation Frequency of each channel						
Channel	Frequency	Channel	Frequency	Channel	Frequency	Channel	Frequency
0	2402MHz	10	2422MHz	20	2442MHz	30	2462MHz
1	2404MHz	11	2424MHz	21	2444MHz	31	2464MHz
2	2406MHz	12	2426MHz	22	2446MHz	32	2466MHz
3	2408MHz	13	2428MHz	23	2448MHz	33	2468MHz
4	2410MHz	14	2430MHz	24	2450MHz	34	2470MHz
5	2412MHz	15	2432MHz	25	2452MHz	35	2472MHz
6	2414MHz	16	2434MHz	26	2454MHz	36	2474MHz
7	2416MHz	17	2436MHz	27	2456MHz	37	2476MHz
8	2418MHz	18	2438MHz	28	2458MHz	38	2478MHz
9	2420MHz	19	2440MHz	29	2460MHz	39	2480MHz





Report No.: HR/2020/C000403

9 of 76 Page:

Remark:

In section 15.31(m), regards to the operating frequency range over 10 MHz, the Lowest frequency, the middle frequency, and the highest frequency of channel were selected to perform the test, and the selected channel see below:

Channel	Frequency
The Lowest channel(CH0)	2402MHz
The Middle channel(CH19)	2440MHz
The Highest channel(CH39)	2480MHz

3.5 Test Environment

Operating Environment:		
Temperature:	25.0 °C	
Humidity:	50 % RH	
Atmospheric Pressure:	101.30 KPa	

3.6 Description of Support Units

The EUT has been tested independent unit.





Report No.: HR/2020/C000403

10 of 76 Page:

4 **Test results and Measurement Data**

4.1 Antenna Requirement

Standard requirement: 47 CFR Part 15C Section 15.203 /247(c)

15.203 requirement:

An intentional radiator shall be designed to ensure that no antenna other than that furnished by the responsible party shall be used with the device. The use of a permanently attached antenna or of an antenna that uses a unique coupling to the intentional radiator, the manufacturer may design the unit so that a broken antenna can be replaced by the user, but the use of a standard antenna jack or electrical connector is prohibited.

15.247(b) (4) requirement:

The conducted output power limit specified in paragraph (b) of this section is based on the use of antennas with directional gains that do not exceed 6 dBi. Except as shown in paragraph (c) of this section, if transmitting antennas of directional gain greater than 6 dBi are used, the conducted output power from the intentional radiator shall be reduced below the stated values in paragraphs (b)(1), (b)(2), and (b)(3) of this section, as appropriate, by the amount in dB that the directional gain of the antenna exceeds 6 dBi.

The antenna is integrated on the main PCB and no consideration of replacement. The best case gain of the antenna is -5.2dBi.



Unless otherwise agreed in writing, this document is issued by the Company subject to its General Conditions of Service printed overleaf, available on request or accessible at http://www.sgs.com/en/Terms-and-Conditions.aspx and, for electronic format documents, subject to Terms and Conditions for Electronic Documents at http://www.sgs.com/en/Terms-and-Conditions/Terms-e-Document.aspx. Attention is drawn to the limitation of liability, indemnification and jurisdiction issues defined therein. Any holder of this document is advised that information contained hereon reflects the Company's findings at the time of its intervention only and within the limits of Client's instructions, if any. The Company's sole responsibility is to its Client and this document does not exonerate parties to a transaction from exercising all their rights and obligations under the transaction documents. This document cannot be reproduced except in full, without prior written approval of the Company. Any unauthorized alteration, forgery or falsification of the content or appearance of this document is unlawful and offenders may be prosecuted to the fullest extent of the law. Unless otherwise stated the results shown in this test report refer only to the sample(s) tested and such sample(s) are retained for 30 days only. Attention. To check the authenticity of testing inspection report & certificate, please contact us at telephone: (86-755) 8307 1443.

No.1 Workshop, M-10, Middle Section, Science & Technology Park, Shenzhen, China 518057 t (86-755) 26012053 f (86-755) 26710594 www.sgsgroup.com.cn 中国·深圳·科技园中区M-10栋一号厂房



Report No.: HR/2020/C000403

Page: 11 of 76

4.2 AC Power Line Conducted Emissions

Test Requirement:	47 CFR Part 15C Section 15.207			
Test Method:	ANSI C63.10: 2013			
Test Frequency Range:	150kHz to 30MHz			
Limit:	Fraguency range (MHz)	Limit (dBuV)		
	Frequency range (MHz)	Quasi-peak	Average	
	0.15-0.5	66 to 56*	56 to 46*	
	0.5-5	56	46	
	5-30	60	50	
	* Decreases with the log	arithm of the frequency.		
Test Procedure:	The mains terminal coroom.	listurbance voltage test was	conducted in a shielded	
	 The EUT was connected to AC power source through a LISN 1 (Line Impedance Stabilization Network) which provides a 50Ω/50μH + 5Ω linear impedance. The power cables of all other units of the EUT were connected to a second LISN 2, which was bonded to the ground reference plane in the same way as the LISN 1 for the unit being measured. A multiple socket outlet strip was used to connect multiple power cables to a single LISN provided the rating of the LISN was not exceeded. The tabletop EUT was placed upon a non-metallic table 0.8m above the ground reference plane. And for floor-standing arrangement, the EUT was placed on the horizontal ground reference plane. The test was performed with a vertical ground reference plane. The rear of the EUT shall be 0.4 m from the vertical ground reference plane. The vertical ground reference plane was bonded to the horizontal ground reference plane. The LISN 1 was placed 0.8 m from the boundary of the unit under test and bonded to a ground reference plane for LISNs mounted on top of the ground reference plane. This distance was between the closest points of the LISN 1 and the EUT. All other units of the EUT and associated equipment was at least 0.8 m from the LISN 2. In order to find the maximum emission, the relative positions of equipment and all of the interface cables must be changed according to 			



Unless otherwise agreed in writing, this document is issued by the Company subject to its General Conditions of Service printed overleaf, available on request or accessible at http://www.sgs.com/en/Terms-and-Conditions.aspx and, for electronic format documents, subject to Terms and Conditions of Electronic Documents at http://www.sgs.com/en/Terms-and-Conditions/Terms-e-Documents.aspx. Attention is drawn to the limitation of liability, indemnification and jurisdiction issue defined therein. Any holder of this document is advised that information contained hereon reflects the Company's findings at the time of its intervention only and within the limits of Client's instructions, if any. The Company's sole responsibility is to its Client and this document does not exonerate parties to a transaction from exercising all their rights and obligations under the transaction documents. This document cannot be reproduced except in full, without prior written approval of the Company. Any unauthorized alteration, forgery or falsification of the content or appearance of this document is unlawful and offenders may be prosecuted to the fullest extent of the law. Unless otherwise stated the results shown in this test report refer only to the sample(s) tested and such sample(s) are retained for 30 days only.

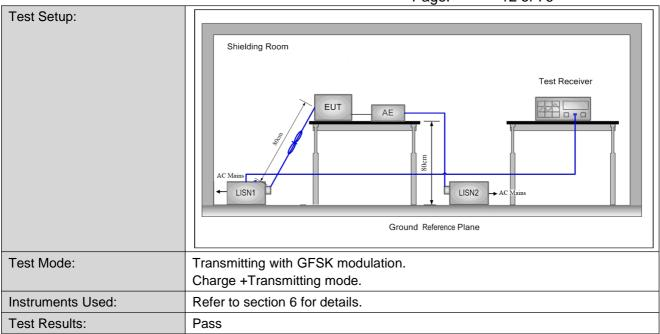
Attention: To check the authenticity of testing inspection report & certificate, please contact us at telephone: (86-755) 8307 1443, or email: CN. Doccheck-Rigas.com

No.1 Workshop, M-10, Middle Section, Science & Technology Park, Shenzhen, China 518057 t (86–755) 26012053 f (86–755) 26710594 www.sgsgroup.com.cn 中国·深圳·科技园中区M-10栋一号厂房



Report No.: HR/2020/C000403

Page: 12 of 76





Unless otherwise agreed in writing, this document is issued by the Company subject to its General Conditions of Service printed overleaf, available on request or accessible at http://www.sgs.com/en/Terms-and-Conditions.aspx and, for electronic format documents, subject to Terms and Conditions for Electronic Documents at http://www.sgs.com/en/Terms-and-Conditions/Terms-e-Document.aspx. Attention is drawn to the limitation of liability, indemnification and jurisdiction issues defined therein. Any holder of this document is advised that information contained hereon reflects the Company's findings at the time of its intervention only and within the limits of Client's instructions, if any. The Company's sole responsibility is to its Client and this document does not exonerate parties to a transaction from exercising all their rights and obligations under the transaction documents. This document cannot be reproduced except in full, without prior written approval of the Company. Any unauthorized atteration, forgery or falsification of the content or appearance of this document is unlawful and offenders may be prosecuted to the fullest extent of the law. Unless otherwise stated the results shown in this test report refer only to the sample(s) tested and such sample(s) are retained for 30 days only.

Attention:To check the authenticity of testing inspection report & certificate, please contact us at telephone: (86-755) 8307 1443, **Attention:**To check the authenticity of testing inspection report & certificate, please contact us at telephone: (86-755) 8307 1643, **To check the authenticity of testing inspection report & certificate, please contact us at telephone: (86-755) 8307 1643, **To check the authenticity of testing inspection report & certificate, please contact us at telephone: (86-755) 8307 1643, **To check the authenticity of testing inspection report & certificate,

No.1 Workshop, M-10, Middle Section, Science & Technology Park, Shenzhen, China 518057 t (86-755) 26012053 f (86-755) 26710594 www.sgsgroup.com.cn 中国·深圳·科技园中区M-10栋一号厂房



Report No.: HR/2020/C000403

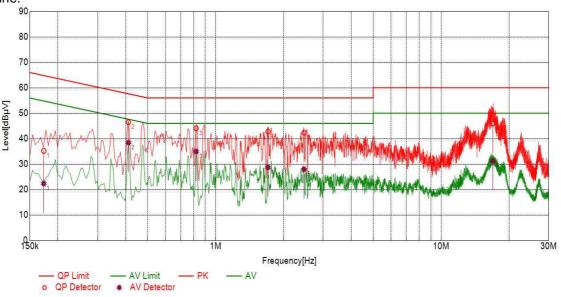
13 of 76 Page:

Measurement Data

An initial pre-scan was performed on the live and neutral lines with peak detector.

Quasi-Peak and Average measurement were performed at the frequencies with maximized peak emission were detected.

Live Line:



Test Graph

Final	Final Data List								
NO.	Freq. [MHz]	Factor [dB]	QP Value [dBµV]	QP Limit [dBµV]	QP Margin [dB]	AV Value [dBµV]	ΑV Limit [dBμV]	AV Margin [dB]	Туре
1	0.1731	10.10	35.19	64.81	29.62	22.36	54.81	32.45	L
2	0.4109	10.10	46.46	57.63	11.17	38.42	47.63	9.21	L
3	0.8197	10.10	44.06	56.00	11.94	34.99	46.00	11.01	L
4	1.7074	10.10	42.76	56.00	13.24	28.71	46.00	17.29	L
5	2.4650	10.10	42.32	56.00	13.68	27.96	46.00	18.04	L
6	16.9583	10.11	46.00	60.00	14.00	31.26	50.00	18.74	L



Unless otherwise agreed in writing, this document is issued by the Company subject to its General Conditions of Service printed overleaf, available on request or accessible at http://www.sgs.com/en/Terms-and-Conditions.aspx and, for electronic format documents, subject to Terms and Conditions for Electronic Documents at http://www.sgs.com/en/Terms-and-Conditions/Terms-e-Document.aspx. Attention is drawn to the limitation of liability, indemnification and jurisdiction issues defined therein. Any holder of this document is advised that information contained hereon reflects the Company's findings at the time of its intervention only and within the limits of Client's instructions, if any. The Company's sole responsibility is to its Client and this document does not exonerate parties to a transaction from exercising all their rights and obligations under the transaction documents. This document cannot be reproduced except in full, without prior written approval of the Company. Any unauthorized alteration, forgery or falsification of the content or appearance of this document is unlawful and offenders may be prosecuted to the fullest extent of the law. Unless otherwise stated the results shown in this test report refer only to the sample(s) tested and such sample(s) are retained for 30 days only.

**Attention:*To except the authenticity of testing inspection report & certificate. Delect the submitted to the subm

No.1 Workshop, M-10, Middle Section, Science & Technology Park, Shenzhen, China 518057 t (86-755) 26012053 f (86-755) 26710594 中国·深圳·科技园中区M-10栋一号厂房

邮编: 518057 t (86-755) 26012053 f (86-755) 26710594

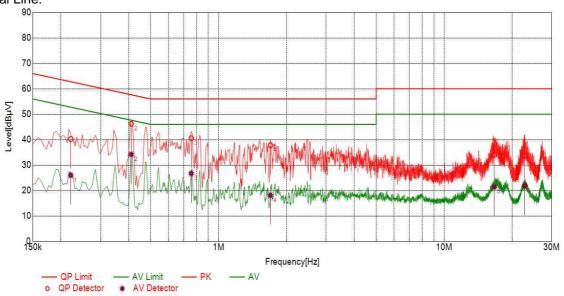
sgs.china@sgs.com



Report No.: HR/2020/C000403

Page: 14 of 76





Test Graph

Final	Final Data List								
NO.	Freq. [MHz]	Factor [dB]	QP Value [dBµV]	QP Limit [dΒμV]	QP Margin [dB]	AV Value [dBµV]	ΑV Limit [dBμV]	AV Margin [dB]	Туре
1	0.2212	10.10	40.24	62.77	22.53	26.01	52.77	26.76	N
2	0.4100	10.10	46.24	57.65	11.41	34.22	47.65	13.43	N
3	0.7571	10.10	40.53	56.00	15.47	26.73	46.00	19.27	N
4	1.6977	10.10	37.81	56.00	18.19	18.10	46.00	27.90	N
5	16.6788	10.11	34.02	60.00	25.98	21.42	50.00	28.58	N
6	22.7842	10.11	33.73	60.00	26.27	21.91	50.00	28.09	N

Remarks:

- 1. The following Quasi-Peak and Average measurements were performed on the EUT:
- 2. Final Test Level =Receiver Reading + LISN Factor + Cable Loss.



Unless otherwise agreed in writing, this document is issued by the Company subject to its General Conditions of Service printed overleaf, available on request or accessible at http://www.sgs.com/en/Terms-and-Conditions.aspx and, for electronic format documents, subject to Terms and Conditions for Electronic Documents at http://www.sgs.com/en/Terms-and-Conditions/Terms-en-Document.aspx. Attention is drawn to the limitation of liability, indemnification and jurisdiction issues defined therein. Any holder of this document is advised that information contained hereon reflects the Company's findings at the time of its intervention only and within the limits of Clients instructions, if any. The Company's sole responsibility is to its Client and this document does not exonerate parties to a transaction from exercising all their rights and obligations under the transaction documents. This document cannot be reproduced except in full, without prior written approval of the Company. Any unauthorized alteration, forgery or falsification of the content or appearance of this document is unlawful and offenders may be prosecuted to the fulles extent of the law. Unless otherwise stated the results shown in this test report refer only to the sample(s) tested and such sample(s) are retained for 30 days only.

**Attention: To check the authenticity of testing inspection report & certificate, please contact us at telephone (86-755) 8307 1443.

No.1 Workshop, M-10, Middle Section, Science & Technology Park, Shenzhen, China 518057 t (86-755) 26012053 f (86-755) 26710594 中国·深圳·科技园中区M-10栋一号厂房

邮编: 518057 t (86-755) 26012053 f (86-755) 26710594

sgs.china@sgs.com



Report No.: HR/2020/C000403

Page: 15 of 76

4.3 Duty Cycle

4.3.1 **Test Results**

Test Mode	TX Freq. [MHz]	Duty cycle [%]
BLE_1M	CH0, CH19, CH39	85.19
BLE_2M	CH0, CH19, CH39	56.88





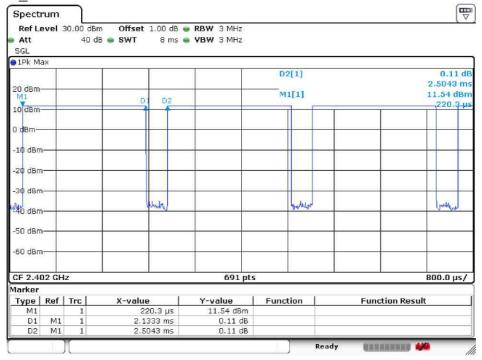
Report No.: HR/2020/C000403

16 of 76 Page:

4.3.2 **Test Plots**

ANT1 4.3.2.1

4.3.2.1.1 BLE_1M



Date: 16.DEC.2020 10:31:57

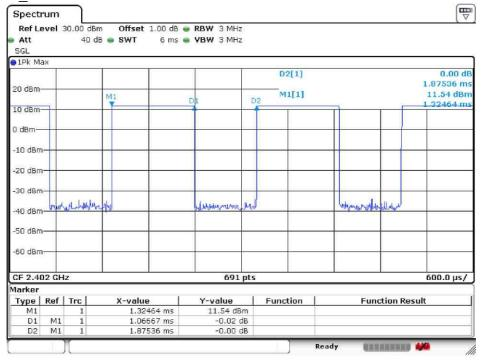




Report No.: HR/2020/C000403

Page: 17 of 76

4.3.2.1.2 BLE 2M



Date: 16.DEC.2020 10:57:00





Report No.: HR/2020/C000403

Page: 18 of 76

4.4 Conducted Output Power

Test Requirement:	47 CFR Part 15C Section 15.247 (b)(3)			
Test Method:	ANSI C63.10 :2013 Section 11.9.1.1			
Test Setup:	Spectrum Analyzer E.U.T Non-Conducted Table			
	Ground Reference Plane			
Test Instruments:	Refer to section 6 for details			
Test Mode:	Transmitting with GFSK modulation.			
Limit:	30dBm			
Test Results:	Pass			





Report No.: HR/2020/C000403

19 of 76 Page:

4.4.1 **Test Results**

Measurement Data of Peak Power:

GFSK_1M mode					
Test Channel	annel Peak Output Power (dBm) Limit (dBm) Result				
Lowest	11.12	30.00	Pass		
Middle	11.23	30.00	Pass		
Highest	11.20	30.00	Pass		

GFSK_2M mode				
Test Channel	annel Peak Output Power (dBm) Limit (dBm) Result			
Lowest	11.18	30.00	Pass	
Middle	11.27	30.00	Pass	
Highest	11.21	30.00	Pass	



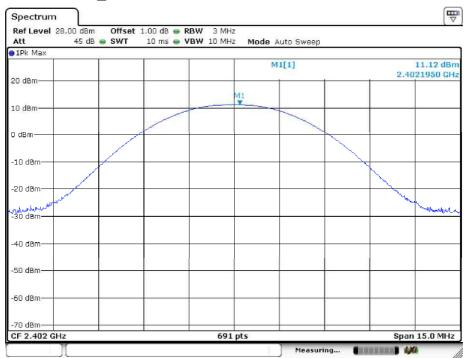


Report No.: HR/2020/C000403

20 of 76 Page:

4.4.2 **Test Plots**

GFSK 1M_Lowest Channel 4.4.2.1



Date: 24.DEC.2020 09:21:28

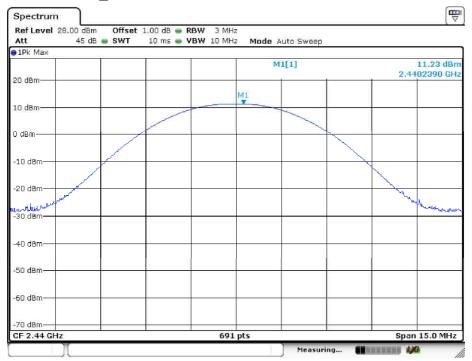




Report No.: HR/2020/C000403

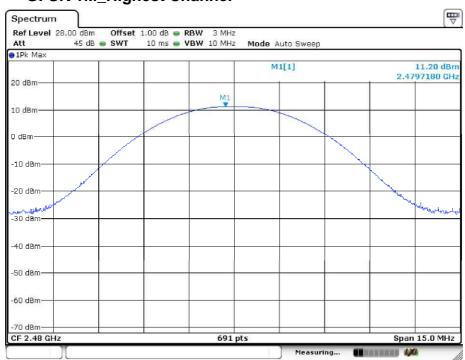
21 of 76 Page:

GFSK 1M_Middle Channel 4.4.2.2



Date: 24.DEC.2020 09:21:13

GFSK 1M_Highest Channel 4.4.2.3



Date: 24.DEC.2020 09:20:32



Unless otherwise agreed in writing, this document is issued by the Company subject to its General Conditions of Service printed overleaf, available on request or accessible at http://www.sgs.com/en/Terms-and-Conditions.aspx and, for electronic format documents, subject to Terms and Conditions for Electronic Documents at http://www.sgs.com/en/Terms-and-Conditions/Terms-e-Document.aspx. Attention is drawn to the limitation of liability, indemnification and jurisdiction issues defined therein. Any holder of this document is advised that information contained hereon reflects the Company's findings at the time of its intervention only and within the limits of Client's instructions, if any. The Company's sole responsibility is to its Client and this document does not exonerate parties to a transaction from exercising all their rights and obligations under the transaction documents. This document cannot be reproduced except in full, without prior written approval of the Company. Any unauthorized attention, forgety or falsification of the content or appearance of this document is unlawful and offenders may be prosecuted to the fullest extent of the law. Unless otherwise stated the results shown in this test report refer only to the sample(s) test and such sample(s) are retained for 30 days only.

Attention: To check the authenticity of testing /inspection report & certificate, please contact us at telephone: (86-755) 8307 1443, or email: CN.Doccheck@gs.com.

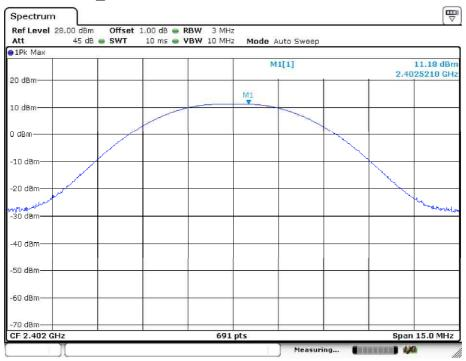
No.1 Workshop, M-10, Middle Section, Science & Technology Park, Shenzhen, China 518057 t (86-755) 26012053 f (86-755) 26710594 www.sgsgroup.com.cn 中国·深圳·科技园中区M-10栋一号厂房



Report No.: HR/2020/C000403

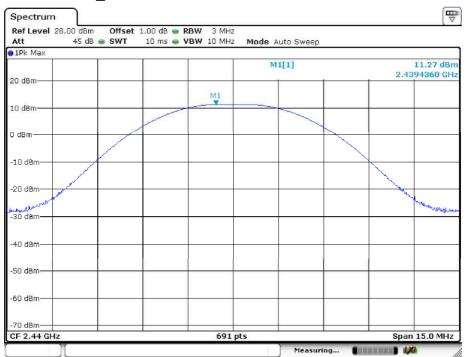
22 of 76 Page:

GFSK 2M Lowest Channel 4.4.2.4



Date: 24 DEC 2020 09:24:46

GFSK 2M Middle Channel 4.4.2.5



Date: 24.DEC.2020 09:25:05



Unless otherwise agreed in writing, this document is issued by the Company subject to its General Conditions of Service printed overleaf, available on request or accessible at http://www.sgs.com/en/Terms-and-Conditions.aspx and, for electronic format documents, subject to Terms and Conditions for Electronic Documents at http://www.sgs.com/en/Terms-and-Conditions/Terms-e-Document.aspx. Attention is drawn to the limitation of liability, indemnification and jurisdiction issues defined therein. Any holder of this document is advised that information contained hereon reflects the Company's findings at the time of its intervention only and within the limits of Client's instructions, if any. The Company's sole responsibility is to its Client and this document does not exonerate parties to a transaction from exercising all their rights and obligations under the transaction documents. This document cannot be reproduced except in full, without prior written approval of the Company. Any unauthorized attention, forgery or falsification of the content or appearance of this document is unlawful and offenders may be prosecuted to the fullest extent of the law. Unless otherwise stated the results shown in this test report refer only to the sample(s) tested and such sample(s) are retained for 30 days only.

Attention: To check the authenticity of testing /inspection report & certificate, please contact us at telephone: (86-755) 8307 1443, or email: CN.Doccheck@gs.com.

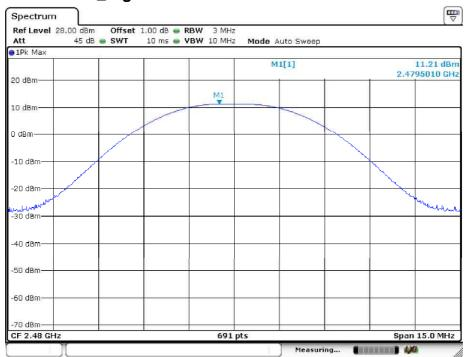
No.1 Workshop, M-10, Middle Section, Science & Technology Park, Shenzhen, China 518057 t (86-755) 26012053 f (86-755) 26710594 www.sgsgroup.com.cn 中国·深圳·科技园中区M-10栋一号厂房



Report No.: HR/2020/C000403

23 of 76 Page:

GFSK 2M_Highest Channel 4.4.2.6



Date: 24.DEC:2020 09:25:53

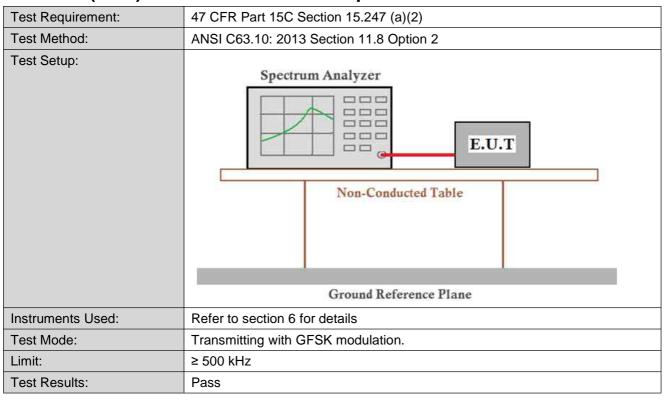




Report No.: HR/2020/C000403

24 of 76 Page:

4.5 DTS (6 dB) Bandwidth & 99% Occupied Bandwidth



4.5.1 **Test Results**

Mode	Test Channel	99% Occupied Bandwidth (MHz)	6dB Emission Bandwidth (MHz)	Limit (kHz)	Result
	Lowest	1.02	0.67	≥500	Pass
GFSK_1M	Middle	1.02	0.67	≥500	Pass
	Highest	1.03	0.67	≥500	Pass

Mode	Test Channel	99% Occupied Bandwidth (MHz)	6dB Emission Bandwidth (MHz)	Limit (kHz)	Result
	Lowest	2.05	1.24	≥500	Pass
GFSK_2M	Middle	2.05	1.25	≥500	Pass
	Highest	2.05	1.24	≥500	Pass



Unless otherwise agreed in writing, this document is issued by the Company subject to its General Conditions of Service printed overleaf, available on request or accessible at http://www.sgs.com/en/Terms-and-Conditions.aspx and, for electronic format documents, subject to Terms and Conditions for Electronic Documents at http://www.sgs.com/en/Terms-and-Conditions/Terms-e-Document.aspx. Attention is drawn to the limitation of liability, indemnification and jurisdiction issues defined therein. Any holder of this document is advised that information contained hereon reflects the Company's findings at the time of its intervention only and within the limits of Client's instructions, if any. The Company's sole responsibility is to its Client and this document does not exonerate parties to a transaction from exercising all their rights and obligations under the transaction documents. This document cannot be reproduced except in full, without prior written approval of the Company. Any unauthorized alteration, forgery or falsification of the content or appearance of this document is unlawful and offenders may be prosecuted to the fullest extent of the law. Unless otherwise stated the results shown in this test report refer only to the sample(s) tested and such sample(s) are retained for 30 days only.

Attention: To check the authenticity of testing /inspection report & certificate, please contact us at telephone: (86-755) 8307 1443, or email: CN.Doccheck@gs.com.

No.1 Workshop, M-10, Middle Section, Science & Technology Park, Shenzhen, China 518057 t (86-755) 26012053 f (86-755) 26710594 www.sgsgroup.com.cn 中国·深圳·科技园中区M-10栋一号厂房



Report No.: HR/2020/C000403

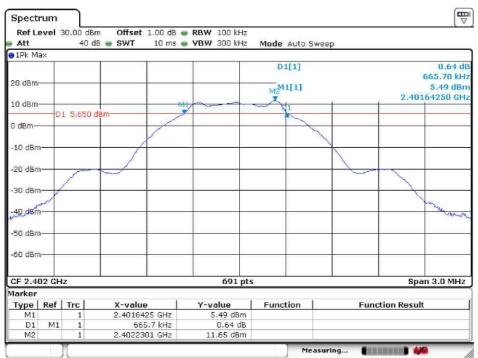
25 of 76 Page:

4.5.2 **Test Plots**

GFSK 1M_Lowest Channel 4.5.2.1



Date: 16.DEC.2020 10:30:01



Date: 16.DEC.2020 10:30:26



Unless otherwise agreed in writing, this document is issued by the Company subject to its General Conditions of Service printed overleaf, available on request or accessible at http://www.sgs.com/en/Terms-and-Conditions.aspx and, for electronic format documents, subject to Terms and Conditions for Electronic Documents at http://www.sgs.com/en/Terms-and-Conditions/Terms-e-Document.aspx. Attention is drawn to the limitation of liability, indemnification and jurisdiction issues defined therein. Any holder of this document is advised that information contained hereon reflects the Company's findings at the time of its intervention only and within the limits of Client's instructions, if any. The Company's sole responsibility is to its Client and this document does not exonerate parties to a transaction from exercising all their rights and obligations under the transaction documents. This document cannot be reproduced except in full, without prior written approval of the Company. Any unauthorized attention, forgety or falsification of the content or appearance of this document is unlawful and offenders may be prosecuted to the fullest extent of the law. Unless otherwise stated the results shown in this test report refer only to the sample(s) test and such sample(s) are retained for 30 days only.

Attention: To check the authenticity of testing /inspection report & certificate, please contact us at telephone: (86-755) 8307 1443, or email: CN.Doccheck@gs.com.

No.1 Workshop, M-10, Middle Section, Science & Technology Park, Shenzhen, China 518057 t (86-755) 26012053 f (86-755) 26710594 www.sgsgroup.com.cn 中国·深圳·科技园中区M-10栋一号厂房



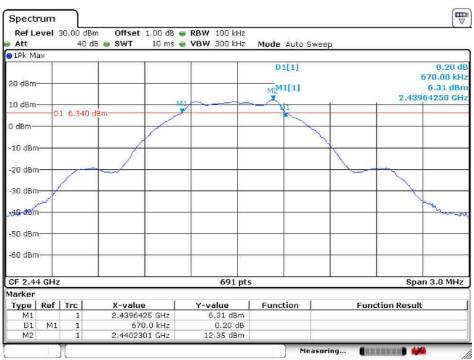
Report No.: HR/2020/C000403

Page: 26 of 76

GFSK 1M Middle Channel 4.5.2.2



Date: 16.DEC.2020 10:33:46



Date: 16.DEC.2020 10:34:11





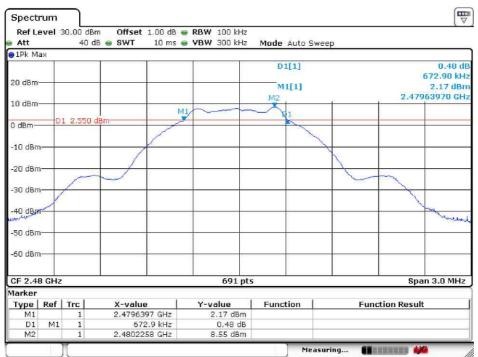
Report No.: HR/2020/C000403

27 of 76 Page:

GFSK 1M_Highest Channel 4.5.2.3



Date: 16 DEC 2020 10:35:58



Date: 16 DEC 2020 10:35:50

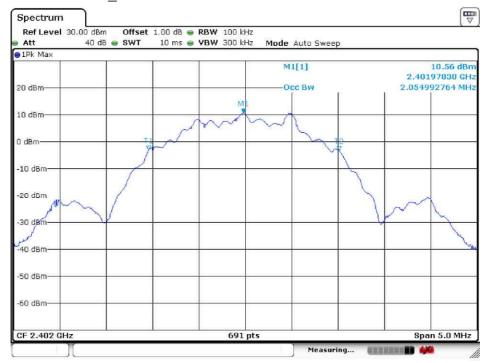




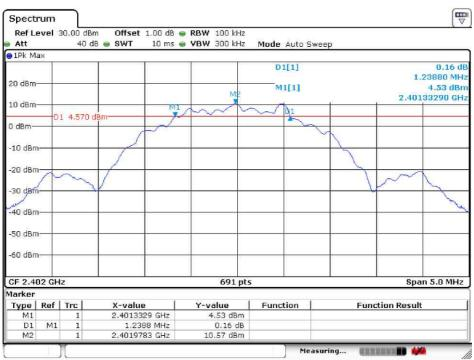
Report No.: HR/2020/C000403

28 of 76 Page:

GFSK 2M Lowest Channel 4.5.2.4



Date: 16.DEC.2020 10:55:35



Date: 16.DEC.2020 10:55:56

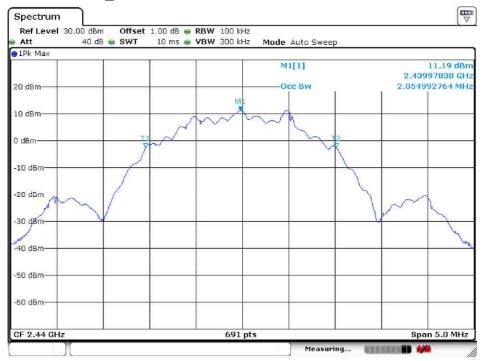




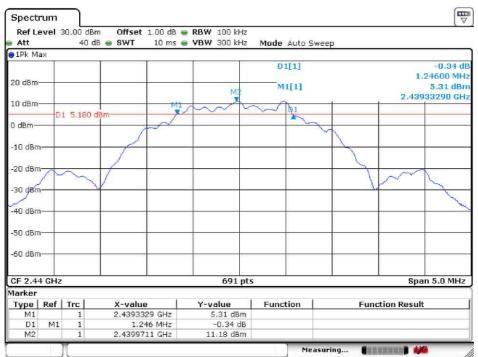
Report No.: HR/2020/C000403

29 of 76 Page:

GFSK 2M_Middle Channel 4.5.2.5



Date: 16 DEC 2020 10:58:01



Date: 16 DEC 2020 10:58:31

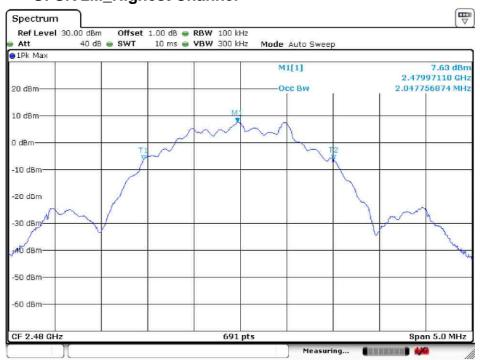




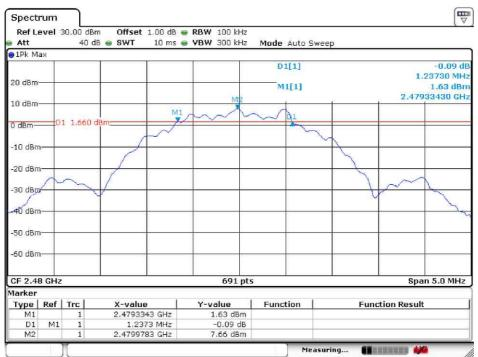
Report No.: HR/2020/C000403

30 of 76 Page:

GFSK 2M_Highest Channel 4.5.2.6



Date: 16 DEC 2020 10:59:14



Date: 16 DEC 2020 10:59:04

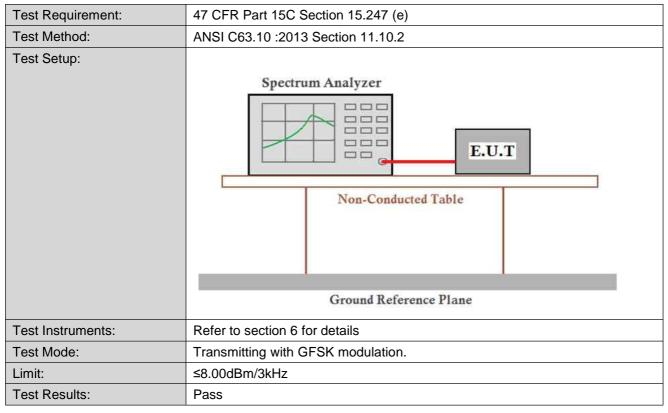




Report No.: HR/2020/C000403

31 of 76 Page:

4.6 Power Spectral Density



4.6.1 **Test Results**

Mode	Test Channel	Power Spectral Density (dBm/3kHz)	Limit (dBm/3kHz)	Result
	Lowest	-5.55	≤8.00	Pass
GFSK_1M	Middle	-5.46	≤8.00	Pass
	Highest	-5.44	≤8.00	Pass

Mode	Test Channel	Power Spectral Density (dBm/3kHz)	Limit (dBm/3kHz)	Result
	Lowest	-8.29	≤8.00	Pass
GFSK_2M	Middle	-8.17	≤8.00	Pass
	Highest	-8.22	≤8.00	Pass



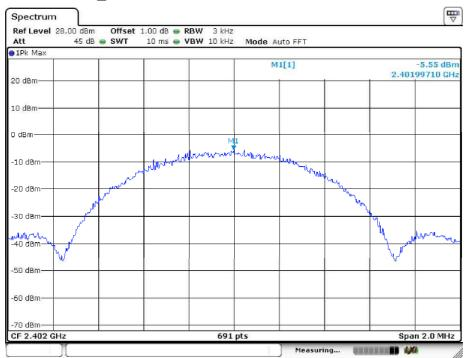


Report No.: HR/2020/C000403

32 of 76 Page:

4.6.2 **Test Plots**

GFSK 1M_Lowest Channel 4.6.2.1



Date: 24.DEC.2020 09:21:39





Report No.: HR/2020/C000403

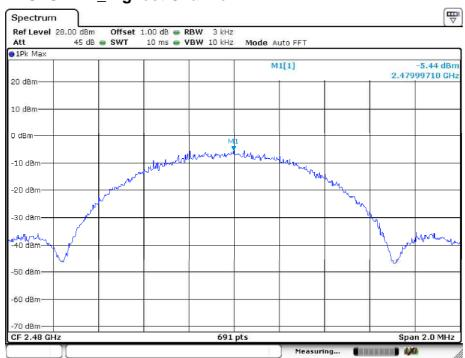
33 of 76 Page:

GFSK 1M_Middle Channel 4.6.2.2



Date: 24.DEC.2020 09:21:00

GFSK 1M_Highest Channel 4.6.2.3



Date: 24.DEC.2020 09:20:43



Unless otherwise agreed in writing, this document is issued by the Company subject to its General Conditions of Service printed overleaf, available on request or accessible at http://www.sgs.com/en/Terms-and-Conditions.aspx and, for electronic format documents, subject to Terms and Conditions for Electronic Documents at http://www.sgs.com/en/Terms-and-Conditions/Terms-e-Document.aspx. Attention is drawn to the limitation of liability, indemnification and jurisdiction issues defined therein. Any holder of this document is advised that information contained hereon reflects the Company's findings at the time of its intervention only and within the limits of Client's instructions, if any. The Company's sole responsibility is to its Client and this document does not exonerate parties to a transaction from exercising all their rights and obligations under the transaction documents. This document cannot be reproduced except in full, without prior written approval of the Company. Any unauthorized attention, forgety or falsification of the content or appearance of this document is unlawful and offenders may be prosecuted to the fullest extent of the law. Unless otherwise stated the results shown in this test report refer only to the sample(s) test and such sample(s) are retained for 30 days only.

Attention: To check the authenticity of testing /inspection report & certificate, please contact us at telephone: (86-755) 8307 1443, or email: CN.Doccheck@gs.com.

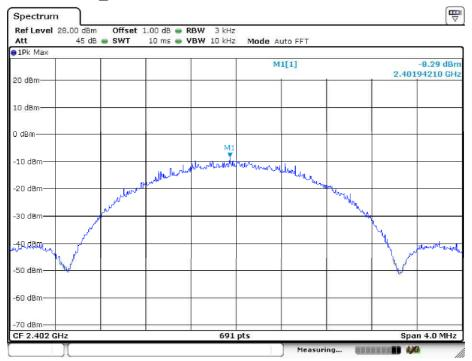
No.1 Workshop, M-10, Middle Section, Science & Technology Park, Shenzhen, China 518057 t (86-755) 26012053 f (86-755) 26710594 www.sgsgroup.com.cn 中国·深圳·科技园中区M-10栋一号厂房



Report No.: HR/2020/C000403

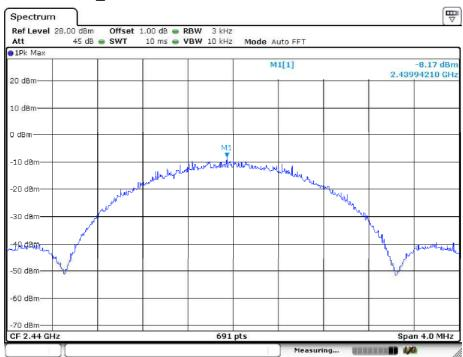
34 of 76 Page:

GFSK 2M Lowest Channel 4.6.2.4



Date: 24.DEC:2020 09:24:33

GFSK 2M Middle Channel 4.6.2.5



Date: 24.DEC.2020 09:25:18



Unless otherwise agreed in writing, this document is issued by the Company subject to its General Conditions of Service printed overleaf, available on request or accessible at http://www.sgs.com/en/Terms-and-Conditions.aspx and, for electronic format documents, subject to Terms and Conditions for Electronic Documents at http://www.sgs.com/en/Terms-and-Conditions/Terms-e-Document.aspx. Attention is drawn to the limitation of liability, indemnification and jurisdiction issues defined therein. Any holder of this document is advised that information contained hereon reflects the Company's findings at the time of its intervention only and within the limits of Client's instructions, if any. The Company's sole responsibility is to its Client and this document does not exonerate parties to a transaction from exercising all their rights and obligations under the transaction documents. This document cannot be reproduced except in full, without prior written approval of the Company. Any unauthorized attention, forgery or falsification of the content or appearance of this document is unlawful and offenders may be prosecuted to the fullest extent of the law. Unless otherwise stated the results shown in this test report refer only to the sample(s) tested and such sample(s) are retained for 30 days only.

Attention: To check the authenticity of testing /inspection report & certificate, please contact us at telephone: (86-755) 8307 1443, or email: CN.Doccheck@gs.com.

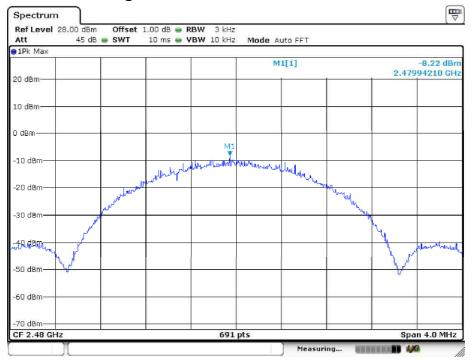
No.1 Workshop, M-10, Middle Section, Science & Technology Park, Shenzhen, China 518057 t (86-755) 26012053 f (86-755) 26710594 www.sgsgroup.com.cn 中国·深圳·科技园中区M-10栋一号厂房



Report No.: HR/2020/C000403

35 of 76 Page:

GFSK 2M_Highest Channel 4.6.2.6



Date: 24.DEC.2020 09:25:41





Report No.: HR/2020/C000403

36 of 76 Page:

4.7 Band-edge for RF Conducted Emissions

Test Requirement:	47 CFR Part 15C Section 15.247 (d)			
Test Method:	ANSI C63.10: 2013 Section 11.13			
Test Setup:	Spectrum Analyzer E.U.T Non-Conducted Table Ground Reference Plane			
Instruments Used:	Refer to section 6 for details			
Test Mode:	Transmitting with GFSK modulation.			
Limit:	In any 100 kHz bandwidth outside the frequency band in which the spread spectrum intentional radiator is operating, the radio frequency power that is produced by the intentional radiator shall be at least 20 dB below that in the 100 kHz bandwidth within the band that contains the highest level of the desired power, based on either an RF conducted or a radiated measurement.			
Test Results:	Pass			



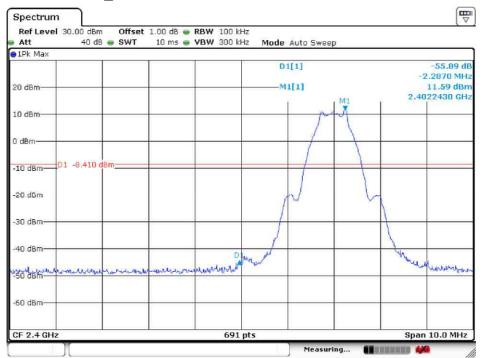


Report No.: HR/2020/C000403

Page: 37 of 76

4.7.1 Test Plots

4.7.1.1 GFSK 1M_Lowest Channel



Date: 16.DEC.2020 10:31:18





Report No.: HR/2020/C000403

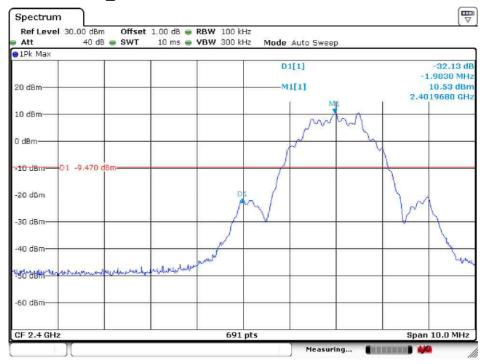
38 of 76 Page:

GFSK 1M_Highest Channel 4.7.1.2



Date: 16 DEC 2020 10:44:32

GFSK 2M Lowest Channel 4.7.1.3



Date: 16.DEC.2020 10:56:20



Unless otherwise agreed in writing, this document is issued by the Company subject to its General Conditions of Service printed overleaf, available on request or accessible at http://www.sgs.com/en/Terms-and-Conditions.aspx and, for electronic format documents, subject to Terms and Conditions for Electronic Documents at http://www.sgs.com/en/Terms-and-Conditions/Terms-e-Document.aspx. Attention is drawn to the limitation of liability, indemnification and jurisdiction issues defined therein. Any holder of this document is advised that information contained hereon reflects the Company's findings at the time of its intervention only and within the limits of Client's instructions, if any. The Company's sole responsibility is to its Client and this document does not exonerate parties to a transaction from exercising all their rights and obligations under the transaction documents. This document cannot be reproduced except in full, without prior written approval of the Company. Any unauthorized attention, forgety or falsification of the content or appearance of this document is unlawful and offenders may be prosecuted to the fullest extent of the law. Unless otherwise stated the results shown in this test report refer only to the sample(s) test and such sample(s) are retained for 30 days only.

Attention: To check the authenticity of testing /inspection report & certificate, please contact us at telephone: (86-755) 8307 1443, or email: CN.Doccheck@gs.com.

No.1 Workshop, M-10, Middle Section, Science & Technology Park, Shenzhen, China 518057 t (86-755) 26012053 f (86-755) 26710594 www.sgsgroup.com.cn 中国·深圳·科技园中区M-10栋一号厂房

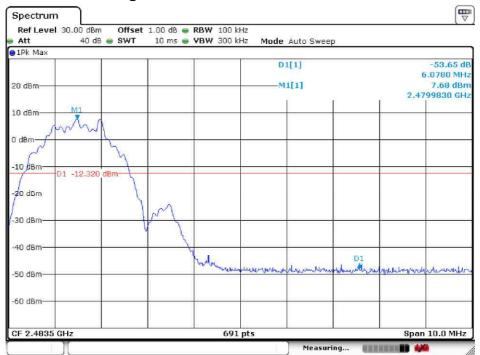
邮编: 518057 t (86-755) 26012053 f (86-755) 26710594 sgs.china@sgs.com



Report No.: HR/2020/C000403

39 of 76 Page:

GFSK 2M_Highest Channel 4.7.1.4



Date: 16.DEC.2020 11:00:20





Report No.: HR/2020/C000403

40 of 76 Page:

4.8 RF Conducted Spurious Emissions

Test Requirement:	47 CFR Part 15C Section 15.247 (d)					
Test Method:	ANSI C63.10: 2013 Section 11.11					
Test Setup:	Spectrum Analyzer E.U.T Non-Conducted Table Ground Reference Plane					
Instruments Used:	Refer to section 6 for details					
Test Mode:	Transmitting with GFSK modulation.					
Limit:	In any 100 kHz bandwidth outside the frequency band in which the spread spectrum intentional radiator is operating, the radio frequency power that is produced by the intentional radiator shall be at least 20 dB below that in the 100 kHz bandwidth within the band that contains the highest level of the desired power, based on either an RF conducted or a radiated measurement.					
Test Results:	Pass					



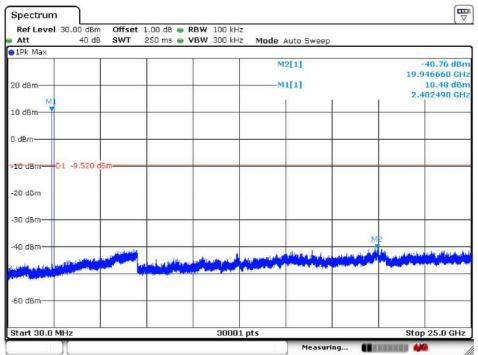


Report No.: HR/2020/C000403

Page: 41 of 76

4.8.1 Test Plots

4.8.1.1 GFSK 1M_Lowest Channel



Date: 17.DEC.2020 11:48:54

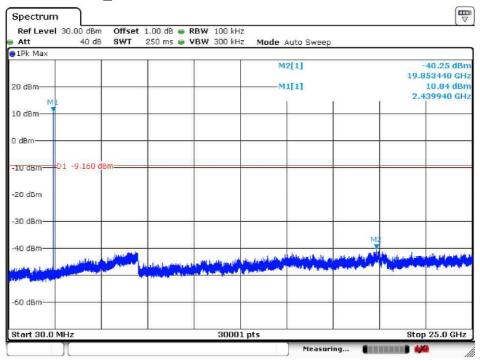




Report No.: HR/2020/C000403

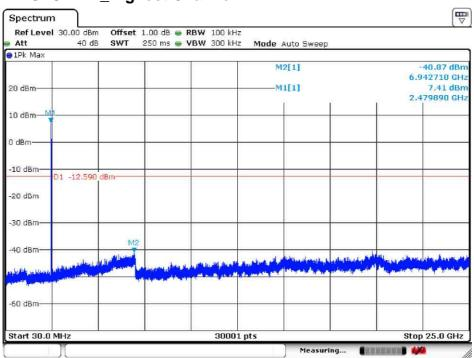
42 of 76 Page:

GFSK 1M_Middle Channel 4.8.1.2



Date: 17 DEC 2020 11:50:31

GFSK 1M_Highest Channel 4.8.1.3



Date: 17.DEC.2020 11:51:11



Unless otherwise agreed in writing, this document is issued by the Company subject to its General Conditions of Service printed overleaf, available on request or accessible at http://www.sgs.com/en/Terms-and-Conditions.aspx and, for electronic format documents, subject to Terms and Conditions for Electronic Documents at http://www.sgs.com/en/Terms-and-Conditions/Terms-e-Document.aspx. Attention is drawn to the limitation of liability, indemnification and jurisdiction issues defined therein. Any holder of this document is advised that information contained hereon reflects the Company's findings at the time of its intervention only and within the limits of Client's instructions, if any. The Company's sole responsibility is to its Client and this document does not exonerate parties to a transaction from exercising all their rights and obligations under the transaction documents. This document cannot be reproduced except in full, without prior written approval of the Company. Any unauthorized attention, forgety or falsification of the content or appearance of this document is unlawful and offenders may be prosecuted to the fullest extent of the law. Unless otherwise stated the results shown in this test report refer only to the sample(s) test and such sample(s) are retained for 30 days only.

Attention: To check the authenticity of testing /inspection report & certificate, please contact us at telephone: (86-755) 8307 1443, or email: CN.Doccheck@gs.com.

No.1 Workshop, M-10, Middle Section, Science & Technology Park, Shenzhen, China 518057 t (86-755) 26012053 f (86-755) 26710594 www.sgsgroup.com.cn 中国·深圳·科技园中区M-10栋一号厂房

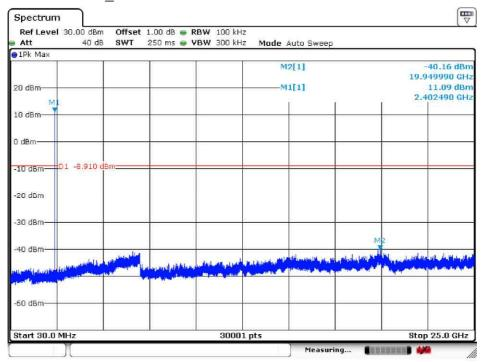
邮编: 518057 t (86-755) 26012053 f (86-755) 26710594 sgs.china@sgs.com



Report No.: HR/2020/C000403

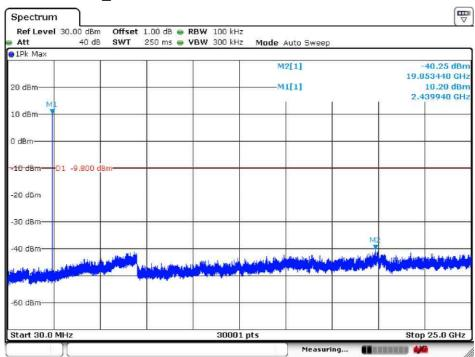
43 of 76 Page:

GFSK 2M Lowest Channel 4.8.1.4



Date: 17.DEC.2020 11:49:32

GFSK 2M Middle Channel 4.8.1.5



Date: 17.DEC.2020 11:50:13



Unless otherwise agreed in writing, this document is issued by the Company subject to its General Conditions of Service printed overleaf, available on request or accessible at http://www.sgs.com/en/Terms-and-Conditions.aspx and, for electronic format documents, subject to Terms and Conditions for Electronic Documents at http://www.sgs.com/en/Terms-and-Conditions/Terms-e-Document.aspx. Attention is drawn to the limitation of liability, indemnification and jurisdiction issues defined therein. Any holder of this document is advised that information contained hereon reflects the Company's findings at the time of its intervention only and within the limits of Client's instructions, if any. The Company's sole responsibility is to its Client and this document does not exonerate parties to a transaction from exercising all their rights and obligations under the transaction documents. This document cannot be reproduced except in full, without prior written approval of the Company. Any unauthorized attention, forgety or falsification of the content or appearance of this document is unlawful and offenders may be prosecuted to the fullest extent of the law. Unless otherwise stated the results shown in this test report refer only to the sample(s) test and such sample(s) are retained for 30 days only.

Attention: To check the authenticity of testing /inspection report & certificate, please contact us at telephone: (86-755) 8307 1443, or email: CN.Doccheck@gs.com.

No.1 Workshop, M-10, Middle Section, Science & Technology Park, Shenzhen, China 518057 t (86-755) 26012053 f (86-755) 26710594 www.sgsgroup.com.cn 中国·深圳·科技园中区M-10栋一号厂房

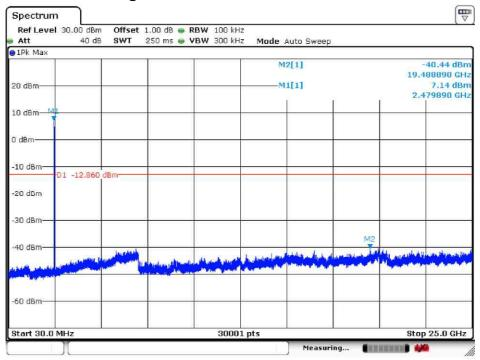
邮编: 518057 t (86-755) 26012053 f (86-755) 26710594 sgs.china@sgs.com



Report No.: HR/2020/C000403

44 of 76 Page:

GFSK 2M_Highest Channel 4.8.1.6



Date: 17.DEC.2020 11:52:33

Remark:

Scan from 9kHz to 25GHz, the disturbance between 9KHz to 30MHz was very low, and the above harmonics were the highest point could be found when testing, The amplitude of spurious emissions from the radiator which are attenuated more than 20dB below the limit need not be reported.





Report No.: HR/2020/C000403

45 of 76 Page:

4.9 Radiated Spurious Emissions

Test Requirement:	47 CFR Part 15C Section	n 15.209 and 15.20	05				
Test Method:	ANSI C63.10 :2013 Sect	ion 11.12					
Test Site:	Measurement Distance:	3m (Semi-Anechoi	ic Chamber)				
Receiver Setup:	Frequency	Detector	RBW	VBW	Remark		
	0.009MHz-0.090MHz	Peak	10kHz	30kHz	Peak		
	0.009MHz-0.090MHz	Average	10kHz	30kHz	Average		
	0.090MHz-0.110MHz	Quasi-peak	10kHz	30kHz	Quasi-peak		
	0.110MHz-0.490MHz	Peak	10kHz	30kHz	Peak		
	0.110MHz-0.490MHz	Average	10kHz	30kHz	Average		
	0.490MHz -30MHz	Quasi-peak	10kHz	30kHz	Quasi-peak		
	30MHz-1GHz	Quasi-peak	120kHz	300kHz	Quasi-peak		
	Above 1CHz	Peak	1MHz	3MHz	Peak		
	Above 1GHz	Peak	1MHz	10Hz	Average		
Limit:	Frequency	Field strength (microvolt/meter)	Limit (dBuV/m)	Remark	Measurement distance (m)		
	0.009MHz-0.490MHz	2400/F(kHz)	-	-	300		
	0.490MHz-1.705MHz	24000/F(kHz)	-	-	30		
	1.705MHz-30MHz	30	-	-	30		
	30MHz-88MHz	100	40.0	Quasi-peak	3		
	88MHz-216MHz	150	43.5	Quasi-peak	3		
	216MHz-960MHz	200	46.0	Quasi-peak	3		
	960MHz-1GHz	500	54.0	Quasi-peak	3		
	Above 1GHz	500	54.0	Average	3		
	Remark: 15.35(b),Unless otherwise specified, the limit on peak radio frequency emissions is 20dB above the maximum permitted average emission limit applicable to the equipment under test. This peak limit applies to the total peak emission level radiated by the device.						

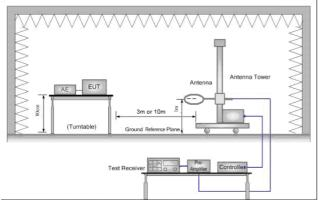




Report No.: HR/2020/C000403

46 of 76 Page:

Test Setup:



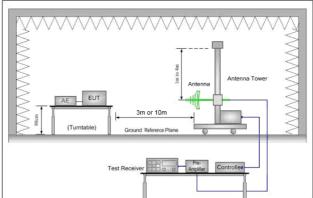


Figure 1. Below 30MHz

Figure 2. 30MHz to 1GHz

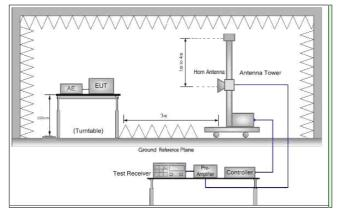


Figure 3. Above 1 GHz

Test Procedure:

- For below 1GHz, the EUT was placed on the top of a rotating table 0.8 meters above the ground at a 3 or 10 meter semi-anechoic camber. The table was rotated 360 degrees to determine the position of the highest radiation.
- For above 1GHz, the EUT was placed on the top of a rotating table 1.5 meters above the ground at a 3 meter semi-anechoic camber. The table was rotated 360 degrees to determine the position of the highest radiation
- c. The EUT was set 3 or 10 meters away from the interference-receiving antenna, which was mounted on the top of a variable-height antenna tower.
- d. The antenna height is varied from one meter to four meters above the ground to determine the maximum value of the field strength. Both horizontal and vertical polarizations of the antenna are set to make the measurement.
- e. Use the following spectrum analyzer settings:
 - Span shall wide enough to fully capture the emission being (1) measured:
 - (2)Set RBW=100 kHz for f < 1 GHz, RBW=1MHz for f>1GHz; VBW ≥ RBW; Sweep = auto;
 - For average measurement: use duty cycle correction factor (3)method per 15.35(c).



Unless otherwise agreed in writing, this document is issued by the Company subject to its General Conditions of Service printed overleaf, available on request or accessible at http://www.sgs.com/en/Terms-and-Conditions.aspx and, for electronic format documents, subject to Terms and Conditions for Electronic Documents at http://www.sgs.com/en/Terms-and-Conditions/Terms-e-Document.aspx. Attention is drawn to the limitation of liability, indemnification and jurisdiction issues defined therein. Any holder of this document is advised that information contained hereon reflects the Company's findings at the time of its intervention only and within the limits of Client's instructions, if any. The Company's sole responsibility is to its Client and this document does not exonerate parties to a transaction from exercising all their rights and obligations under the transaction documents. This document cannot be reproduced except in full, without prior written approval of the Company. Any unauthorized alteration, forgery or falsification of the content or appearance of this document is unlawful and offenders may be prosecuted to the fullest extent of the law. Unless otherwise stated the results shown in this test report refer only to the sample(s) tested and such sample(s) are retained for 30 days only.

Attention:To check the authenticity of testing inspection report & certificate, please contact us at telephone: (86-755)8307 1443, **Attention:**To check the authenticity of testing inspection report & certificate, please contact us at telephone: (86-755)8307 1443, **Totalon:**

Detector function = peak; Trace = max hold for peak



Report No.: HR/2020/C000403

47 of 76 Page:

	. s.gs s s
	Duty cycle = On time/100 milliseconds
	On time = N 1 *L 1 +N 2 *L 2 ++N n-1 *LN n-1 +N n *L n
	Where N 1 is number of type 1 pulses, L 1 is length of type 1 pulses, etc.
	Average Emission Level = Peak Emission Level + 20*log(Duty cycle)
	f. For each suspected emission, the EUT was arranged to its worst case and then the antenna was tuned to heights from 1 meter to 4 meters(for the test frequency of below 30MHz, the antenna was tuned to heights 1 meter) and the rotatable table was turned from 0 degrees to 360 degrees to find the maximum reading.
	g. The test-receiver system was set to Peak Detect Function and Specified Bandwidth with Maximum Hold Mode.
	h. If the emission level of the EUT in peak mode was 10dB lower than the limit specified, then testing could be stopped and the peak values of the EUT would be reported. Otherwise the emissions that did not have 10dB margin would be re-tested one by one using peak, quasi-peak or average method as specified and then reported in a data sheet.
	i. Test the EUT in the lowest channel, the middle channel ,the Highest channel.
	j. The radiation measurements are performed in X, Y, Z axis positioning for Transmitting mode, And found the X axis positioning which it is worse case.
	k. Repeat above procedures until all frequencies measured was complete.
Cyplomatomy Toot Mode	Transportation with CECK mandulation
Exploratory Test Mode:	Transmitting with GFSK modulation. Charge + Transmitting mode.
Final Test Mode:	Transmitting with GFSK modulation.
	Pretest the EUT at Charge + Transmitting mode,
	For below 1GHz part, through pre-scan, the worst case is the lowest channel. Only the worst case is recorded in the report.
Instruments Used:	Refer to section 6 for details
Test Results:	Pass

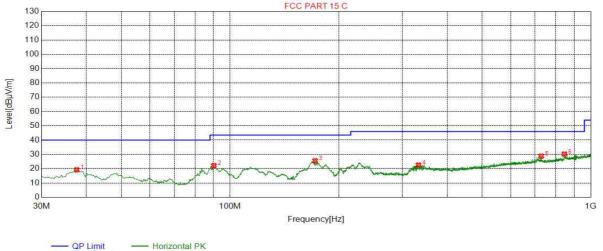




Report No.: HR/2020/C000403

Page: 48 of 76





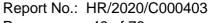
Suspected List

QP Detector

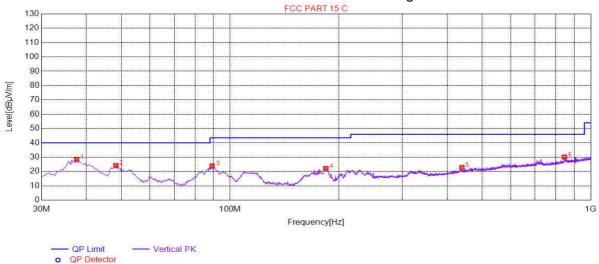
Ouspec	JIEU LISI									
Suspected List										
NO.	Freq.	Level	Factor	Limit	Margin	Height	Angle	Polarity		
110.	[MHz]	[dBµV/m]	[dB]	[dBµV/m]	[dB]	[cm]	[°]	lolarity		
1	37.5675	19.27	-29.13	40.00	20.73	200	234	Horizontal		
2	90.1520	22.23	-33.69	43.50	21.27	200	262	Horizontal		
3	172.036	25.60	-33.89	43.50	17.90	200	219	Horizontal		
4	332.894	22.61	-27.33	46.00	23.39	100	84	Horizontal		
5	728.539	28.81	-18.84	46.00	17.19	100	196	Horizontal		
6	844.963	30.24	-16.97	46.00	15.76	200	132	Horizontal		











Suspected List

Suspected List										
NO	Freq.	Level	Factor	Limit	Margin	Height	Angle	Dala vite e		
NO.	[MHz]	[dBµV/m]	[dB]	[dBµV/m]	[dB]	[cm]	[°]	Polarity		
1	37.5675	28.48	-29.13	40.00	11.52	100	14	Vertical		
2	48.2396	24.26	-30.38	40.00	15.74	100	350	Vertical		
3	89.1818	23.98	-33.91	43.50	19.52	100	100	Vertical		
4	184.260	22.18	-32.85	43.50	21.32	100	25	Vertical		
5	439.421	22.87	-24.56	46.00	23.13	100	298	Vertical		
6	844.963	30.18	-16.97	46.00	15.82	200	110	Vertical		



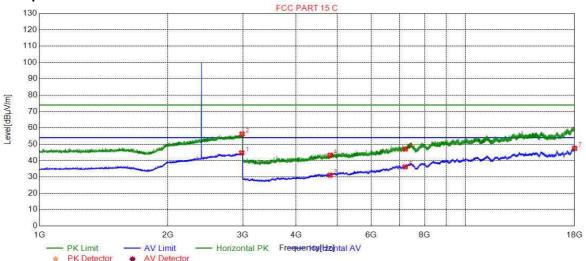


Report No.: HR/2020/C000403

Page: 50 of 76

4.9.2 Transmitter Emission above 1GHz 4.9.3 BLE_1M_Channel 0

Test Graph



Suspected List

Suspe	Suspected List								
NO.	Freq. [MHz]	Level [dBµV/m]	Limit [dBµV/m]	Margin [dB]	Height [cm]	Angle [°]	Polarity		
1	2981.495	44.74	54.00	9.26	150	123	Horizontal		
2	2988.497	56.22	74.00	17.78	150	311	Horizontal		
3	4804.000	31.11	54.00	22.89	150	14	Horizontal		
4	4804.000	43.26	74.00	30.74	150	304	Horizontal		
5	7206.000	47.05	74.00	26.95	150	185	Horizontal		
6	7206.000	36.17	54.00	17.83	150	30	Horizontal		
7	17991.74	47.49	54.00	6.51	150	322	Horizontal		

Final Data List



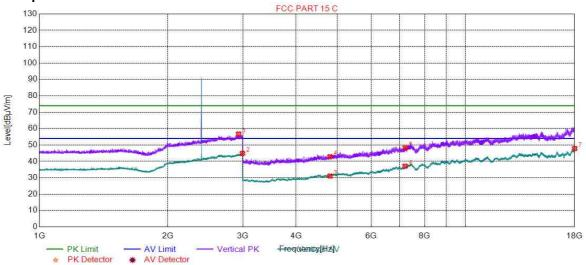


Report No.: HR/2020/C000403

Page: 51 of 76

4.9.4 BLE_1M_Channel 0

Test Graph



Suspected List

Suspe	Suspected List									
NO.	Freq. [MHz]	Level [dBµV/m]	Limit [dBµV/m]	Margin [dB]	Height [cm]	Angle [°]	Polarity			
1	2931.983	56.73	74.00	17.27	150	253	Vertical			
2	2993.498	44.89	54.00	9.11	150	154	Vertical			
3	4804.000	31.07	54.00	22.93	150	193	Vertical			
4	4804.000	42.90	74.00	31.10	150	227	Vertical			
5	7206.000	48.25	74.00	25.75	150	6	Vertical			
6	7206.000	37.11	54.00	16.89	150	346	Vertical			
7	17998.49	47.88	54.00	6.12	150	176	Vertical			

Final Data List



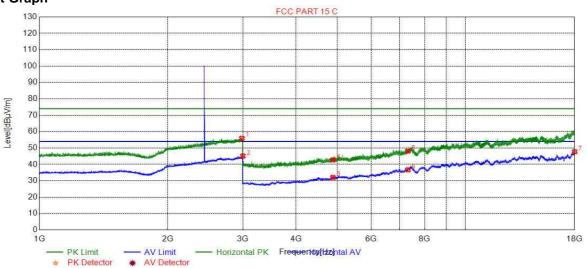


Report No.: HR/2020/C000403

Page: 52 of 76

4.9.5 **BLE_1M_Channel 19**

Test Graph



Suspected List

Suspe	Suspected List									
NO.	Freq. [MHz]	Level [dBµV/m]	Limit [dBµV/m]	Margin [dB]	Height [cm]	Angle [°]	Polarity			
1	2984.996	55.93	74.00	18.07	150	201	Horizontal			
2	3000.000	45.08	54.00	8.92	150	222	Horizontal			
3	4880.000	32.02	54.00	21.98	150	30	Horizontal			
4	4880.000	42.72	74.00	31.28	150	30	Horizontal			
5	7320.000	48.11	74.00	25.89	150	287	Horizontal			
6	7320.000	36.71	54.00	17.29	150	150	Horizontal			
7	17998.49	47.74	54.00	6.26	150	304	Horizontal			

Final Data List



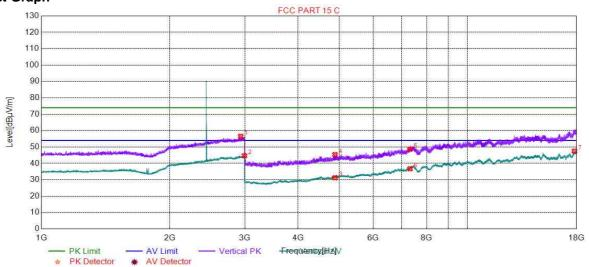


Report No.: HR/2020/C000403

Page: 53 of 76

4.9.6 BLE_1M_Channel 19

Test Graph



Suspected List

Suspe	Suspected List									
NO.	Freq. [MHz]	Level [dBµV/m]	Limit [dBµV/m]	Margin [dB]	Height [cm]	Angle [°]	Polarity			
1	2932.983	56.51	74.00	17.49	150	9	Vertical			
2	2993.998	44.65	54.00	9.35	150	206	Vertical			
3	4880.000	31.26	54.00	22.74	150	346	Vertical			
4	4880.000	45.38	74.00	28.62	150	227	Vertical			
5	7320.000	48.62	74.00	25.38	150	5	Vertical			
6	7320.000	36.74	54.00	17.26	150	244	Vertical			
7	17785.48	47.50	54.00	6.50	150	312	Vertical			

Final Data List





Report No.: HR/2020/C000403

Page: 54 of 76

4.9.7 BLE_1M_Channel 39

Test Graph



Suspected List

Suspe	Suspected List									
NO.	Freq. [MHz]	Level [dBµV/m]	Limit [dBµV/m]	Margin [dB]	Height [cm]	Angle [°]	Polarity			
1	2990.497	56.24	74.00	17.76	150	159	Horizontal			
2	2997.499	44.99	54.00	9.01	150	284	Horizontal			
3	4960.000	31.38	54.00	22.62	150	83	Horizontal			
4	4960.000	42.01	74.00	31.99	150	237	Horizontal			
5	7440.000	48.39	74.00	25.61	150	152	Horizontal			
6	7440.000	37.94	54.00	16.06	150	220	Horizontal			
7	17991.74	47.54	54.00	6.46	150	237	Horizontal			

Final Data List



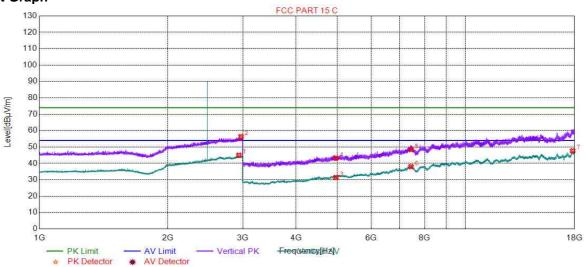


Report No.: HR/2020/C000403

Page: 55 of 76

4.9.8 BLE_1M_Channel 39

Test Graph



Suspected List

Suspe	Suspected List									
NO.	Freq. [MHz]	Level [dBµV/m]	Limit [dBµV/m]	Margin [dB]	Height [cm]	Angle [°]	Polarity			
1	2936.984	44.98	54.00	9.02	150	294	Vertical			
2	2970.992	56.31	74.00	17.69	150	336	Vertical			
3	4960.000	31.38	54.00	22.62	150	106	Vertical			
4	4960.000	43.17	74.00	30.83	150	312	Vertical			
5	7440.000	48.39	74.00	25.61	150	20	Vertical			
6	7440.000	37.98	54.00	16.02	150	20	Vertical			
7	17804.24	47.65	54.00	6.35	150	106	Vertical			

Final Data List



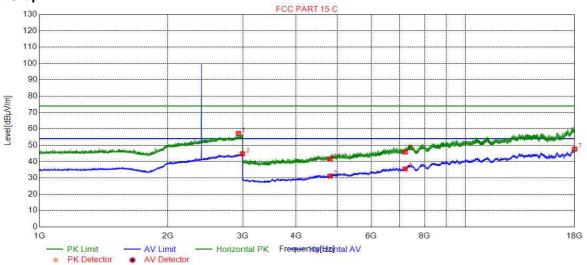


Report No.: HR/2020/C000403

Page: 56 of 76

4.9.9 BLE-2.0_Channel 0

Test Graph



Suspected List

Suspe	Suspected List									
NO.	Freq. [MHz]	Level [dBµV/m]	Limit [dBµV/m]	Margin [dB]	Height [cm]	Angle [°]	Polarity			
1	2929.982	57.22	74.00	16.78	150	175	Horizontal			
2	2992.998	44.79	54.00	9.21	150	29	Horizontal			
3	4804.000	31.16	54.00	22.84	150	286	Horizontal			
4	4804.000	41.52	74.00	32.48	150	337	Horizontal			
5	7206.000	45.85	74.00	28.15	150	183	Horizontal			
6	7206.000	35.54	54.00	18.46	150	218	Horizontal			
7	17997.74	47.66	54.00	6.34	150	183	Horizontal			

Final Data List



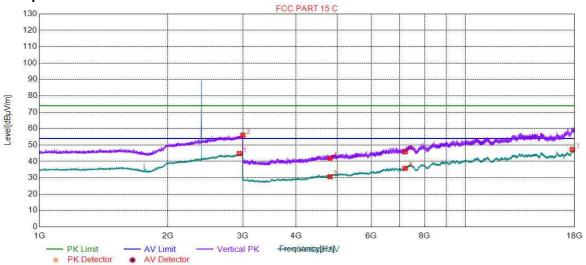


Report No.: HR/2020/C000403

Page: 57 of 76

4.9.10 BLE-2.0_Channel 0

Test Graph



Suspected List

Suspe	Suspected List									
NO.	Freq. [MHz]	Level [dBµV/m]	Limit [dBµV/m]	Margin [dB]	Height [cm]	Angle [°]	Polarity			
1	2945.486	44.81	54.00	9.19	150	253	Vertical			
2	2999.499	56.01	74.00	17.99	150	13	Vertical			
3	4804.000	30.64	54.00	23.36	150	261	Vertical			
4	4804.000	41.99	74.00	32.01	150	109	Vertical			
5	7206.000	45.80	74.00	28.20	150	211	Vertical			
6	7206.000	35.74	54.00	18.26	150	329	Vertical			
7	17772.73	47.25	54.00	6.75	150	92	Vertical			

Final Data List



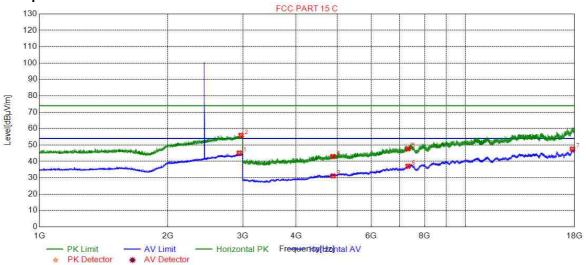


Report No.: HR/2020/C000403

Page: 58 of 76

4.9.11 BLE-2.0_Channel 19

Test Graph



Suspected List

Suspe	Suspected List									
NO.	Freq. [MHz]	Level [dBµV/m]	Limit [dBµV/m]	Margin [dB]	Height [cm]	Angle [°]	Polarity			
1	2942.485	45.12	54.00	8.88	150	239	Horizontal			
2	2971.492	55.87	74.00	18.13	150	239	Horizontal			
3	4880.000	31.14	54.00	22.86	150	99	Horizontal			
4	4880.000	43.00	74.00	31.00	150	273	Horizontal			
5	7320.000	47.72	74.00	26.28	150	273	Horizontal			
6	7320.000	37.09	54.00	16.91	150	30	Horizontal			
7	17784.73	47.51	54.00	6.49	150	82	Horizontal			

Final Data List



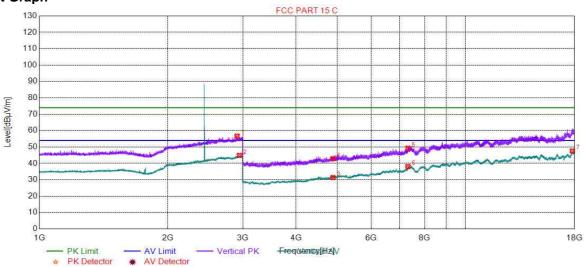


Report No.: HR/2020/C000403

Page: 59 of 76

4.9.12 BLE-2.0_Channel 19

Test Graph



Suspected List

Suspe	Suspected List									
NO.	Freq. [MHz]	Level [dBµV/m]	Limit [dBµV/m]	Margin [dB]	Height [cm]	Angle [°]	Polarity			
1	2908.977	56.68	74.00	17.32	150	294	Vertical			
2	2944.486	44.87	54.00	9.13	150	127	Vertical			
3	4880.000	31.41	54.00	22.59	150	262	Vertical			
4	4880.000	42.91	74.00	31.09	150	228	Vertical			
5	7320.000	49.32	74.00	24.68	150	211	Vertical			
6	7320.000	38.09	54.00	15.91	150	8	Vertical			
7	17771.98	47.59	54.00	6.41	150	211	Vertical			

Final Data List



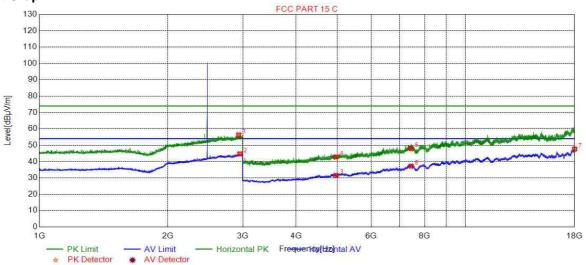


Report No.: HR/2020/C000403

Page: 60 of 76

4.9.13 BLE-2.0_Channel 39

Test Graph



Suspected List

Suspe	Suspected List									
NO.	Freq. [MHz]	Level [dBµV/m]	Limit [dBµV/m]	Margin [dB]	Height [cm]	Angle [°]	Polarity			
1	2934.483	56.28	74.00	17.72	150	50	Horizontal			
2	2954.488	44.75	54.00	9.25	150	29	Horizontal			
3	4960.000	31.57	54.00	22.43	150	149	Horizontal			
4	4960.000	42.81	74.00	31.19	150	14	Horizontal			
5	7440.000	47.89	74.00	26.11	150	302	Horizontal			
6	7440.000	37.21	54.00	16.79	150	268	Horizontal			
7	17996.24	47.68	54.00	6.32	150	234	Horizontal			

Final Data List



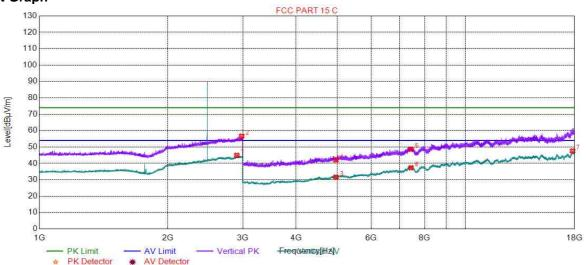


Report No.: HR/2020/C000403

61 of 76 Page:

4.9.14 BLE-2.0 Channel 39

Test Graph



Suspected List

Suspe	Suspected List									
NO.	Freq. [MHz]	Level [dBµV/m]	Limit [dBµV/m]	Margin [dB]	Height [cm]	Angle [°]	Polarity			
1	2903.976	44.94	54.00	9.06	150	104	Vertical			
2	2981.495	56.63	74.00	17.37	150	51	Vertical			
3	4960.000	31.63	54.00	22.37	150	296	Vertical			
4	4960.000	42.03	74.00	31.97	150	313	Vertical			
5	7440.000	48.62	74.00	25.38	150	296	Vertical			
6	7440.000	37.30	54.00	16.70	150	262	Vertical			
7	17796.73	47.58	54.00	6.42	150	211	Vertical			

Final Data List

Remark:

- 1) The field strength is calculated by adding the Antenna Factor, Cable Factor & Preamplifier. The basic equation with a sample calculation is as follows:
 - Final Test Level = Receiver Reading + Antenna Factor + Cable Factor Preamplifier Factor
- 2) Scan from 9kHz to 25GHz, the disturbance between 9KHz to 30MHz and 18GHz to 25GHz was very low, and the above harmonics were the highest point could be found when testing, The amplitude of spurious emissions from the radiator which are attenuated more than 20dB below the limit need not be reported.
- As shown in this section, for frequencies above 1GHz, the field strength limits are based on average limits. However, the peak field strength of any emission shall not exceed the maximum permitted average limits specified above by more than 20 dB under any condition of modulation. So, only the peak measurements were shown in the report.
- 4) All Modes have been tested, but only the worst case data displayed in this report.



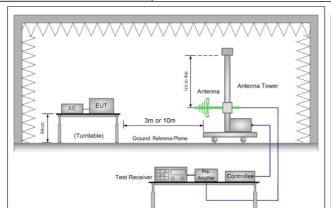


Report No.: HR/2020/C000403

Page: 62 of 76

4.10Restricted bands around fundamental frequency

Test Requirement:	47 CFR Part 15C Section	15.209 and 15.205		
Test Method:	ANSI C63.10: 2013 Sectio	n 11.12		
Test Site:	Measurement Distance: 3r	n (Semi-Anechoic Chamb	per)	
Limit:	Frequency	Limit (dBuV/m)	Remark	
	30MHz-88MHz	40.0	Quasi-peak	
	88MHz-216MHz	43.5	Quasi-peak	
	216MHz-960MHz	46.0	Quasi-peak	
	960MHz-1GHz	54.0	Quasi-peak	
	Above 1GHz	54.0	Average Value	
	Above IGHZ	74.0	Peak Value	
Test Setup:				



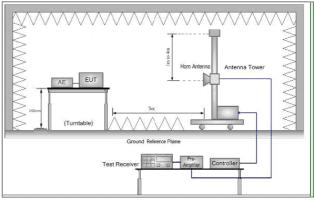


Figure 1. 30MHz to 1GHz

Figure 2. Above 1 GHz

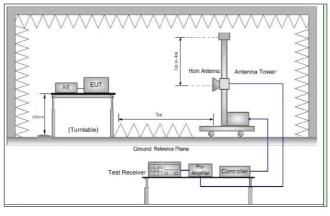


Figure 3. Above 1 GHz





Report No.: HR/2020/C000403

Page: 63 of 76

	Page: 63 01 76
Test Procedure:	a. For below 1GHz, the EUT was placed on the top of a rotating table 0.8 meters above the ground at a 3 or 10 meter semi-anechoic camber. The table was rotated 360 degrees to determine the position of the highest radiation.
	b. For above 1GHz, the EUT was placed on the top of a rotating table 1.5 meters above the ground at a 3 meter semi-anechoic camber. The table was rotated 360 degrees to determine the position of the highest radiation.
	c. The EUT was set 3 or 10 meters away from the interference-receiving antenna, which was mounted on the top of a variable-height antenna tower.
	d. The antenna height is varied from one meter to four meters above the ground to determine the maximum value of the field strength. Both horizontal and vertical polarizations of the antenna are set to make the measurement.
	e. For each suspected emission, the EUT was arranged to its worst case and then the antenna was tuned to heights from 1 meter to 4 meters and the rotatable table was turned from 0 degrees to 360 degrees to find the maximum reading.
	f. The test-receiver system was set to Peak Detect Function and Specified Bandwidth with Maximum Hold Mode.
	g. Place a marker at the end of the restricted band closest to the transmit frequency to show compliance. Also measure any emissions in the restricted bands. Save the spectrum analyzer plot. Repeat for each power and modulation for lowest and highest channel
	h. Test the EUT in the lowest channel, the Highest channel
	i. The radiation measurements are performed in X, Y, Z axis positioning for Transmitting mode, And found the X axis positioning which it is worse case.
	j. Repeat above procedures until all frequencies measured was complete.
Test Configuration:	Peak Measurements Above 1000 MHz
	• RBW = 1 MHz
	VBW ≥ 3 MHz
	Detector = Peak
	• Sweep time = auto
	• Trace mode = max hold
	Average Measurements Above 1000MHz
	• RBW = 1 MHz
	 VBW = 10 Hz, when duty cycle is no less than 98 percent. VBW ≥ 1/T, when duty cycle is less than 98 percent where T is the minimum
	transmission duration over which the transmitter is on and is transmitting at its maximum power control level for the tested mode of operation.
Exploratory Test Mode:	Transmitting with GFSK modulation.
	Charge + Transmitting mode.
Final Test Mode:	Transmitting with GFSK modulation.
	Pretest the EUT at Charge + Transmitting mode.
	Only the worst case is recorded in the report.
Instruments Used:	Refer to section 6 for details
Test Results:	Pass



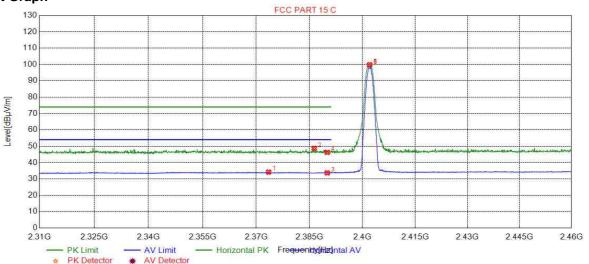


Report No.: HR/2020/C000403

Page: 64 of 76

Test plots 4.10.1 BLE_1M_Channel 0 4.10.2

Test Graph



Suspected List

Suspe	Suspected List									
NO.	Freq. [MHz]	Level [dBµV/m]	Limit [dBµV/m]	Margin [dB]	Height [cm]	Angle [°]	Polarity			
1	2373.481	34.18	54.00	19.82	150	197	Horizontal			
2	2386.313	48.71	74.00	25.29	150	170	Horizontal			
3	2390.000	33.68	54.00	20.32	150	63	Horizontal			
4	2390.000	46.27	74.00	27.73	150	312	Horizontal			
5	2402.000	99.87	0.00	-99.87	150	315	Horizontal			
6	2402.000	99.33	0.00	-99.33	150	315	Horizontal			

Final Data List



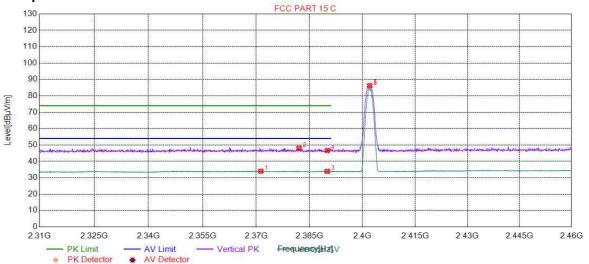


Report No.: HR/2020/C000403

Page: 65 of 76

4.10.3 BLE_1M_Channel 0

Test Graph



Suspected List

Suspe	Suspected List									
NO.	Freq. [MHz]	Level [dBµV/m]	Limit [dBµV/m]	Margin [dB]	Height [cm]	Angle [°]	Polarity			
1	2371.305	34.02	54.00	19.98	150	346	Vertical			
2	2382.036	48.06	74.00	25.94	150	278	Vertical			
3	2390.000	33.92	54.00	20.08	150	1	Vertical			
4	2390.000	46.66	74.00	27.34	150	225	Vertical			
5	2402.000	86.26	0.00	-86.26	150	266	Vertical			
6	2402.000	85.65	0.00	-85.65	150	266	Vertical			

Final Data List



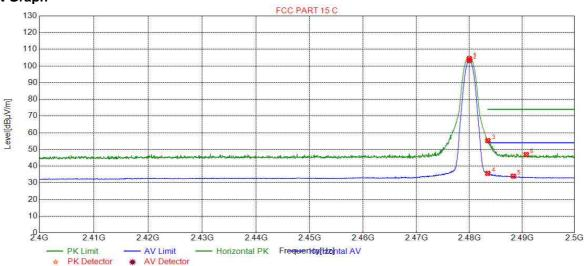


Report No.: HR/2020/C000403

Page: 66 of 76

4.10.4 BLE_1M_Channel 39

Test Graph



Suspected List

Suspe	Suspected List									
NO.	Freq. [MHz]	Level [dBµV/m]	Limit [dBµV/m]	Margin [dB]	Height [cm]	Angle [°]	Polarity			
1	2480.000	104.42	0.00	-104.42	150	212	Horizontal			
2	2480.000	103.30	0.00	-103.30	150	216	Horizontal			
3	2483.500	55.28	74.00	18.72	150	208	Horizontal			
4	2483.500	35.64	54.00	18.36	150	212	Horizontal			
5	2488.344	34.00	54.00	20.00	150	243	Horizontal			
6	2490.795	46.93	74.00	27.07	150	289	Horizontal			

Final Data List



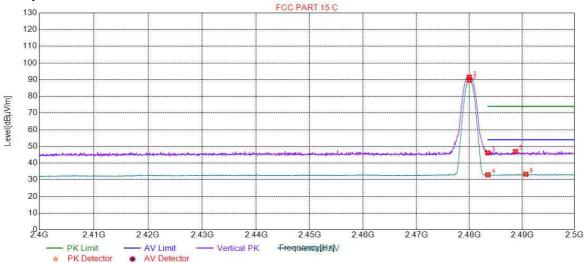


Report No.: HR/2020/C000403

Page: 67 of 76

4.10.5 BLE_1M_Channel 39

Test Graph



Suspected List

Suspe	Suspected List									
NO.	Freq. [MHz]	Level [dBµV/m]	Limit [dBµV/m]	Margin [dB]	Height [cm]	Angle [°]	Polarity			
1	2480.000	91.52	0.00	-91.52	150	43	Vertical			
2	2480.000	89.75	0.00	-89.75	150	43	Vertical			
3	2483.500	46.13	74.00	27.87	150	270	Vertical			
4	2483.500	33.01	54.00	20.99	150	43	Vertical			
5	2488.744	47.01	74.00	26.99	150	343	Vertical			
6	2490.695	33.39	54.00	20.61	150	24	Vertical			

Final Data List



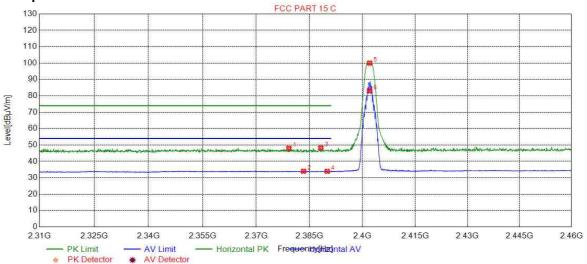


Report No.: HR/2020/C000403

Page: 68 of 76

4.10.6 BLE_2M_Channel 0

Test Graph



Suspected List

Suspe	Suspected List									
NO.	Freq. [MHz]	Level [dBµV/m]	Limit [dBµV/m]	Margin [dB]	Height [cm]	Angle [°]	Polarity			
1	2379.184	48.03	74.00	25.97	150	250	Horizontal			
2	2383.311	33.99	54.00	20.01	150	333	Horizontal			
3	2388.189	48.27	74.00	25.73	150	71	Horizontal			
4	2390.000	33.94	54.00	20.06	150	71	Horizontal			
5	2402.000	100.01	0.00	-100.01	150	216	Horizontal			
6	2402.000	83.02	0.00	-83.02	150	59	Horizontal			

Final Data List



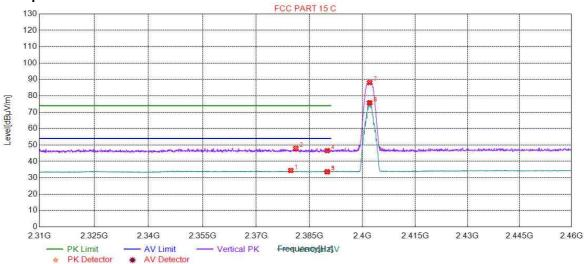


Report No.: HR/2020/C000403

Page: 69 of 76

4.10.7 BLE_2M_Channel 0

Test Graph



Suspected List

Suspe	Suspected List								
NO.	Freq. [MHz]	Level [dBµV/m]	Limit [dBµV/m]	Margin [dB]	Height [cm]	Angle [°]	Polarity		
1	2379.709	34.44	54.00	19.56	150	174	Vertical		
2	2381.135	47.95	74.00	26.05	150	139	Vertical		
3	2390.000	33.66	54.00	20.34	150	182	Vertical		
4	2390.000	46.56	74.00	27.44	150	162	Vertical		
5	2390.000	33.66	54.00	20.34	150	182	Vertical		
6	2402.000	75.72	0.00	-75.72	150	154	Vertical		
7	2402.000	88.12	0.00	-88.12	150	48	Vertical		
8	2402.000	75.72	0.00	-75.72	150	154	Vertical		

Final Data List



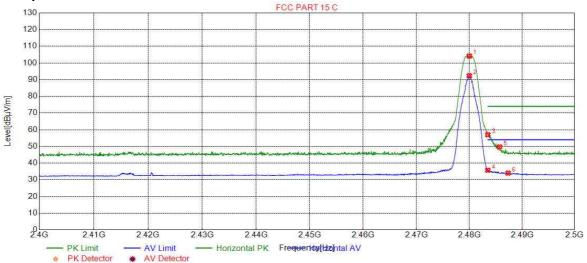


Report No.: HR/2020/C000403

Page: 70 of 76

4.10.8 BLE_2M_Channel 39

Test Graph



Suspected List

Suspe	Suspected List								
NO.	Freq. [MHz]	Level [dBµV/m]	Limit [dBµV/m]	Margin [dB]	Height [cm]	Angle [°]	Polarity		
1	2480.000	104.16	0.00	-104.16	150	218	Horizontal		
2	2480.000	92.36	0.00	-92.36	150	210	Horizontal		
3	2483.500	57.00	74.00	17.00	150	299	Horizontal		
4	2483.500	35.76	54.00	18.24	150	210	Horizontal		
5	2485.692	49.77	74.00	24.23	150	264	Horizontal		
6	2487.343	34.03	54.00	19.97	150	206	Horizontal		

Final Data List



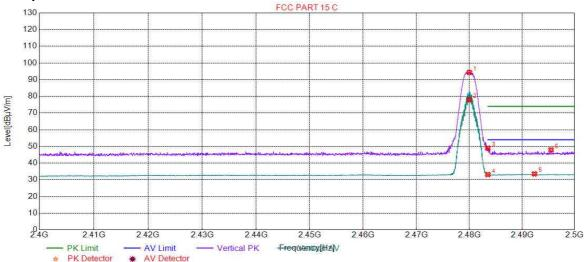


Report No.: HR/2020/C000403

71 of 76 Page:

4.10.9 BLE_2M_Channel 39

Test Graph



Suspected List

Suspe	Suspected List								
NO.	Freq. [MHz]	Level [dBµV/m]	Limit [dBµV/m]	Margin [dB]	Height [cm]	Angle [°]	Polarity		
1	2480.000	94.34	0.00	-94.34	150	247	Vertical		
2	2480.000	78.01	0.00	-78.01	150	202	Vertical		
3	2483.500	49.02	74.00	24.98	150	247	Vertical		
4	2483.500	33.18	54.00	20.82	150	228	Vertical		
5	2492.346	33.54	54.00	20.46	150	312	Vertical		
6	2495.497	47.97	74.00	26.03	150	73	Vertical		

Final Data List

Remark:

The field strength is calculated by adding the Antenna Factor, Cable Factor & Preamplifier. The basic equation with a sample calculation is as follows:

Final Test Level =Receiver Reading + Antenna Factor + Cable Factor - Preamplifier Factor All Modes have been tested, but only the worst case data displayed in this report.





Report No.: HR/2020/C000403

Page: 72 of 76

Measurement Uncertainty (95% confidence levels, k=2) 5

No.	Item	Measurement Uncertainty
1	Total RF power, conducted	±0.75dB
2	RF power density, conducted	±2.84dB
3	Spurious emissions, conducted	±0.75dB
4	Dedicted Churique emission test	±4.5dB (30MHz-1GHz)
4	Radiated Spurious emission test	±4.8dB (1GHz-25GHz)
5	Conduct emission test	±3.12 dB(9KHz- 30MHz)
6	Temperature test	±1°C
7	Humidity test	±3%
8	DC and low frequency voltages	±0.5%



Unless otherwise agreed in writing, this document is issued by the Company subject to its General Conditions of Service printed overleaf, available on request or accessible at http://www.sgs.com/en/Terms-and-Conditions.aspx and, for electronic format documents, subject to Terms and Conditions for Electronic Documents at http://www.sgs.com/en/Terms-and-Conditions/Terms-e-Document.aspx. Attention is drawn to the limitation of liability, indemnification and jurisdiction issues defined therein. Any holder of this document is advised that information contained hereon reflects the Company's findings at the time of its intervention only and within the limits of Client's instructions, if any. The Company's sole responsibility is to its Client and this document does not exonerate parties to a transaction from exercising all their rights and obligations under the transaction documents. This document cannot be reproduced except in full, without prior written approval of the Company. Any unauthorized alteration, forgery or falsification of the content or appearance of this document is unlawful and offenders may be prosecuted to the fullest extent of the law. Unless otherwise stated the results shown in this test report refer only to the sample(s) tested and such sample(s) are retained for 30 days only.

Attention: To check the authenticity of testing /inspection report & certificate, please contact us at telephone: (86-755) 8307 1443, or email: CN.Doccheck@gs.com.

No.1 Workshop, M-10, Middle Section, Science & Technology Park, Shenzhen, China 518057 t (86-755) 26012053 f (86-755) 26710594 www.sgsgroup.com.cn 中国·深圳·科技园中区M-10栋一号厂房

邮编: 518057 t (86-755) 26012053 f (86-755) 26710594 sgs.china@sgs.com



Report No.: HR/2020/C000403

Page: 73 of 76

Equipment List

Conducted Emission								
Test Equipment	Manufacturer	Model No.	Inventory No	Cal. date	Cal.Duedate			
rest Equipment	Wandacturer		inventory No	(yyyy-mm-dd)	(yyyy-mm-dd)			
Shielding Room	ZhongYu Electron	GB-88	SEM001-06	2020/5/10	2023/5/9			
LISN	Rohde & Schwarz	ENV216	SEM007-01	2020/7/14	2021/7/14			
LISN	ETS-LINDGREN	Feb-16	SEM007-02	2020/4/1	2021/3/31			
Measurement Software	AUDIX	e3 V5.4.1221d	N/A	N/A	N/A			
Coaxial Cable	SGS	N/A	SEM024-01	2020/6/12	2021/6/11			
2 Line ISN	Fischer Custom Communications Inc	FCC-TLISN-T2 02	EMC0122	2020/2/11	2021/2/10			
EMI Test Receiver	Rohde & Schwarz	ESCI	SEM004-02	2020/3/2	2021/3/1			

RF conducted test								
Test Equipment	Manufacturer	Model No.	Inventory No	Cal. date	Cal.Duedate			
rest Equipment	Wanulacturer		inventory No	(yyyy-mm-dd)	(yyyy-mm-dd)			
DC Power Supply	Agilent Technologie Inc	66311B	W009-09	2020/7/15	2021/7/15			
Signal Analyzer	Rohde & Schwarz	FSV	W025-05	2020/1/3	2021/1/2			
Coaxial Cable	SGS	N/A	SEM031-01	2020/6/12	2021/6/11			
Attenuator	Weinschel Associates	WA41	SEM021-09	N/A	N/A			
Signal Generator	KEYSIGHT	N5173B	SEM006-05	2020/7/14	2021/7/14			
Temperature Chamber	GIANT FORCE	ICT-150-40-CP AR	W027-03	2020/10/27	2021/10/27			
Power Meter	Rohde & Schwarz	NRVS	SEM014-02	2020/7/14	2021/7/14			





Report No.: HR/2020/C000403

Page. 74 of 76

Page: 74 of 76								
RE in Chamber								
Test Equipment	Manufacturer	Model No.	Inventory No.	Cal. date	Cal.Due date			
Tool Equipment	Mariarastarer	Model No.	inventory ito:	(yyyy-mm-dd)	(yyyy-mm-dd			
3m Semi-Anechoic Chamber	AUDIX	N/A	SEM001-02	2018/3/13	2021/3/12			
Measurement Software	AUDIX	e3V8.2014-6-2	N/A	N/A	N/A			
Coaxial Cable	SGS	N/A	SEM026-01	2020/6/12	2021/6/11			
EXA Signal Analyzer (10Hz-26.5GHz)	Agilent Technologie Inc	N9010A	SEM004-09	2020/3/12	2021/3/11			
BiConiLog Antenna (26- 3000MHz)	ETS-Lindgren	3142C	SEM003-01	2020/6/27	2023/6/26			
Horn Antenna (0.8- 18GHz)	Rohde & Schwarz	HF907	SEM003-07	2018/4/13	2021/4/12			
Pre-amplifier(0.1-1.3GHz	HP	8447D	SEM005-02	2020/7/14	2021/7/14			
Low Noise Amplifier(100MHz- 18GHz)	Black Diamond Series	BDLNA-0118- 352810	SEM005-05	2020/9/3	2021/9/2			
Horn Antenna (15- 40GHz)	Schwarzbeck	BBHA 9170	SEM003-15	2020/10/17	2023/10/16			
Pre-amplifier(18-26GHz)	Rohde & Schwarz	CH14-H052	SEM005-17	2020/3/2	2021/3/1			
Band filter	N/A	N/A	SEM023-01	N/A	N/A			
		RE in Chamb	er					
Tast Familians and	Manuelantonan	Madal Na	Increase No.	Cal. date	Cal.Due date			
Test Equipment	Manufacturer	Model No.	Inventory No.	(yyyy-mm-dd)	(yyyy-mm-dd			
3m Semi-Anechoic Chamber	ETS-LINDGREN	N/A	SEM001-01	2020/8/5	2023/8/4			
Measurement Software	AUDIX	e3 V8.2014-6- 27	N/A	N/A	N/A			
Coaxial Cable	SGS	N/A	SEM025-01	2020/6/12	2021/6/11			
MXE EMI Receiver (20Hz-8.4GHz)	Agilent Technologie	N9038A	SEM004-05	2020/7/14	2021/7/14			
BiConiLog Antenna (26- 3000MHz)	ETS-LINDGREN	3142C	SEM003-01	2020/6/27	2023/6/26			
Pre-amplifier (0.1- 1.3GHz)	Agilent Technologie	8447D	SEM005-01	2020/3/2	2021/3/1			





Report No.: HR/2020/C000403

Page: 75 of 76

RE in Chamber								
Test Equipment	Manufacturer	Model No.	Inventory No	Cal. Date (yyyy mm-dd)	Cal. Due date (yyyy-mm-dd)			
10m Semi-Anechoic Chamber	SAEMC	FSAC1018	SEM001-03	2018/3/31	2021/3/30			
EMI Test Receiver (9k- 7GHz)	Rohde & Schwarz	ESR	SEM004-03	2020/3/2	2021/3/1			
Trilog-Broadband Antenna(25M-2GHz)	Schwarzbeck	VULB9168	SEM003-18	2020/3/15	2022/3/14			
Pre-amplifier (9k-1GHz)	Sonoma	310N	SEM005-03	2020/3/12	2021/3/11			
Loop Antenna (9kHz- 30MHz)	ETS-Lindgren	6502	SEM003-08	2020/8/22	2023/8/21			
Measurement Software	AUDIX	e3 V8.2014-6- 27	N/A	N/A	N/A			
Coaxial Cable	SGS	N/A	SEM029-01	2020/6/12	2021/6/11			



Unless otherwise agreed in writing, this document is issued by the Company subject to its General Conditions of Service printed overleaf, available on request or accessible at http://www.sgs.com/en/Terms-and-Conditions.aspx and, for electronic format documents, subject to Terms and Conditions for Electronic Documents at http://www.sgs.com/en/Terms-and-Conditions/Terms-e-Document.aspx. Attention is drawn to the limitation of liability, indemnification and jurisdiction issues defined therein. Any holder of this document is advised that information contained hereon reflects the Company's findings at the time of its intervention only and within the limits of Client's instructions, if any. The Company's sole responsibility is to its Client and this document does not exonerate parties to a transaction from exercising all their rights and obligations under the transaction documents. This document cannot be reproduced except in full, without prior written approval of the Company. Any unauthorized attention, forgety or falsification of the content or appearance of this document is unlawful and offenders may be prosecuted to the fullest extent of the law. Unless otherwise stated the results shown in this test report refer only to the sample(s) test and such sample(s) are retained for 30 days only.

Attention: To check the authenticity of testing /inspection report & certificate, please contact us at telephone: (86-755) 8307 1443, or email: CN.Doccheck@gs.com.

No.1 Workshop, M-10, Middle Section, Science & Technology Park, Shenzhen, China 518057 t (86–755) 26012053 f (86–755) 26710594 www.sgsgroup.com.cn 中国・深圳・科技园中区M-10栋一号厂房

邮编: 518057 t (86-755) 26012053 f (86-755) 26710594 sgs.china@sgs.com



Report No.: HR/2020/C000403

Page: 76 of 76

7 **Photographs - EUT Constructional Details**

Refer to Appendix A - Photographs of Set-Up for HR/2020/C0004.

The End

