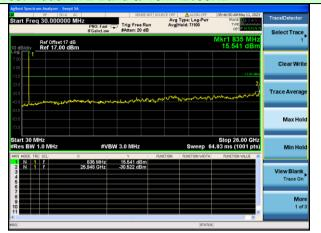
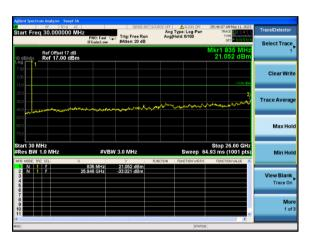
Test Mode: LTE Band 5/ 10MHz /1RB

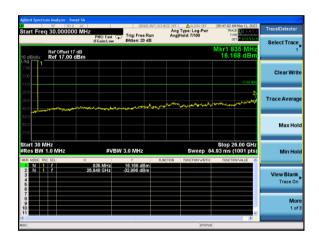


Test Mode: LTE Band 5/ 10MHz /50RB

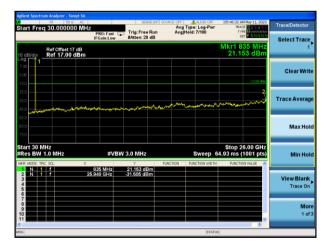


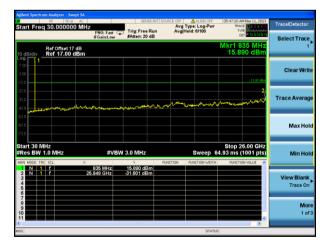
Lowest channel





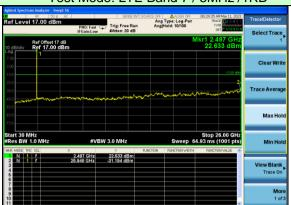
Middle channel



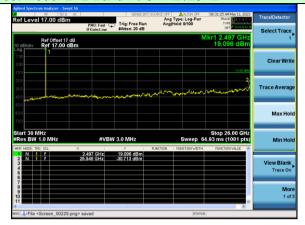


Highest channel

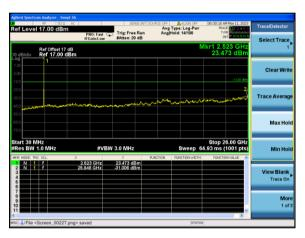
Test Mode: LTE Band 7 / 5MHz /1RB

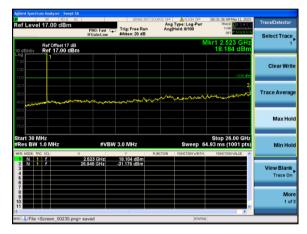


Test Mode: LTE Band 7 / 5MHz /25RB

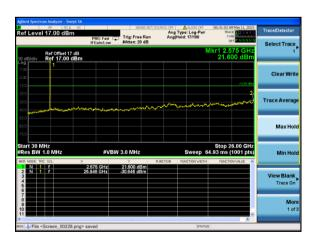


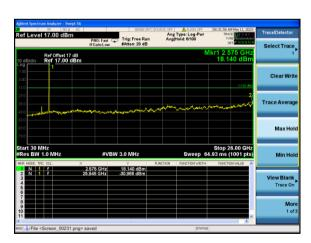
Lowest channel





Middle channel





Highest channel

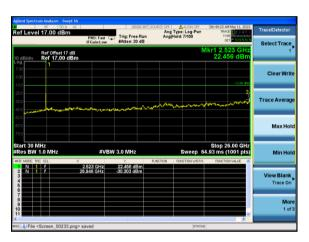
Test Mode: LTE Band 7 / 10MHz /1RB

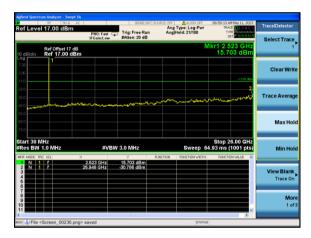




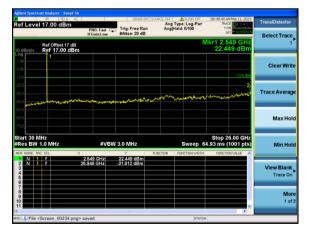


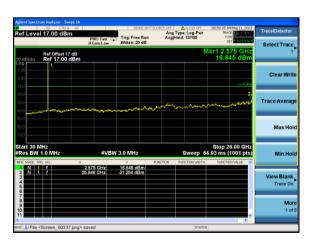
Lowest channel





Middle channel





Highest channel

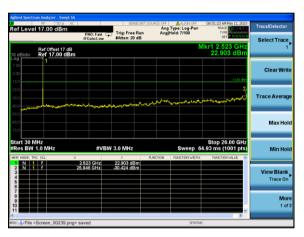
Test Mode: LTE Band 7 / 15MHz /1RB

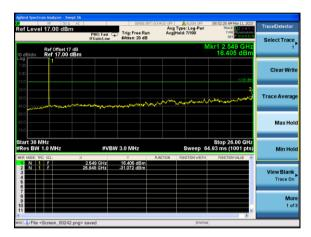




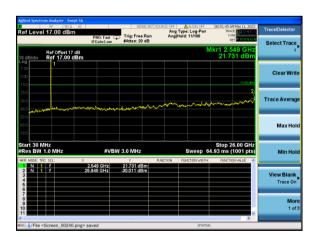


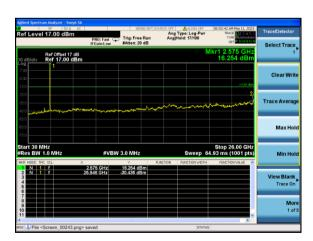
Lowest channel





Middle channel





Highest channel

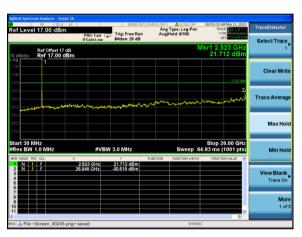
Test Mode: LTE Band 7 / 20MHz /1RB

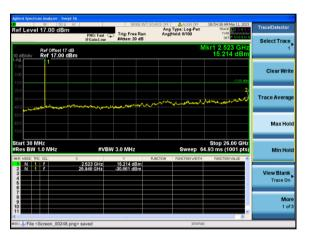


Test Mode: LTE Band 7 / 20MHz /100RB

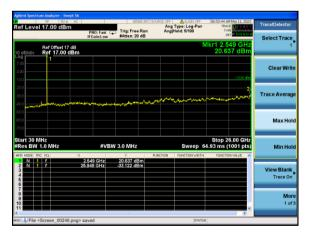


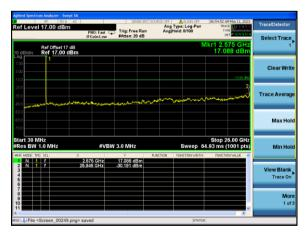
Lowest channel





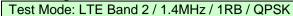
Middle channel





Highest channel

Band Edge







Lowest channel

Highest channel

Test Mode: LTE Band 2 / 1.4MHz / 6RB / QPSK





Lowest channel

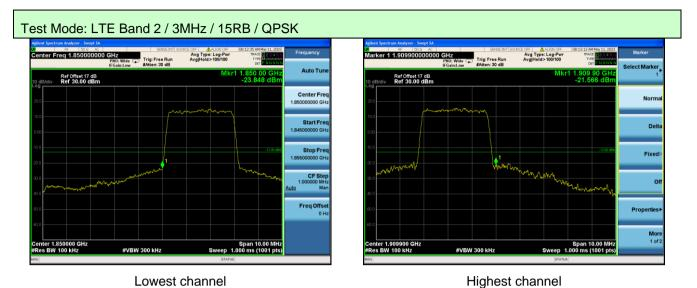
Highest channel

Test Mode: LTE Band 2 / 3MHz / 1RB / QPSK





Highest channel



Test Mode: LTE Band 2 / 5MHz / 1RB / QPSK



Lowest channel Highest channel





Highest channel

Test Mode: LTE Band 2 / 10MHz / 1RB / QPSK





Lowest channel

Highest channel

Test Mode: LTE Band 2 / 10MHz / 50RB / QPSK

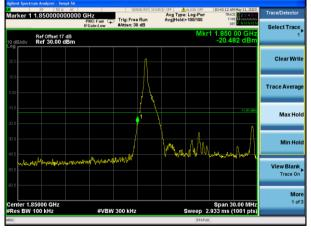


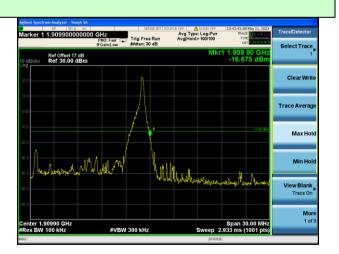


Lowest channel

Highest channel

Test Mode: LTE Band 2 / 15MHz / 1RB / QPSK





Highest channel

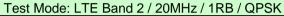
Test Mode: LTE Band 2 / 15MHz / 75RB / QPSK Applied Spectrum Analyzer Swept SA. Marker 1 1.8500000000 GHz Fig. Free Rain Fig. Shee Rain Fi



Lowest channel

Span 30.00 MHz Sweep 2.933 ms (1001 pts)

Highest channel







Lowest channel

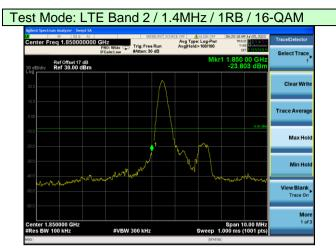
Highest channel

Test Mode: LTE Band 2 / 20MHz / 100RB / QPSK





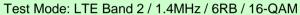
Highest channel

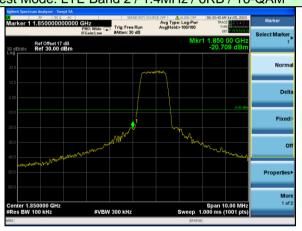




Lowest channel

Highest channel







Lowest channel

Highest channel

Test Mode: LTE Band 2 / 3MHz / 1RB / 16-QAM





Highest channel

Test Mode: LTE Band 2 / 3MHz / 15RB / 16-QAM





Lowest channel

Highest channel

Test Mode: LTE Band 2 / 5MHz / 1RB / 16-QAM





Lowest channel

Highest channel

Test Mode: LTE Band 2 / 5MHz / 25RB / 16-QAM

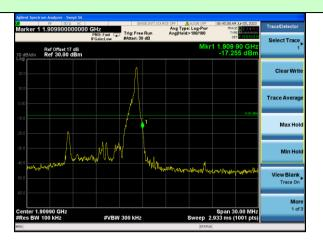




Highest channel

Test Mode: LTE Band 2 / 10MHz / 1RB / 16-QAM

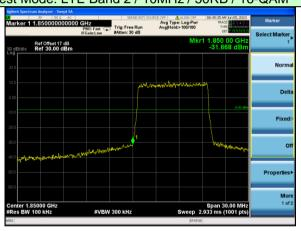


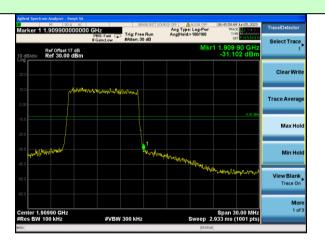


Lowest channel

Highest channel

Test Mode: LTE Band 2 / 10MHz / 50RB / 16-QAM



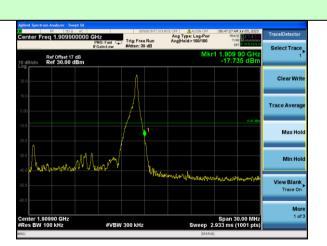


Lowest channel

Highest channel

Test Mode: LTE Band 2 / 15MHz / 1RB / 16-QAM





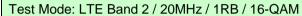
Highest channel

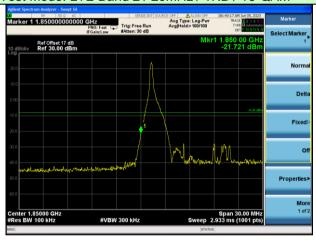
Test Mode: LTE Band 2 / 15MHz / 75RB / 16-QAM | Marker 1 . 8500000000000 GHz | Strict Free Run | Free Flam | Free



Lowest channel

Highest channel







Lowest channel

Highest channel

Test Mode: LTE Band 2 / 20MHz / 100RB / 16-QAM





Highest channel