## **Test Setup Photos of the EUT**

Test Setup Photo(s) of Radiated Emissions Measurement




Fig. 1





Fig. 2



Conducted Emission-AC adapter charge mode



Conducted Emission