

RF Test Setup Photo

Description: Front View of Conducted Emission Test Setup for Power Port



Description: Back View of Conducted Emission Test Setup for Power Port





Description: Radiated Spurious Emission Test Setup for Below 1GHz




Description: Radiated Spurious Emission Test Setup for Above 1GHz





Description: Conducted Test Setup




Description: DFS Test Setup





SAR Test Setup Photograph

Description: Front_Open_0 position with 5mm gap



Description: Front_Open_90 position with 5mm gap



Report No.: 2211RSU036-UT



Description: Front_Open_180 position with 5mm gap




Description: Front_Close_0 position with 5mm gap



Report No.: 2211RSU036-UT



Description: Front_Close_90 position with 5mm gap



Description: Front_Close_180 position with 5mm gap





Description: Left_Close_180 position with 5mm gap



Description: Right_Close_180 position with 5mm gap

