

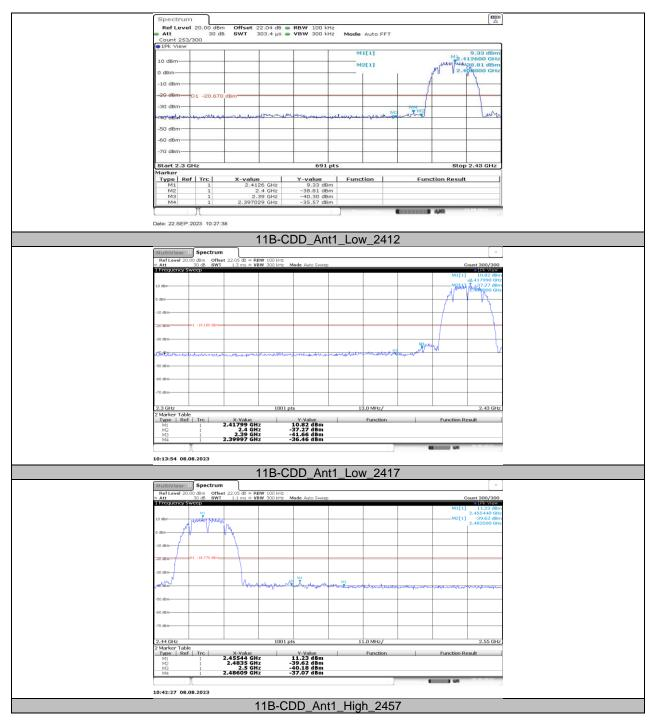


11.5. APPENDIX E: BAND EDGE MEASUREMENTS 11.5.1. Test Result

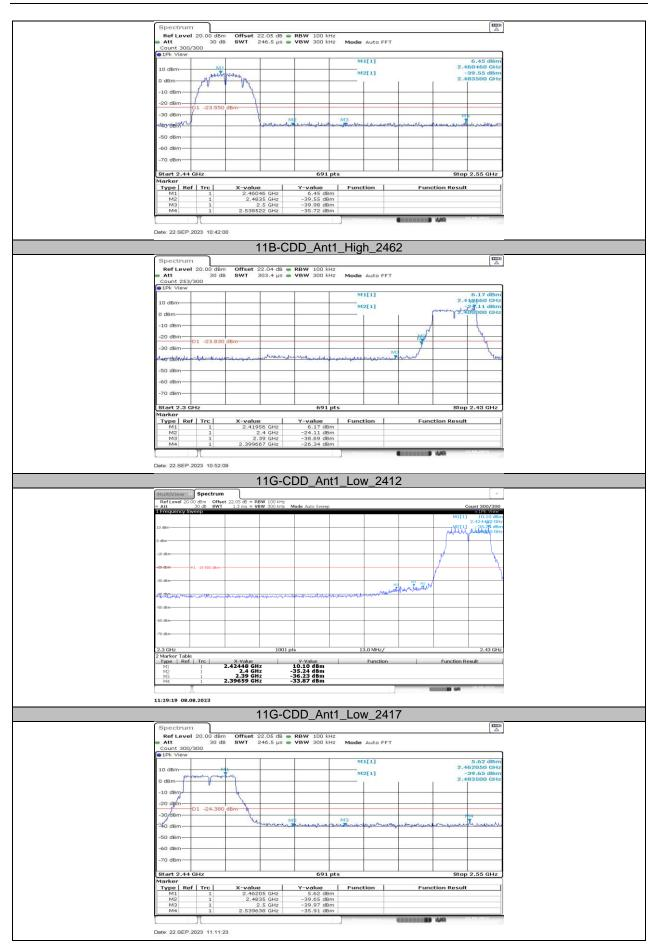
Test Mode	Antenna	ChName	Frequency[MHz]	RefLevel[dBm]	Result[dBm]	Limit[dBm]	Verdict
11B-CDD	Ant1	Low	2412	9.33	-35.57	≤-20.67	PASS
			2417	10.82	-36.46	≤-19.18	PASS
		High	2457	11.23	-37.07	≤-18.77	PASS
			2462	6.45	-35.72	≤-23.55	PASS
11G-CDD	Ant1	Low	2412	6.17	-26.34	≤-23.83	PASS
			2417	10.10	-33.87	≤-19.9	PASS
		High	2457	5.62	-35.91	≤-24.38	PASS
			2462	7.26	-36.2	≤-22.74	PASS
11N20MIMO	Ant1	Low	2412	4.05	-26.95	≤-25.95	PASS
			2417	6.08	-35.36	≤-23.92	PASS
		High	2457	8.21	-36.45	≤-21.79	PASS
			2462	5.79	-36.59	≤-24.21	PASS
11N40MIMO	Ant1	Low	2422	2.32	-28.04	≤-27.68	PASS
			2427	0.09	-35.61	≤-29.91	PASS
		Lligh	2447	-0.52	-36.12	≤-30.52	PASS
			High	2452	-0.55	-35.81	≤-30.55
11BE20MIMO	Ant1	Low	2412	4.94	-25.71	≤-25.06	PASS
		LOW	2417	7.77	-35.98	≤-22.23	PASS
		High	2457	7.49	-35.62	≤-22.51	PASS
			2462	6.11	-36.78	≤-23.89	PASS
11BE40MIMO	Ant1	Low	2422	2.22	-30.77	≤-27.78	PASS
			2427	0.23	-36.47	≤-29.77	PASS
		High	2447	2.26	-37.08	≤-27.74	PASS
			2452	0.36	-35.56	≤-29.64	PASS



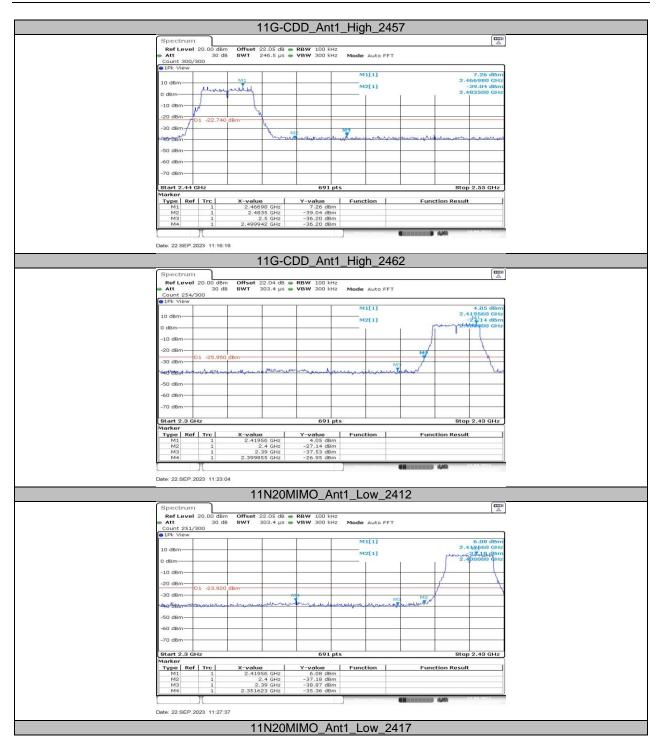
11.5.2. Test Graphs



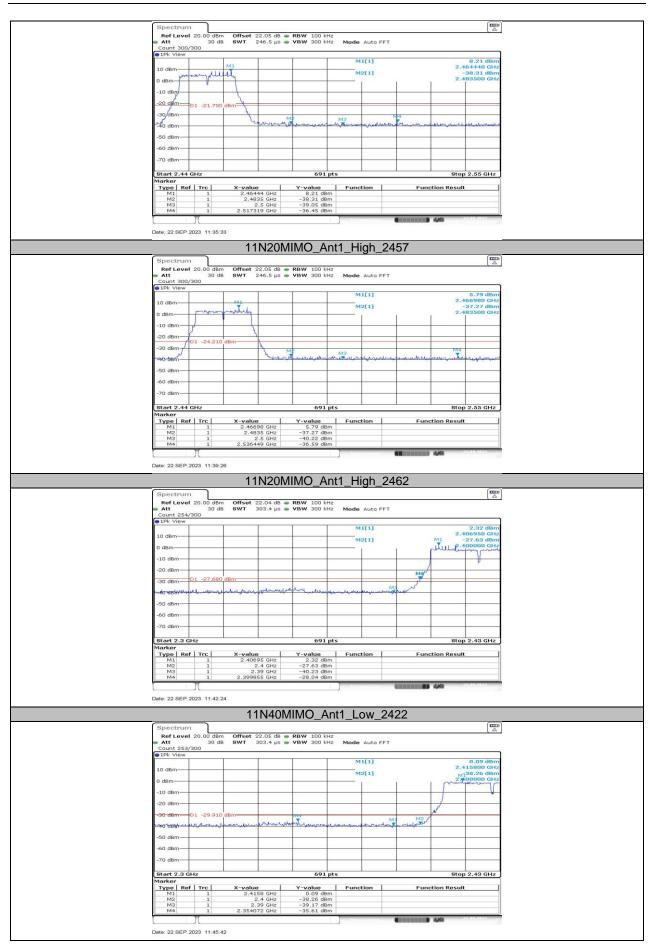




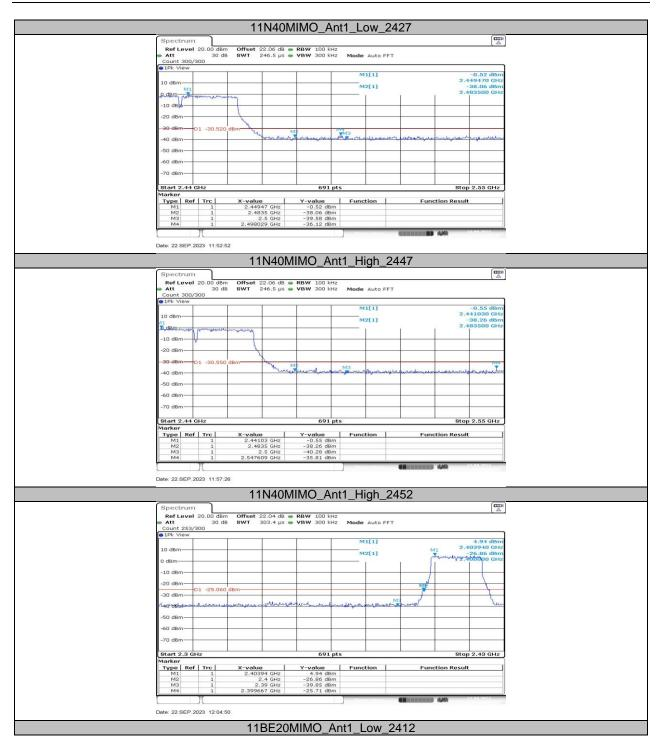




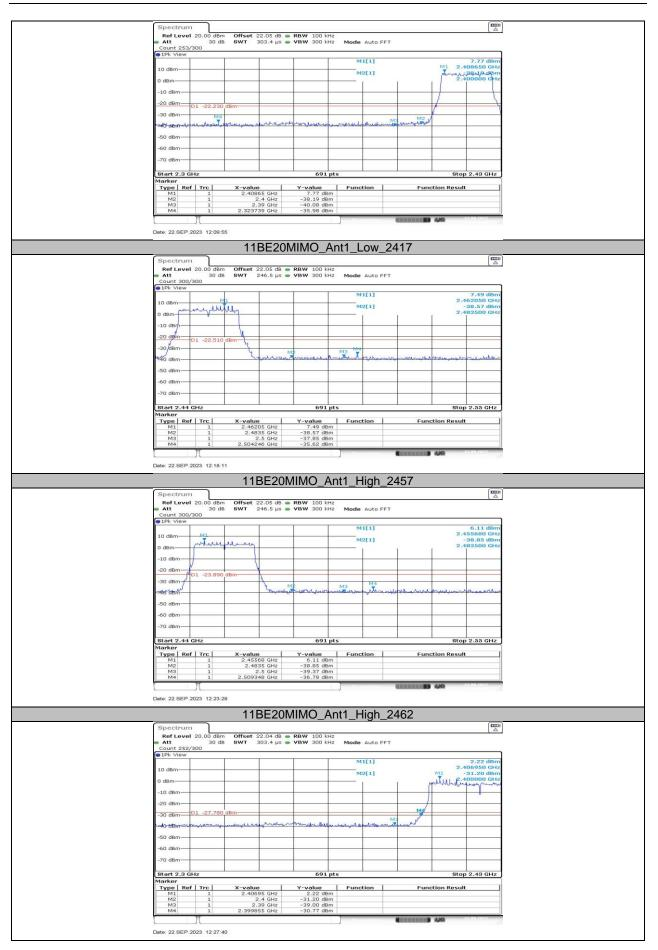




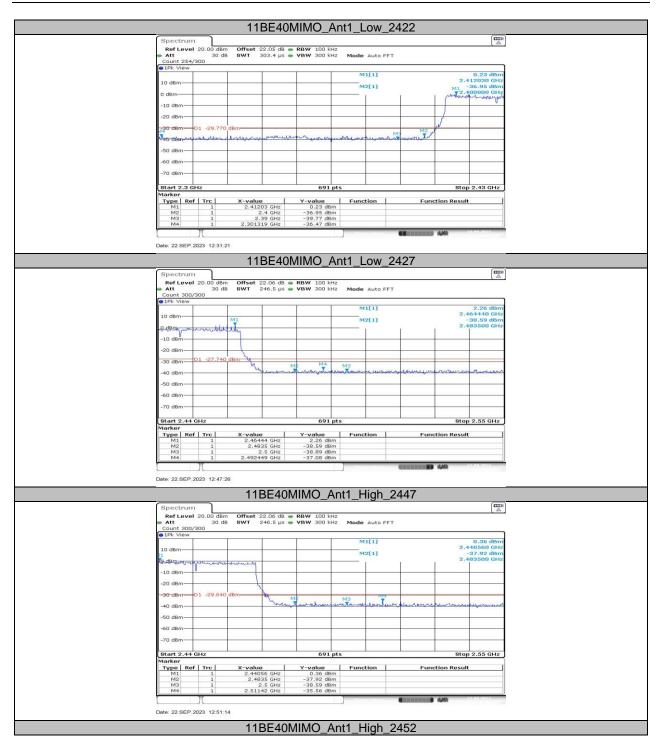














11.6. APPENDIX F: CONDUCTED SPURIOUS EMISSION 11.6.1. Test Result

Test Mode	Antenna	Frequency[MHz]	FreqRange [Mhz]	Result [dBm]	Limit [dBm]	Verdict
11B-CDD			Reference	9.47		PASS
		2412	30~1000	-45.09	≤-20.53	PASS
			1000~26500	-32.17	≤-20.53	PASS
			Reference	10.66		PASS
		2417	30~1000	-49.36	≤-19.34	PASS
	Ant1		1000~26500	-38.66	≤-19.34	PASS
		2437	Reference	10.60		PASS
			30~1000	-49.51	≤-19.4	PASS
			1000~26500	-39.05	≤-19.4	PASS
		2457	Reference	11.35		PASS
			30~1000	-49.09	≤-18.65	PASS
			1000~26500	-39.34	≤-18.65	PASS
		2462	Reference	6.54		PASS
			30~1000	-45.56	≤-23.46	PASS
			1000~26500	-33.39	≤-23.46	PASS
		2412	Reference	7.35		PASS
			30~1000	-45.55	≤-22.65	PASS
			1000~26500	-33.93	≤-22.65	PASS
			Reference	10.74		PASS
		2417	30~1000	-49.86	≤-19.26	PASS
		2417	1000~26500	-39.27	≤-19.26	PASS
			Reference	10.62		PASS
11G-CDD	Ant1	2437	30~1000	-50	≤-19.38	PASS
110 000	,		1000~26500	-39.26	≤-19.38	PASS
			Reference	8.06		PASS
		2457	30~1000	-45.32	≤-21.94	PASS
			1000~26500	-33.57	<u>≤</u> -21.94	PASS
			Reference	7.32		PASS
		2462	30~1000	-45.47	≤-22.68	PASS
		2402	1000~26500	-33.84	≤-22.68	PASS
	Ant1	2412	Reference	5.97		PASS
			30~1000	-45.51	≤-24.03	PASS
			1000~26500	-34.09	≤-24.03	PASS
			Reference	6.40		PASS
		2417	30~1000	-45.27	≤-23.6	PASS
		2417	1000~26500	-34.02	≤-23.6	PASS
		2437	Reference	10.56		PASS
11N20MIMO			30~1000	-50.1	 ≤-19.44	PASS
			1000~26500	-39.88	<u>≤</u> -19.44	PASS
			Reference	7.46	<u>≤-19.44</u>	PASS
		2457	30~1000	-45.05	 ≤-22.54	PASS
			1000~26500	-45.05	≤-22.54 ≤-22.54	PASS
		2462	Reference	6.35		PASS
			30~1000	-45.92	 ≤-23.65	PASS
			1000~26500	-45.92	≤-23.65 ≤-23.65	PASS
	Ant1		Reference			PASS
		2422	30~1000	0.46		
				-45.67	≤-29.54 ≤ 20.54	PASS
			1000~26500	-34.34	≤-29.54 	PASS
		2427	Reference	2.14		PASS
			30~1000	-45.44	≤-27.86	PASS
		2437	1000~26500	-34.14	≤-27.86	PASS
11N40MIMO			Reference	2.84		PASS
			30~1000	-44.05	≤-27.16	PASS
			1000~26500	-34.05	≤-27.16	PASS
		2447	Reference	0.51		PASS
			30~1000	-45.8	≤-29.49	PASS
			1000~26500	-32.84	≤-29.49	PASS
		2452	Reference	1.45		PASS



REPORT NO.: 4790941545-1-RF-2 Page 302 of 333

			30~1000	-44.98	≤-28.55	PASS
			1000~26500	-33.83	≤-28.55	PASS
11BE20MIMO		2412	Reference	7.93		PASS
	Ant1		30~1000	-45.54	≤-22.07	PASS
			1000~26500	-29.84	≤-22.07	PASS
		2417	Reference	9.98		PASS
			30~1000	-45.67	≤-20.02	PASS
			1000~26500	-30.38	≤-20.02	PASS
		2437	Reference	9.82		PASS
			30~1000	-44.81	≤-20.18	PASS
			1000~26500	-30.05	≤-20.18	PASS
		2457	Reference	8.10		PASS
			30~1000	-44.96	≤-21.9	PASS
			1000~26500	-30.48	≤-21.9	PASS
		2462	Reference	7.33		PASS
			30~1000	-44.36	≤-22.67	PASS
			1000~26500	-30.46	≤-22.67	PASS
	Ant1	2422	Reference	-0.30		PASS
			30~1000	-45.57	≤-30.3	PASS
			1000~26500	-30.38	≤-30.3	PASS
11BE40MIMO		2427	Reference	1.72		PASS
			30~1000	-45.2	≤-28.28	PASS
			1000~26500	-30.47	≤-28.28	PASS
		2437	Reference	3.25		PASS
			30~1000	-45.37	≤-26.75	PASS
			1000~26500	-29.82	≤-26.75	PASS
		2447	Reference	2.22		PASS
			30~1000	-45.58	≤-27.78	PASS
			1000~26500	-29.98	≤-27.78	PASS
		2452	Reference	2.78		PASS
			30~1000	-45.48	≤-27.22	PASS
			1000~26500	-30.42	≤-27.22	PASS



11.6.2. Test Graphs

