

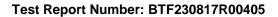


2. Bandwidth

2.1 OBW

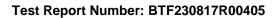
2.1.1 Test Result

TestMode	Antenna	Freq(MHz)	OCB [MHz]	FL[MHz]	FH[MHz]	Limit[MHz]	Verdict
11A	Ant1	5180	16.464	5171.7682	5188.2318		
		5200	16.663	5191.7283	5208.3916		
		5240	16.743	5231.5684	5248.3117		
		5260	17.463	5251.4486	5268.9111		
		5280	16.623	5271.6084	5288.2318		
		5320	16.943	5311.4086	5328.3516		
		5500	16.583	5491.6084	5508.1918		
		5580	16.783	5571.5285	5588.3117		
		5700	16.583	5691.6484	5708.2318		
		5745	16.783	5736.5285	5753.3117		
		5785	17.023	5776.4086	5793.4316		
		5825	16.823	5816.5285	5833.3516		
	Ant1	5180	18.302	5170.8092	5189.1109		
		5200	17.942	5190.9690	5208.9111		
		5240	17.782	5231.0889	5248.8711		
		5260	17.702	5251.1289	5268.8312		
		5280	17.742	5271.0889	5288.8312		
441000100		5320	17.782	5311.1289	5328.9111		
11N20SISO		5500	17.702	5491.1289	5508.8312		
		5580	18.062	5570.9690	5589.0310		
		5700	17.742	5691.1688	5708.9111		
		5745	17.622	5736.1688	5753.7912		
		5785	18.621	5775.5694	5794.1908		
		5825	18.342	5815.6893	5834.0310		
11N40SISO	Ant1	5190	36.444	5171.6983	5208.1419		
		5230	36.044	5212.0180	5248.0619		
		5270	36.523	5251.5385	5288.0619		
		5310	35.964	5292.0180	5327.9820		
		5510	36.284	5491.6983	5527.9820		
		5550	36.124	5531.9381	5568.0619		
		5670	36.284	5651.9381	5688.2218		
		5755	36.364	5736.7782	5773.1419		



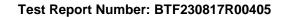


		5795	36.124	5776.7782	5812.9021	
11AC20SISO		5180	17.942	5171.0490	5188.9910	
		5200	17.702	5191.1289	5208.8312	
	Ant1	5240	17.742	5231.0889	5248.8312	
		5260	17.862	5251.1688	5269.0310	
		5280	17.782	5271.0889	5288.8711	
		5320	17.742	5311.1289	5328.8711	
		5500	18.262	5490.8891	5509.1508	
		5580	17.982	5571.0490	5589.0310	
		5700	17.822	5691.0490	5708.8711	
		5745	17.942	5736.1289	5754.0709	
		5785	18.142	5775.9291	5794.0709	
		5825	18.581	5815.5694	5834.1508	
		5190	36.284	5171.7782	5208.0619	
		5230	35.964	5212.1778	5248.1419	
		5270	36.044	5252.0180	5288.0619	
		5310	36.044	5291.8581	5327.9021	
11AC40SISO	Ant1	5510	36.124	5491.9381	5528.0619	
		5550	36.044	5531.9381	5567.9820	
		5670	35.964	5652.0180	5687.9820	
		5755	36.124	5736.8581	5772.9820	
		5795	36.124	5776.8581	5812.9820	
	Ant1	5210	75.924	5172.2777	5248.2018	
		5290	75.924	5252.2777	5328.2018	
11AC80SISO		5530	75.924	5491.7982	5567.7223	
		5610	76.084	5572.1179	5648.2018	
		5775	75.924	5736.7982	5812.7223	
	Ant1	5180	19.221	5170.3297	5189.5504	
11AX20SISO		5200	19.301	5190.2897	5209.5904	
		5240	19.341	5230.4096	5249.7502	
		5260	19.181	5250.3696	5269.5504	
		5280	19.421	5270.0899	5289.5105	
		5320	19.341	5310.2498	5329.5904	
		5500	19.221	5490.3297	5509.5504	
		5580	19.261	5570.2897	5589.5504	
		5700	19.66	5690.4096	5710.0699	
		5745	19.341	5735.4096	5754.7502	
		5785	19.421	5775.2498	5794.6703	
		5825	19.58	5815.0899	5834.6703	





11AX40SISO	Ant1	5190	38.042	5171.0589	5209.1009	
		5230	37.802	5211.0589	5248.8611	
		5270	37.882	5250.9790	5288.8611	
		5310	36.843	5291.5385	5328.3816	
		5510	36.603	5491.6184	5528.2218	
		5550	36.763	5531.5385	5568.3017	
		5670	36.683	5651.6983	5688.3816	
		5755	36.603	5736.6184	5773.2218	
		5795	36.603	5776.6983	5813.3017	
11AX80SISO	Ant1	5210	77.522	5170.9990	5248.5215	
		5290	77.522	5250.9990	5328.5215	
		5530	77.682	5490.9990	5568.6813	
		5610	77.842	5570.9990	5648.8412	
		5775	77.682	5736.1588	5813.8412	





2.1.2 Test Graph

