



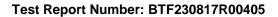
### 8 EUT Constructional Details (EUT Photos)

Please refer to the report No. BTF230817R00401





# Appendix






## 1. Duty Cycle

#### 1.1 Ant1

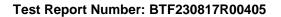
#### 1.1.1 Test Result

TestMode	Antenna	Freq(MHz)	Transmission Duration [ms]	Transmission Period [ms]	Duty Cycle [%]	Limit	Verdict
11A		5180	1.40	1.43	97.90		
		5200	1.40	1.43	97.90		
		5240	1.39	1.42	97.89		
		5260	5.11	5.48	93.25		
		5280	1.38	1.43	96.50		
		5320	1.39	1.43	97.20		
	Ant1	5500	1.39	1.43	97.20		
		5580	1.39	1.43	97.20		
		5700	1.39	1.42	97.89		
		5745	1.39	1.43	97.20		
		5785	1.39	1.42	97.89		
		5825	1.39	1.43	97.20		
	Ant1	5180	4.73	5.09	92.93		
		5200	1.30	1.34	97.01		
		5240	1.30	1.34	97.01		
		5260	1.30	1.34	97.01		
		5280	1.30	1.34	97.01		
4411000100		5320	1.29	1.33	96.99		
11N20SISO		5500	1.30	1.33	97.74		
		5580	1.29	1.33	96.99		
		5700	1.30	1.34	97.01		
		5745	1.30	1.34	97.01		
		5785	1.29	1.34	96.27		
		5825	1.30	1.34	97.01		
11N40SISO	Ant1	5190	4.56	4.97	91.75		
		5230	0.65	0.68	95.59		
		5270	0.65	0.68	95.59		
		5310	0.65	0.68	95.59		
		5510	0.64	0.68	94.12		
		5550	0.65	0.69	94.20		
		5670	0.65	0.68	95.59		



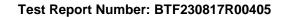


		5755	0.65	0.69	94.20	 
		5795	0.65	0.68	95.59	 
11AC20SISO		5180	1.31	1.35	97.04	 
		5200	1.31	1.35	97.04	 
		5240	1.31	1.35	97.04	 
		5260	1.32	1.35	97.78	 
		5280	1.31	1.34	97.76	 
		5320	1.31	1.35	97.04	 
	Ant1	5500	1.31	1.35	97.04	 
		5580	1.31	1.35	97.04	 
		5700	1.31	1.35	97.04	 
		5745	1.31	1.35	97.04	 
		5785	1.31	1.35	97.04	 
		5825	1.31	1.35	97.04	 
		5190	4.57	4.89	93.46	 
		5230	0.63	0.67	94.03	 
	Ant1	5270	0.63	0.67	94.03	 
		5310	0.64	0.67	95.52	 
11AC40SISO		5510	0.64	0.67	95.52	 
9		5550	0.64	0.67	95.52	 
		5670	0.63	0.67	94.03	 
		5755	0.64	0.67	95.52	 
		5795	0.64	0.67	95.52	 
	Ant1	5210	0.32	0.36	88.89	 
		5290	0.32	0.36	88.89	 
11AC80SISO		5530	0.33	0.36	91.67	 
		5610	0.33	0.36	91.67	 
		5775	0.32	0.36	88.89	 
		5180	3.61	3.99	90.48	 
11AX20SISO		5200	3.61	4.02	89.80	 
	Ant1	5240	4.80	5.10	94.12	 
		5260	3.61	4.03	89.58	 
		5280	3.61	4.00	90.25	 
		5320	4.81	5.19	92.68	 
		5500	3.62	4.03	89.83	 
		5580	3.63	4.03	90.07	 
		5700	3.61	3.94	91.62	 
		5745	4.81	5.15	93.40	 
		5785	3.62	3.98	90.95	 





		5825	3.62	4.01	90.27	 
11AX40SISO	Ant1	5190	5.39	5.71	94.40	 
		5230	4.20	4.53	92.72	 
		5270	4.20	4.49	93.54	 
		5310	0.95	1.29	73.64	 
		5510	0.95	1.36	69.85	 
		5550	0.94	1.31	71.76	 
		5670	0.94	1.24	75.81	 
		5755	1.25	1.54	81.17	 
		5795	1.24	1.61	77.02	 
11AX80SISO	Ant1	5210	4.57	4.95	92.32	 
		5290	4.57	4.98	91.77	 
		5530	4.58	4.91	93.28	 
		5610	4.57	4.98	91.77	 
		5775	4.58	4.91	93.28	 





#### 1.1.2 Test Graph

