

EMC-TRF-01 Rev 1.1

Report No.: GZCR240800100601 Page: 1 of 53 FCC ID: 2AWD4-ECHL-7747

TEST REPORT

Application No.:	GZCR2408001006HS
Applicant:	Echelon Fitness Multimedia, LLC
Address of Applicant:	605 Chestnut Street, Suite 700, Chattanooga, TN 37450
Manufacturer:	Echelon Fitness Multimedia, LLC
Address of Manufacturer:	605 Chestnut Street, Suite 700, Chattanooga, TN 37450
Factory:	Oma Fitness Equipment Co., Ltd
Address of Factory:	93 Tai An Road South, Yang'e Village, Lunjiao Town, Shunde, Foshan, 528000, Guangdong, China
Product Name:	Motorized Treadmill, Stride-50-RCX
Model No.:	STRIDE-RCX
Trade Mark:	Echelon
Standard(s) :	47 CFR Part 15, Subpart C 15.247
Date of Receipt:	2024-06-06
Date of Test:	2024-06-18 to 2024-08-06
Date of Issue:	2024-09-19
Test Result:	Pass*

* In the configuration tested, the EUT complied with the standards specified above.

Ridge Lin

Ricky Liu Manager



Unless otherwise agreed in writing, this document is issued by the Company subject to its General Conditions of Service printed overleaf, available on request or accessible at <u>https://www.sgs.com/en/Terms-and-Conditions</u>. Attention is drawn to the limitation of liability, indemnification and jurisdiction issues defined therein. Any holder of this document is advised that information contained hereon reflects the Company's findings at the time of its intervention only and within the limits of Client's instructions, if any. The Company's sole responsibility is to its Client and this document does not exonerate parties to a transaction form exercising all their rights and obligations under the transaction documents. This document cannot be reproduced except in full, without prior written approval of the Company. Any unauthorized alteration, forgery or falsification of the content or appearance of this document is unlawful and offenders may be prosecuted to the fullest extent of the law. Unless otherwise stated the results shown in this test report refer only to the sample(s) tested and such sample(s) are retained for 30 days only. **Attention: To check the authenticity of testing /inspection report & certificate, please contact us at telephone: (86-755) 8307 1443,**

No. 198, Kezhu Road, Science City, Economic & Technological Development Area, Guangzhou, Guangdong, China 510663 中国・广东・广州高新技术产业开发区科学城科珠路198号 邮编: 510663 t (86-20) 82155555 www.sgsgroup.com.cn t (86-20) 82155555 sgs.china@sgs.com



EMC-TRF-01 Rev 1.1

Report No.: GZCR240800100601 Page: 2 of 53

	Revision Record						
Version	Report No.	Date	Remark				
01	GZCR240800100601	2024-09-19	Original				

Authorized for issue by:		
	Luke Lin	
	Luke Lin/Project Engineer	
	vius cui	
	Vico Cui/Reviewer	



Unless otherwise agreed in writing, this document is issued by the Company subject to its General Conditions of Service printed overleaf, available on request or accessible at <u>https://www.sgs.com/en/Terms-and-Conditions</u>. Attention is drawn to the limitation of liability, indemnification and jurisdiction issues defined therein. Any holder of this document is advised that information contained hereon reflects the Company's findings at the time of its intervention only and within the limits of Cilent's instructions, if any. The Company's sole responsibility is to its Client and this document does not exonerate parties to a transaction from exercising all their rights and obligations under the transaction documents. This document cannot be reproduced except in full, without prior written approval of the Company. Any unauthorized alteration, forgery or falsification of the content or appearance of this document is unlawful and offenders may be prosecuted to the fullest extent of the law. Unless otherwise stated the results shown in this test report refer only to the sample(s) tested and such sample(s) are retained for 30 days only. Attention: To check the authenticity of testing /inspection report & certificate, please contact us at telephone: (86-755) 8307 1443, or email: <u>CN.Doccheck@ags.com</u>

No.198, Kezhu Road, Science City, Economic & Technological Development Area, Guangzhou, Guangdong, China 510663 t (86–20) 82155555 www.sgsgroup.com.cn

s Co.,Ltd. No.198, Kezhu Road, Science City, Economic & Technological Development Area, Guangzhou, Guangdong, China 510663 boratory: 中国・广东・广州高新技术产业开发区科学城科珠路198号 邮编: 510663

t (86-20) 82155555 sgs.china@sgs.com Member of the SGS Group (SGS SA)



EMC-TRF-01 Rev 1.1

Report No.: GZCR240800100601 Page: 3 of 53

Test Summary 2

Radio Spectrum Technical Requirement							
Item	Standard	Method	Requirement	Result			
Antenna Requirement	47 CFR Part 15, Subpart C 15.247	N/A	47 CFR Part 15, Subpart C 15.203 & 15.247(b)(4)	Pass			

Radio Spectrum Matter Part						
ltem	Standard	Method	Requirement	Result		
Conducted Emissions at AC Power Line (150kHz-30MHz)		ANSI C63.10 (2013) Section 6.2	47 CFR Part 15, Subpart C 15.207	Pass		
Radiated Emissions which fall in the restricted bands		ANSI C63.10 (2013) Section 6.10.5	47 CFR Part 15, Subpart C 15.205 & 15.209	Pass		
Radiated Spurious Emissions Below 1GHz		ANSI C63.10 (2013) Section 6.4,6.5	47 CFR Part 15, Subpart C 15.205 & 15.209	Pass		
Radiated Spurious Emissions Above 1GHz	47 CFR Part 15, Subpart C 15.247	ANSI C63.10 (2013) Section 6.6	47 CFR Part 15, Subpart C 15.205 & 15.209	Pass		
Conducted Peak Output Power		ANSI C63.10 (2013) Section 11.9.1	47 CFR Part 15, Subpart C 15.247(b)(3)	Pass		
Minimum 6dB Bandwidth		ANSI C63.10 (2013) Section 11.8.1	47 CFR Part 15, Subpart C 15.247a(2)	Pass		
Power Spectrum Density		ANSI C63.10 (2013) Section 11.10.2	47 CFR Part 15, Subpart C 15.247(e)	Pass		
Conducted Band Edges Measurement		ANSI C63.10 (2013) Section 11.13.3.2	47 CFR Part 15, Subpart C 15.247(d)	Pass		
Conducted Spurious Emissions		ANSI C63.10 (2013) Section 11.11	47 CFR Part 15, Subpart C 15.247(d)	Pass		

Note:

E.U.T./EUT means Equipment Under Test.

Pass means the test result passed the test standard requirement, please find the detailed decision rule in the report relative section.



Unless otherwise agreed in writing, this document is issued by the Company subject to its General Conditions of Service printed overleaf, available on request or accessible at <u>https://www.sgs.com/en/Terms-and-Conditions</u>. Attention is drawn to the limitation of liability, indemnification and jurisdiction issues defined therein. Any holder of this document is advised that information contained hereon reflects the Company's findings at the time of its intervention only and within the limits of Cilent's instructions, if any. The Company's sole responsibility is to its Client and this document does not exonerate parties to a transaction from exercising all their rights and obligations under the transaction documents. This document cannot be reproduced except in full, without prior written approval of the Company. Any unauthorized alteration, forgery or falsification of the content or appearance of this document is unlawful and offenders may be prosecuted to the fullest extent of the law. Unless otherwise stated the results shown in this test report refer only to the sample(s) tested and such sample(s) are retained for 30 days only. Attention: To check the authenticity of testing /inspection report & certificate, please contact us at telephone: (86-755) 8307 1443, or email: <u>CN.Doccheck@ags.com</u>

es Co., Ltd. No. 198, Kezhu Road, Science City, Economic & Technological Development Area, Guangzhou, Guangdong, China 510663 中国・广东・广州高新技术产业开发区科学城科珠路198号 邮编:510663

t (86-20) 82155555 www.sgsgroup.com.cn t (86-20) 82155555 sgs.china@sgs.com Member of the SGS Group (SGS SA)



EMC-TRF-01 Rev 1.1

Report No.: GZCR240800100601 Page: 4 of 53

3 **Contents**

		P	Page
1	Cove	er Page	1
2	Test	Summary	3
3	Cont	ents	4
4	Gon	eral Information	6
4	Gene		
	4.1	Details of E.U.T.	6
	4.2	Description of Support Units	6
	4.3	Measurement Uncertainty	
	4.4	Test Location	6
	4.5	Test Facility	
	4.6	Deviation from Standards	
	4.7	Abnormalities from Standard Conditions	7
5	Equi	pment List	8
6	Radi	o Spectrum Technical Requirement	11
Ŭ			
	6.1	Antenna Requirement	
	6.1.1		
	6.1.2	Conclusion	11
7	Radi	o Spectrum Matter Test Results	12
	7.1	Conducted Emissions at AC Power Line (150kHz-30MHz)	12
	7.1.1		
	7.1.2	•	
	7.1.3		
	7.1.4		
	7.2	Radiated Emissions which fall in the restricted bands	
	7.2.1		
	7.2.2	I	
	7.2.3	I	
	7.2.4		
	7.3	Radiated Spurious Emissions Below 1GHz	
	7.3.1	•	
	7.3.2	Test Mode Description	
	7.3.3		
	7.3.4		
	7.4	Radiated Spurious Emissions Above 1GHz	
	7.4.1		
	7.4.2		
	7.4.3		
	7.4.4		
	7.5	Conducted Peak Output Power	
	7.5.1		
	7.5.2	I	
	7.5.3		
		Unless otherwise agreed in writing, this document is issued by the Company subject to its General Conditions of Service printed overleaf, available on request or accessible at https://www.sgs.com/en/Terms-and-Conditions . Attention is drawn to the limitation of liability, indemnification and jurisdiction issues defined therein. Any holder of this document is advised that information contained hereon reflects to company's findings at the time of its intervention only and within the limits of Client's instructions, if any. The Company's sole responsibility is to its Client and this document does not exonerate parties to a transaction from exercising all their rights and obligations under the transaction documents. This document cannot be reproduced except in full, without prior written approval of the Company. Any unauthorized alteration, forgery or falsification of the content or appearance of this document is unlawful and offenders may be prosecuted to the fullest extent of the law. Unless otherwise stated the results shown in this test report refer only to the sample(s) are retained for 30 days only. Attention: To check the authenticity of testing /inspection report & certificate, please contact us at telephone: (86-755) 8307 1443,	

中国・广东・广州高新技术产业开发区科学城科珠路198号



邮编:510663 t (86-20) 82155555 sgs.china@sgs.com Member of the SGS Group (SGS SA)

t (86-20) 82155555 www.sgsgroup.com.cn



Page: 5 of 53 7.5.4 Measurement Procedure and Data 3 7.6 Minimum 6dB Bandwidth 3 7.6.1 E.U.T. Operation 3 7.6.2 Test Mode Description 3 7.6.3 Test Setup Diagram 3 7.6.4 Measurement Procedure and Data 3 7.7 Power Spectrum Density 3 7.7.1 E.U.T. Operation 3 7.7.2 Test Mode Description 3 7.7.3 Test Setup Diagram 3 7.7.4 Measurement Procedure and Data 3 7.7.5 Test Mode Description 3 7.7.6 Konducted Band Edges Measurement 3 7.8 Conducted Band Edges Measurement 3 7.8.1 E.U.T. Operation 3 7.8.2 Test Mode Description 3 7.8.3 Test Setup Diagram 3 7.8.4 Measurement Procedure and Data 3 7.9 Conducted Spurious Emissions 3 7.9.1 E.U.T. Operation 3 7.9.2 Test Mode Description<	EMC-TRF-01	Rev 1.1	Report No	b.: GZCR240800100601	
7.6 Minimum 6dB Bandwidth			Page:	5 of 53	
7.6.1 E.U.T. Operation 3 7.6.2 Test Mode Description 3 7.6.3 Test Setup Diagram 3 7.6.4 Measurement Procedure and Data 3 7.7 Power Spectrum Density 3 7.7.1 E.U.T. Operation 3 7.7.2 Test Mode Description 3 7.7.3 Test Setup Diagram 3 7.7.4 Measurement Procedure and Data 3 7.8 Conducted Band Edges Measurement 3 7.8.1 E.U.T. Operation 3 7.8.2 Test Mode Description 3 7.8.3 Test Setup Diagram 3 7.8.4 Measurement Procedure and Data 3 7.8.3 Test Setup Diagram 3 7.8.4 Measurement Procedure and Data 3 7.9 Conducted Spurious Emissions 3 7.9.1 E.U.T. Operation 3 7.9.2 Test Mode Description 3 7.9.3 Test Setup Diagram 3 7.9.4 Measurement Procedure and Data 3 7.9.3 <	7.5.4	Measurement Procedure and Data			34
7.6.2Test Mode Description37.6.3Test Setup Diagram37.6.4Measurement Procedure and Data37.7Power Spectrum Density37.7Power Spectrum Density37.7.1E.U.T. Operation37.7.2Test Mode Description37.7.3Test Setup Diagram37.7.4Measurement Procedure and Data37.7.5Conducted Band Edges Measurement37.8Conducted Band Edges Measurement37.8.1E.U.T. Operation37.8.2Test Mode Description37.8.3Test Setup Diagram37.8.4Measurement Procedure and Data37.9Conducted Spurious Emissions37.9.1E.U.T. Operation37.9.2Test Mode Description37.9.3Test Setup Diagram37.9.4Measurement Procedure and Data37.9.3Test Setup Diagram37.9.4Measurement Procedure and Data38Test Setup Photo39EUT Constructional Details (EUT Photos)4	7.6 N	Vinimum 6dB Bandwidth			35
7.6.3Test Setup Diagram37.6.4Measurement Procedure and Data37.7Power Spectrum Density37.7.1E.U.T. Operation37.7.2Test Mode Description37.7.3Test Setup Diagram37.7.4Measurement Procedure and Data37.7.5Conducted Band Edges Measurement37.8Conducted Band Edges Measurement37.8.1E.U.T. Operation37.8.2Test Mode Description37.8.3Test Setup Diagram37.8.4Measurement Procedure and Data37.9Conducted Spurious Emissions37.9.1E.U.T. Operation37.9.2Test Mode Description37.9.3Test Setup Diagram37.9.4Measurement Procedure and Data38Test Setup Photo39EUT Constructional Details (EUT Photos)4	7.6.1	E.U.T. Operation			35
7.6.4MeasurementProcedure and Data37.7Power Spectrum Density37.7.1E.U.T. Operation37.7.2Test Mode Description37.7.3Test Setup Diagram37.7.4Measurement Procedure and Data37.8Conducted Band Edges Measurement37.8.1E.U.T. Operation37.8.2Test Mode Description37.8.3Test Setup Diagram37.8.4Measurement Procedure and Data37.9Conducted Spurious Emissions37.9.1E.U.T. Operation37.9.2Test Mode Description37.9.3Test Setup Diagram37.9.4Measurement Procedure and Data37.9.4Measurement Procedure and Data38Test Setup Photo39EUT Constructional Details (EUT Photos)4	7.6.2	Test Mode Description			35
7.7Power Spectrum Density37.7.1E.U.T. Operation37.7.2Test Mode Description37.7.3Test Setup Diagram37.7.4Measurement Procedure and Data37.8Conducted Band Edges Measurement37.8.1E.U.T. Operation37.8.2Test Mode Description37.8.3Test Setup Diagram37.8.4Measurement Procedure and Data37.9Conducted Spurious Emissions37.9.1E.U.T. Operation37.9.2Test Mode Description37.9.3Test Setup Diagram37.9.4Measurement Procedure and Data37.9.4Measurement Procedure and Data38Test Setup Photo39EUT Constructional Details (EUT Photos)4	7.6.3	Test Setup Diagram			35
7.7.1E.U.T. Operation37.2Test Mode Description37.3Test Setup Diagram37.4Measurement Procedure and Data37.8Conducted Band Edges Measurement37.8Conducted Band Edges Measurement37.8.1E.U.T. Operation37.8.2Test Mode Description37.8.3Test Setup Diagram37.8.4Measurement Procedure and Data37.9Conducted Spurious Emissions37.9.1E.U.T. Operation37.9.2Test Mode Description37.9.3Test Setup Diagram37.9.4Measurement Procedure and Data37.9.4Measurement Procedure and Data38Test Setup Photo39EUT Constructional Details (EUT Photos)4	7.6.4	Measurement Procedure and Data			35
7.7.2Test Mode Description37.7.3Test Setup Diagram37.7.4Measurement Procedure and Data37.8Conducted Band Edges Measurement37.8.1E.U.T. Operation37.8.2Test Mode Description37.8.3Test Setup Diagram37.8.4Measurement Procedure and Data37.9Conducted Spurious Emissions37.9.1E.U.T. Operation37.9.2Test Mode Description37.9.3Test Setup Diagram37.9.4Measurement Procedure and Data37.9.4Measurement Procedure and Data37.9.4Measurement Procedure and Data38Test Setup Diagram39EUT Constructional Details (EUT Photos)4	7.7 F	Power Spectrum Density			36
7.7.3 Test Setup Diagram37.7.4 Measurement Procedure and Data37.8 Conducted Band Edges Measurement37.8 Conducted Band Edges Measurement37.8.1 E.U.T. Operation37.8.2 Test Mode Description37.8.3 Test Setup Diagram37.8.4 Measurement Procedure and Data37.9 Conducted Spurious Emissions37.9.1 E.U.T. Operation37.9.2 Test Mode Description37.9.3 Test Setup Diagram37.9.4 Measurement Procedure and Data37.9.4 Measurement Procedure and Data37.9.4 Measurement Procedure and Data38 Test Setup Photo39 EUT Constructional Details (EUT Photos)4	7.7.1	E.U.T. Operation			36
7.7.4Measurement37.8Conducted Band Edges Measurement37.8.1E.U.T. Operation37.8.2Test Mode Description37.8.3Test Setup Diagram37.8.4Measurement Procedure and Data37.9Conducted Spurious Emissions37.9.1E.U.T. Operation37.9.2Test Mode Description37.9.3Test Setup Diagram37.9.4Measurement Procedure and Data37.9.4Measurement Procedure and Data38Test Setup Photo39EUT Constructional Details (EUT Photos)4	7.7.2	Test Mode Description			36
7.8Conducted Band Edges Measurement37.8.1E.U.T. Operation37.8.2Test Mode Description37.8.3Test Setup Diagram37.8.4Measurement Procedure and Data37.9Conducted Spurious Emissions37.9.1E.U.T. Operation37.9.2Test Mode Description37.9.3Test Setup Diagram37.9.4Measurement Procedure and Data38Test Setup Photo39EUT Constructional Details (EUT Photos)4	7.7.3	Test Setup Diagram			36
7.8.1E.U.T. Operation37.8.2Test Mode Description37.8.3Test Setup Diagram37.8.4Measurement Procedure and Data37.9Conducted Spurious Emissions37.9.1E.U.T. Operation37.9.2Test Mode Description37.9.3Test Setup Diagram37.9.4Measurement Procedure and Data38Test Setup Photo39EUT Constructional Details (EUT Photos)4	7.7.4	Measurement Procedure and Data			36
7.8.2Test Mode Description37.8.3Test Setup Diagram37.8.4Measurement Procedure and Data37.9Conducted Spurious Emissions37.9.1E.U.T. Operation37.9.2Test Mode Description37.9.3Test Setup Diagram37.9.4Measurement Procedure and Data38Test Setup Photo39EUT Constructional Details (EUT Photos)4	7.8 0	Conducted Band Edges Measurement			37
7.8.3Test Setup Diagram37.8.4Measurement Procedure and Data37.9Conducted Spurious Emissions37.9.1E.U.T. Operation37.9.2Test Mode Description37.9.3Test Setup Diagram37.9.4Measurement Procedure and Data38Test Setup Photo39EUT Constructional Details (EUT Photos)4	7.8.1	E.U.T. Operation			37
7.8.4 Measurement Procedure and Data 3 7.9 Conducted Spurious Emissions 3 7.9.1 E.U.T. Operation 3 7.9.2 Test Mode Description 3 7.9.3 Test Setup Diagram 3 7.9.4 Measurement Procedure and Data 8 Test Setup Photo 3 9 EUT Constructional Details (EUT Photos) 4	7.8.2	Test Mode Description			37
7.9 Conducted Spurious Emissions 3 7.9.1 E.U.T. Operation 3 7.9.2 Test Mode Description 3 7.9.3 Test Setup Diagram 3 7.9.4 Measurement Procedure and Data 3 8 Test Setup Photo 3 9 EUT Constructional Details (EUT Photos) 4	7.8.3				
7.9.1E.U.T. Operation37.9.2Test Mode Description37.9.3Test Setup Diagram37.9.4Measurement Procedure and Data38Test Setup Photo39EUT Constructional Details (EUT Photos)4	7.8.4	Measurement Procedure and Data			37
7.9.2 Test Mode Description 3 7.9.3 Test Setup Diagram 3 7.9.4 Measurement Procedure and Data 3 8 Test Setup Photo 3 9 EUT Constructional Details (EUT Photos) 4	7.9 0	Conducted Spurious Emissions			38
7.9.3 Test Setup Diagram 3 7.9.4 Measurement Procedure and Data 3 8 Test Setup Photo 3 9 EUT Constructional Details (EUT Photos) 4	7.9.1	E.U.T. Operation			38
7.9.4 Measurement Procedure and Data	7.9.2	Test Mode Description			38
 8 Test Setup Photo	7.9.3	Test Setup Diagram			38
9 EUT Constructional Details (EUT Photos)4	7.9.4	Measurement Procedure and Data			38
	8 Test S	Setup Photo			39
10 Appendix4	9 EUT C	Constructional Details (EUT Photos)			40
	10 Apper	ndix			41



Unless otherwise agreed in writing, this document is issued by the Company subject to its General Conditions of Service printed overleaf, available on request or accessible at <u>https://www.sgs.com/en/Terms-and-Conditions</u>. Attention is drawn to the limitation of liability, indemnification and jurisdiction issues defined therein. Any holder of this document is advised that information contained hereon reflects the Company's findings at the time of its intervention only and within the limits of Cilent's instructions, if any. The Company's sole responsibility is to its Client and this document does not exonerate parties to a transaction from exercising all their rights and obligations under the transaction documents. This document cannot be reproduced except in full, without prior written approval of the Company. Any unauthorized alteration, forgery or falsification of the content or appearance of this document is unlawful and offenders may be prosecuted to the fullest extent of the law. Unless otherwise stated the results shown in this test report refer only to the sample(s) tested and such sample(s) are retained for 30 days only. Attention: To check the authenticity of testing /inspection report & certificate, please contact us at telephone: (86-755) 8307 1443, or email: <u>CN.Doccheck@ags.com</u>

es Co., Ltd. No. 198, Kezhu Road, Science City, Economic & Technological Development Area, Guangzhou, Guangdong, China 510663 中国・广东・广州高新技术产业开发区科学城科珠路198号 邮编:510663 t (86-20) 82155555 www.sgsgroup.com.cn t (86-20) 82155555 sgs.china@sgs.com



EMC-TRF-01 Rev 1.1

Report No.: GZCR240800100601 Page: 6 of 53

4 General Information

4.1 Details of E.U.T.

Power supply:	AC 120V 60Hz
Test voltage:	AC 120V 60Hz
Cable(s):	AC mains, 3 wires, 2.0m, unshielded.
Antenna Number:	2 (one for BLE and the other for BT Classic)
Operation Frequency:	2402MHz to 2480MHz
Modulation Type:	GFSK
Number of Channels:	40
Channel Spacing:	1MHz
Antenna type	PCB Antenna
Antenna Gain:	-4.26dBi according to antenna specification

Remark: The information in this section is provided by the applicant or manufacturer, SGS is not liable to the accuracy, suitability, reliability or/and integrity of the information.

4.2 Description of Support Units

The EUT has been tested as an independent unit.

4.3 Measurement Uncertainty

certainty
:; 3m);±4.38dB 5.12dB (1GHz- Hz-18GHz); 40GHz)
8dB (10m)
±5.38dB (6GHz- GHz-40GHz)

Remark:

The U_{lab} (lab Uncertainty) is less than U_{cispr} (CISPR Uncertainty) or U_{ETSI} (ETSI Uncertainty).

Emission decision rule:

- Compliance is deemed to occur if no measured disturbance level exceeds the disturbance limit, marked as Pass in the report.

 Non-compliance is deemed to occur if any measured disturbance level exceeds the disturbance limit, marked as Fail in the report.

4.4 Test Location

All tests were performed at:



Unless otherwise agreed in writing, this document is issued by the Company subject to its General Conditions of Service printed overleaf, available on request or accessible at https://www.sgs.com/en/Terms-and-Conditions. Attention is drawn to the limitation of liability, indemnification and jurisdiction issues defined therein. Any holder of this document is advised that information contained hereon reflects the Company's findings at the time of its intervention only and within the limits of Client's Instructions, if any. The Company's sole responsibility is to its Client and this document does not exonerate parties to a transaction from exercising all their rights and obligations under the transaction documents. This document cannot be reproduced except in full, without prior written approval of the Company. Any unauthorized alteration, forgery or falsification of the content or appearance of this document is unlawful and offenders may be prosecuted to the fullest extent of the law. Unless otherwise stated the results shown in this test report refer only to the sample(s) tested and such sample(s) are retained for 30 days only. **Attention: To check the authenticity of testing /inspection report & certificate, please contact us at telephone: (86-755) 8307 1443, or email: CN.Doccheck@esg.com**

or email: <u>CN.Doccheck@sgs.com</u> s Co.,Ltd. No.198, Kezhu Road, Science City, Economic & Technological Development Area, Guangzhou, Guangdong, China 510663 t (86–20) 82155555 www.sgsgroup.com.cn

中国·广东·广州高新技术产业开发区科学城科珠路198号 邮编:510663

t (86-20) 82155555 sgs.china@sgs.com



EMC-TRF-01 Rev 1.1

Report No.: GZCR240800100601 7 of 53 Page:

SGS-CSTC Standards Technical Services Co., Ltd., Guangzhou Branch EMC Laboratory, No.198, Kezhu Road, Science City, Economic & Technological Development Area, Guangzhou, Guangdong, China 510663 Tel: +86 20 82155555

No tests were sub-contracted.

4.5 Test Facility

The test facility is recognized, certified, or accredited by the following organizations:

ACMA

SGS-CSTC Standards Technical Services Co., Ltd., EMC Laboratory can also perform testing for the Australian/New Zealand Regulatory Compliance Mark (RCM).

• SGS UK(Certificate No.: 32), SGS-TUV SAARLAND and SGS-FIMKO

Have approved SGS-CSTC Standards Technical Services Co., Ltd., EMC Laboratory as a supplier of EMC TESTING SERVICES and SAFETY TESTING SERVICES.

FCC Recognized Accredited Test Firm(Registration No.: 486818)

SGS-CSTC Standards Technical Services Co., Ltd., EMC Laboratory has been accredited and fully described in a report filed with the (FCC) Federal Communications Commission. The acceptance letter from the FCC is maintained in our files. Designation Number: CN5016. Test Firm Registration Number: 486818.

ISED (Registration No.: 4620B, CAB identifier: CN0052)

SGS-CSTC Standards Technical Services Co., Ltd., has been registered by Innovation Science and Economic Development Canada for Wireless Device Testing laboratories to test to Canadian radio equipment requirements. Registration No. 4620B, CAB identifier: CN0052.

VCCI (Registration No.: R-12460, C-12584, G-20107 and T-11179)

The 10m Semi-anechoic chamber, 966 Anechoic Chamber and Shielded Room of SGS-CSTC Standards Technical Services Co., Ltd. have been registered in accordance with the Regulations for Voluntary Control Measures with Registration No.: R-12460, C-12584, G-20107 and T-11179 respectively.

CBTL (Lab Code: TL129)

SGS-CSTC Standards Technical Services Co., Ltd., E&E Laboratory has been assessed and fully comply with the requirements of ISO/IEC 17025:2017, the Basic Rules, IECEE 01 and Rules of procedure IECEE 02, and the relevant IECEE CB-Scheme Operational documents.

4.6 Deviation from Standards

None

4.7 Abnormalities from Standard Conditions

None



Unless otherwise agreed in writing, this document is issued by the Company subject to its General Conditions of Service printed overleaf, available on request or accessible at <u>https://www.sgs.com/en/Terms-and-Conditions</u>. Attention is drawn to the limitation of ilability, indemnification and jurisdiction issues defined therein. Any holder of this document is advised that information contained hereon reflects the Company's findings at the time of its intervention only and within the limits of Cilent's instructions, if any. The Company's sole responsibility is to its Client and this document does not exonerate parties to a transaction form exercising all their rights and obligations under the transaction documents. This document cannot be reproduced except in full, without prior written approval of the Company. Any unauthorized alteration, forgery or falsification of the content or appearance of this document is unlawful and offenders may be prosecuted to the fullest extent of the law. Unless otherwise stated the results shown in this test report refer only to the sample(s) tested and such sample(s) are retained for 30 days only. Attention: To check the authenticity of testing /inspection report & certificate, please contact us at telephone: (86-755) 8307 1443, or email: **CN_Doccheck@ags.com**

es Co., Ltd. | No. 198, Kezhu Road, Science City, Economic & Technological Development Area, Guangzhou, Guangdong, China 510663 中国・广东・广州高新技术产业开发区科学城科珠路198号 邮编:510663 t (86-20) 82155555 www.sgsgroup.com.cn t (86-20) 82155555 sgs.china@sgs.com



EMC-TRF-01 Rev 1.1 Report No.: GZCR240800100601 Page: 8 of 53

Equipment List 5

Conducted Emissions at AC Power Line (150kHz-30MHz)								
Equipment Manufacturer Model No. Inventory No. Cal Date Cal Due Dat								
Coaxial Cable	HangTianXing	2m	EMC0107	2023-08-24	2025-08-23			
Shielding Room	ChangZhou ZhongYu	8m x 3m x 3.8m	EMC0306	2022-10-16	2025-10-15			
Two-Line V-Network-GZ	Rohde & Schwarz	ENV216	EMC2135	2023-09-08	2024-09-07			
EMI Test Receiver (9kHz-3.6GHz)	Rohde & Schwarz	ESR3	EMC2221	2024-05-13	2025-05-12			
Test Software E3r	Audix	Ver.6.11812	GZE100-77	N/A	N/A			

Radiated Emissions which fall in the restricted bands					
Equipment	Manufacturer	Model No.	Inventory No.	Cal Date	Cal Due Date
1GHz-26.5 GHz Pre- Amplifier	Agilent	8449B	EMC0521	2023-11-10	2024-11-09
EMI Test Receiver (10Hz-26.5GHz)	Rohde & Schwarz	ESIB26	EMC0522	2023-12-15	2024-12-14
Chamber cable (Above 1GHz)	Scoflex	KMKM-8.0m	EMC0545	2022-08-24	2024-08-23
Horn Antenna (1GHz- 18GHz)	SCHWARZBECK MESS-ELEKTRONIK	BBHA 9120D	EMC2026	2022-09-23	2025-09-22
Horn Antenna (14- 40GHz)	SCHWARZBECK	BBHA 9170	EMC2041	2023-06-18	2026-06-17
EXA Signal Analyzer (10Hz-44GHz)	Keysight	N9010A	EMC2138	2023-08-23	2024-08-22
MXE EMI Receiver (10Hz-8.4GHz)	Keysight	N9038A	EMC2139	2023-10-20	2024-10-19
966 Anechoic Chamber	C.R.T	9m x 6m x 6m	EMC2142	2023-12-20	2026-12-19
Test Software E3	Audix	Ver.6.120110a	GZE100-61	N/A	N/A



Unless otherwise agreed in writing, this document is issued by the Company subject to its General Conditions of Service printed overleaf, available on request or accessible at <u>https://www.sgs.com/en/Terms-and-Conditions</u>. Attention is drawn to the limitation of liability, indemnification and jurisdiction issues defined therein. Any holder of this document is advised that information contained hereon reflects the Company's findings at the time of its intervention only and within the limits of Cilent's instructions, if any. The Company's sole responsibility is to its Client and this document does not exonerate parties to a transaction from exercising all their rights and obligations under the transaction documents. This document cannot be reproduced except in full, without prior written approval of the Company. Any unauthorized alteration, forgery or falsification of the content or appearance of this document is unlawful and offenders may be prosecuted to the fullest extent of the law. Unless otherwise stated the results shown in this test report refer only to the sample(s) tested and such sample(s) are retained for 30 days only. Attention: To check the authenticity of testing /inspection report & certificate, please contact us at telephone: (86-755) 8307 1443, or email: <u>CN.Doccheck@ags.com</u>

es Co., Ltd. No. 198, Kezhu Road, Science City, Economic & Technological Development Area, Guangzhou, Guangdong, China 510663 中国・广东・广州高新技术产业开发区科学城科珠路198号 邮编:510663



EMC-TRF-01 Rev 1.1

Report No.: GZCR240800100601 Page: 9 of 53

Radiated Spurious Emissions Below 1GHz						
Equipment	Manufacturer	Model No.	Inventory No.	Cal Date	Cal Due Date	
10m Semi-Anechoic Chamber	ETS	N/A	EMC0530	2022-10-16	2025-10-15	
Coaxial cable	Mirco-COAX UTIFLEX	311A	EMC0540	2023-06-14	2025-06-13	
Amplifier (9kHz-1.3GHz)	HP	8447F	EMC2065	2024-06-17	2025-06-16	
Active Loop Antenna- RED	ETS-Lindgren	6502	EMC2190	2024-04-08	2026-04-07	
EMI Test Receiver (9kHz-7GHz)	Rohde & Schwarz	ESR7	EMC2220	2024-05-13	2025-05-12	
Test Software E3	Audix	Ver.6.120110a	GZE100-61	N/A	N/A	
Trilog Broadband Antenna (25MHz-1GHz)	SCHWARZBECK MESS-ELEKTRONIK	VULB 9168	EMC2174	2022-06-19	2025-06-18	

Radiated Spurious Emissions Above 1GHz							
Equipment	Manufacturer	Model No.	Inventory No.	Cal Date	Cal Due Date		
1GHz-26.5 GHz Pre- Amplifier	Agilent	8449B	EMC0521	2023-11-10	2024-11-09		
EMI Test Receiver (10Hz-26.5GHz)	Rohde & Schwarz	ESIB26	EMC0522	2023-12-15	2024-12-14		
Chamber cable (Above 1GHz)	Scoflex	KMKM-8.0m	EMC0545	2022-08-24	2024-08-23		
Horn Antenna (1GHz- 18GHz)	SCHWARZBECK MESS-ELEKTRONIK	BBHA 9120D	EMC2026	2022-09-23	2025-09-22		
Horn Antenna (14- 40GHz)	SCHWARZBECK	BBHA 9170	EMC2041	2023-06-18	2026-06-17		
2.4GHz Filter	Micro-Tronics	BRM 50702	EMC2069	2023-11-10	2024-11-09		
EXA Signal Analyzer (10Hz-44GHz)	Keysight	N9010A	EMC2138	2023-08-23	2024-08-22		
MXE EMI Receiver (10Hz-8.4GHz)	Keysight	N9038A	EMC2139	2023-10-20	2024-10-19		
966 Anechoic Chamber	C.R.T	9m x 6m x 6m	EMC2142	2023-12-20	2026-12-19		
Test Software E3	Audix	Ver.6.120110a	GZE100-61	N/A	N/A		

RF Conducted Test					
Equipment	Manufacturer	Model No.	Inventory No.	Cal Date	Cal Due Date
MI CABLE	SGS-EMC	0.8M	EMC2137	2023-11-02	2025-11-01
4X4 Power sensor Unit	TST	TSPS2023R	EMC2226	2023-08-23	2024-08-22
Test Software	TST	V2.0	GZE100-78	N/A	N/A
EXA Signal Analyzer (10Hz-44GHz)	Keysight	N9010A	EMC2138	2023-08-23	2024-08-22



Unless otherwise agreed in writing, this document is issued by the Company subject to its General Conditions of Service printed overleaf, available on request or accessible at <u>https://www.sgs.com/en/Terms-and-Conditions</u>. Attention is drawn to the limitation of liability, indemnification and jurisdiction issues defined therein. Any holder of this document is advised that information contained hereon reflects the Company's findings at the time of its intervention only and within the limits of Cilent's instructions, if any. The Company's sole responsibility is to its Client and this document does not exonerate parties to a transaction from exercising all their rights and obligations under the transaction documents. This document cannot be reproduced except in full, without prior written approval of the Company. Any unauthorized alteration, forgery or falsification of the content or appearance of this document is unlawful and offenders may be prosecuted to the fullest extent of the law. Unless otherwise stated the results shown in this test report refer only to the sample(s) tested and such sample(s) are retained for 30 days only. Attention: To check the authenticity of testing /inspection report & certificate, please contact us at telephone: (86-755) 8307 1443, or email: <u>CN.Doccheck@ags.com</u>

or email: <u>CN.Doccheck@sgs.com</u> § Co.,Ltd. No.198, Kezhu Road, Science City, Economic & Technological Development Area, Guangzhou, Guangdong, China 510663 t (86–20) 82155555 www.sgsgroup.com.cn

no. 139, nearly road, oblighted till, continuint a recultioning of reprinting of a state of the state of th

t (86–20) 82155555 sgs.china@sgs.com



EMC-TRF-01 Rev 1.1

ſ

Report No.: GZCR240800100601 Page: 10 of 53

	General used equipment								
Equipment Manufacturer Model No Inventory					Cal Date	Cal Due Date			
	DMM	Fluke	73	EMC0006	2024-06-13	2025-06-12			



Unless otherwise agreed in writing, this document is issued by the Company subject to its General Conditions of Service printed overleaf, available on request or accessible at <u>https://www.sgs.com/en/Terms-and-Conditions</u>. Attention is drawn to the limitation of liability, indemnification and jurisdiction issues defined therein. Any holder of this document is advised that information contained hereon reflects the Company's findings at the time of its intervention only and within the limits of Cilent's instructions, if any. The Company's sole responsibility is to its Client and this document does not exonerate parties to a transaction from exercising all their rights and obligations under the transaction documents. This document cannot be reproduced except in full, without prior written approval of the Company. Any unauthorized alteration, forgery or falsification of the content or appearance of this document is unlawful and offenders may be prosecuted to the fullest extent of the law. Unless otherwise stated the results shown in this test report refer only to the sample(s) tested and such sample(s) are retained for 30 days only. Attention: To check the authenticity of testing /inspection report & certificate, please contact us at telephone: (86-755) 8307 1443, or email: <u>CN.Doccheck@ags.com</u>

es Co., Ltd. No. 198, Kezhu Road, Science City, Economic & Technological Development Area, Guangzhou, Guangdong, China 510663 中国・广东・广州高新技术产业开发区科学城科珠路198号 邮编:510663

t (86-20) 82155555 www.sgsgroup.com.cn t (86-20) 82155555 sgs.china@sgs.com Member of the SGS Group (SGS SA)



EMC-TRF-01 Rev 1.1

Report No.: GZCR240800100601 Page: 11 of 53

Radio Spectrum Technical Requirement 6

6.1 Antenna Requirement

6.1.1 Test Requirement:

47 CFR Part 15, Subpart C 15.203 & 15.247(b)(4)

6.1.2 Conclusion

Standard Requirement:

An intentional radiator shall be designed to ensure that no antenna other than that furnished by the responsible party shall be used with the device. The use of a permanently attached antenna or of an antenna that uses a unique coupling to the intentional radiator, the manufacturer may design the unit so that a broken antenna can be replaced by the user, but the use of a standard antenna jack or electrical connector is prohibited 15.247(b) (4) requirement: The conducted output power limit specified in paragraph (b) of this section is based on the use of antennas with directional gains that do not exceed 6 dBi. Except as shown in paragraph (c) of this section, if transmitting antennas of directional gain greater than 6 dBi are used, the conducted output power from the intentional radiator shall be reduced below the stated values in paragraphs (b)(1), (b)(2), and (b)(3) of this section, as appropriate, by the amount in dB that the directional gain of the antenna exceeds 6 dBi.

EUT Antenna:

The antenna is integrated on the main PCB and no consideration of replacement.

The best case gain of the antenna is -4.26 dBi.

Antenna location: Refer to internal photo.



Unless otherwise agreed in writing, this document is issued by the Company subject to its General Conditions of Service printed overleaf, available on request or accessible at <u>https://www.sgs.com/en/Terms-and-Conditions</u>. Attention is drawn to the limitation of ilability, indemnification and jurisdiction issues defined therein. Any holder of this document is advised that information contained hereon reflects the Company's findings at the time of its intervention only and within the limits of Cilent's instructions, if any. The Company's sole responsibility is to its Client and this document does not exonerate parties to a transaction form exercising all their rights and obligations under the transaction documents. This document cannot be reproduced except in full, without prior written approval of the Company. Any unauthorized alteration, forgery or falsification of the content or appearance of this document is unlawful and offenders may be prosecuted to the fullest extent of the law. Unless otherwise stated the results shown in this test report refer only to the sample(s) tested and such sample(s) are retained for 30 days only. Attention: To check the authenticity of testing /inspection report & certificate, please contact us at telephone: (86-755) 8307 1443, or email: **CN_Doccheck@ags.com**

No.198, Kezhu Road, Science City, Economic & Technological Development Area, Guangzhou, Guangdong, China 510663 中国・广东・广州高新技术产业开发区科学城科珠路198号 邮编:510663



EMC-TRF-01 Rev 1.1

Report No.: GZCR240800100601 Page: 12 of 53

7 Radio Spectrum Matter Test Results

7.1 Conducted Emissions at AC Power Line (150kHz-30MHz)

Test Requirement	47 CFR Part 15, Subpart C 15.207
Test Method:	ANSI C63.10 (2013) Section 6.2

Limit:

Frequency of emission	Conducted limit (dBµV)				
(MHz)	Quasi-peak	Average			
0.15-0.5	66 to 56*	56 to 46*			
0.5-5	56	46			
5-30	60	50			
*Decreases with the logarithm of the frequency.					
Detector: Peak for pre-scan (9kł	Iz resolution bandwidth) 0.15M to 3	30MHz			

7.1.1 E.U.T. Operation

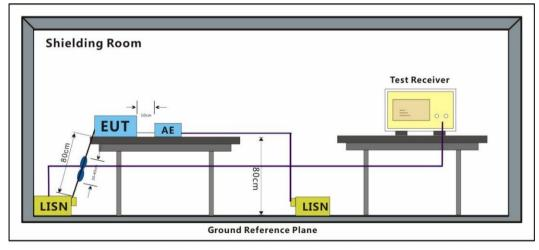
Operating Environment:

Temperature:	23.0 °C	Humidity:	55.1 % RH	Atmospheric Pressure:	1004	mbar

7.1.2 Test Mode Description

Pre-scan / Final test	Mode Code	Description
Final test	07	TX mode_Keep the EUT in continuously transmitting mode with GFSK modulation.

7.1.3 Test Setup Diagram





Unless otherwise agreed in writing, this document is issued by the Company subject to its General Conditions of Service printed overleaf, available on request or accessible at <u>https://www.sgs.com/en/Terms-and-Conditions</u>. Attention is drawn to the limitation of liability, indemnification and jurisdiction issues defined therein. Any holder of this document is advised that information contained hereon reflects the Company's findings at the time of its intervention only and within the limits of Cilent's instructions, if any. The Company's sole responsibility is to its Client and this document does not exonerate parties to a transaction from exercising all their rights and obligations under the transaction documents. This document cannot be reproduced except in full, without prior written approval of the Company. Any unauthorized alteration, forgery or falsification of the content or appearance of this document is unlawful and offenders may be prosecuted to the fullest extent of the law. Unless otherwise stated the results shown in this test report refer only to the sample(s) tested and such sample(s) are retained for 30 days only. Attention: To check the authenticity of testing /inspection report & certificate, please contact us at telephone: (86-755) 8307 1443, or email: <u>CN.Doccheck@ags.com</u>

or email: <u>CN.Doccheck@sgs.com</u> (s Co., Ltd. No.198, Kezhu Road, Science City, Economic & Technological Development Area, Guangzhou, Guangdong, China 510663 t (86–20) 82155555

中国・广东・广州高新技术产业开发区科学城科珠路198号 邮编:510663

www.sgsgroup.com.cn



EMC-TRF-01 Rev 1.1 Report No.: GZCR240800100601 13 of 53 Page:

7.1.4 Measurement Procedure and Data

1) The mains terminal disturbance voltage test was conducted in a shielded room.

2) The EUT was connected to AC power source through a LISN 1 (Line Impedance Stabilization Network) which provides a 50ohm/50µH + 5ohm linear impedance. The power cables of all other units of the EUT were connected to a second LISN 2, which was bonded to the ground reference plane in the same way as the LISN 1 for the unit being measured. A multiple socket outlet strip was used to connect multiple power cables to a single LISN provided the rating of the LISN was not exceeded.

3) The tabletop EUT was placed upon a non-metallic table 0.8m above the ground reference plane. And for floor-standing arrangement, the EUT was placed on the horizontal ground reference plane.

4) The test was performed with a vertical ground reference plane. The rear of the EUT shall be 0.4 m from the vertical ground reference plane. The vertical ground reference plane was bonded to the horizontal ground reference plane. The LISN 1 was placed 0.8 m from the boundary of the unit under test and bonded to a ground reference plane for LISNs mounted on top of the ground reference plane. This distance was between the closest points of the LISN 1 and the EUT. All other units of the EUT and associated equipment was at least 0.8 m from the LISN 2.

5) In order to find the maximum emission, the relative positions of equipment and all of the interface cables must be changed according to ANSI C63.10 on conducted measurement.

Remark: Level=Read Level+ Cable Loss+ LISN Factor



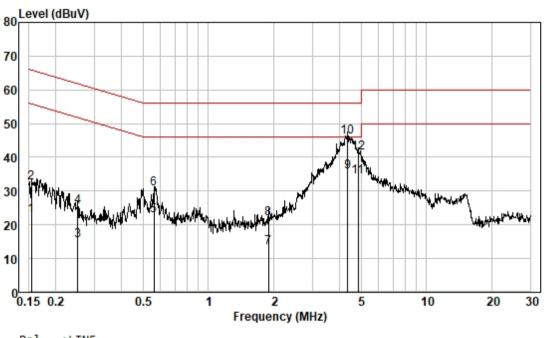
Unless otherwise agreed in writing, this document is issued by the Company subject to its General Conditions of Service printed overleaf, available on request or accessible at <u>https://www.sgs.com/en/Terms-and-Conditions</u>. Attention is drawn to the limitation of ilability, indemnification and jurisdiction issues defined therein. Any holder of this document is advised that information contained hereon reflects the Company's findings at the time of its intervention only and within the limits of Cilent's instructions, if any. The Company's sole responsibility is to its Client and this document does not exonerate parties to a transaction form exercising all their rights and obligations under the transaction documents. This document cannot be reproduced except in full, without prior written approval of the Company. Any unauthorized alteration, forgery or falsification of the content or appearance of this document is unlawful and offenders may be prosecuted to the fullest extent of the law. Unless otherwise stated the results shown in this test report refer only to the sample(s) tested and such sample(s) are retained for 30 days only. Attention: To check the authenticity of testing /inspection report & certificate, please contact us at telephone: (86-755) 8307 1443, or email: **CN_Doccheck@ags.com**

No. 198, Kezhu Road, Science City, Economic & Technological Development Area, Guangzhou, Guangdong, China 510663 中国・广东・广州高新技术产业开发区科学城科珠路198号 邮编:510663 t (86-20) 82155555 www.sgsgroup.com.cn t (86-20) 82155555 sgs.china@sgs.com



EMC-TRF-01 Rev 1.1

Report No.: GZCR240800100601 Page: 14 of 53



Test Mode: 07; Line: Live line

Pol :LINE Mode :RT Model :7747EA Power :

	Frequenc MHz	Read Level dBuV	Cable Loss dB	LISN Factor dB	Measured Level dBuV	Limit Line dBuV	Over Limit dB	Remark
1	0.154	13.11	0.04	9.55	22.70	55.78	-33.08	Average
2	0.154	22.76	0.04	9.55	32.35	65.78	-33.43	QP
3	0.252	5.88	0.04	9.56	15.48	51.69	-36.21	Average
4	0.252	15.93	0.04	9.56	25.53	61.69	-36.16	QP
5	0.561	13.17	0.05	9.57	22.79	46.00	-23.21	Average
6	0.561	21.09	0.05	9.57	30.71	56.00	-25.29	QP
7	1.888	3.47	0.12	9.57	13.16	46.00	-32.84	Average
8	1.888	12.28	0.12	9.57	21.97	56.00	-34.03	QP
9	4.338	25.89	0.18	9.61	35.68	46.00	-10.32	Average
10	4.338	36.13	0.18	9.61	45.92	56.00	-10.08	QP
11	4.848	24.28	0.19	9.63	34.10	46.00	-11.90	Average
12	4.848	31.37	0.19	9.63	41.19	56.00	-14.81	QP



Unless otherwise agreed in writing, this document is issued by the Company subject to its General Conditions of Service printed overleaf, available on request or accessible at <u>https://www.sgs.com/en/Terms-and-Conditions</u>. Attention is drawn to the limitation of liability, indemnification and jurisdiction issues defined therein. Any holder of this document is advised that information contained hereon reflects the Company's findings at the time of its intervention only and within the limits of Cilent's instructions, if any. The Company's sole responsibility is to its Client and this document does not exonerate parties to a transaction from exercising all their rights and obligations under the transaction documents. This document cannot be reproduced except in full, without prior written approval of the Company. Any unauthorized alteration, forgery or falsification of the content or appearance of this document is unlawful and offenders may be prosecuted to the fullest extent of the law. Unless otherwise stated the results shown in this test report refer only to the sample(s) tested and such sample(s) are retained for 30 days only. Attention: To check the authenticity of testing /inspection report & certificate, please contact us at telephone: (86-755) 8307 1443, or email: <u>CN.Doccheck@ags.com</u>

es Co., Ltd. No. 198, Kezhu Road, Science City, Economic & Technological Development Area, Guangzhou, Guangdong, China 510663 中国・广东・广州高新技术产业开发区科学城科珠路198号 邮编:510663

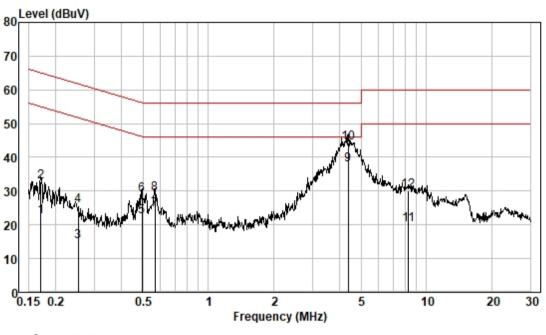
t (86-20) 82155555 www.sgsgroup.com.cn

t (86-20) 82155555 sgs.china@sgs.com



EMC-TRF-01 Rev 1.1

Report No.: GZCR240800100601 Page: 15 of 53



Test Mode: 07; Line: Neutral Line

Pol :NEUTRAL Mode :RT Model :7747EA Power :

	Frequenc MHz	Read Level dBuV	Cable Loss dB	LISN Factor dB	Measured Level dBuV	Limit Line dBuV	Over Limit dB	Remark
1	0.170	12.84	0.04	9.52	22.40	54.94	-32.54	Average
2	0.170	23.25	0.04	9.52	32.81	64.94	-32.13	QP
3	0.253	5.52	0.04	9.53	15.09	51.64	-36.55	Average
4	0.253	16.00	0.04	9.53	25.57	61.64	-36.07	QP
5	0.497	12.92	0.05	9.54	22.51	46.05	-23.54	Average
6	0.497	19.26	0.05	9.54	28.85	56.05	-27.20	QP
7	0.567	14.94	0.05	9.55	24.54	46.00	-21.46	Average
8	0.567	19.59	0.05	9.55	29.19	56.00	-26.81	QP
9	4.361	28.14	0.18	9.60	37.92	46.00	-8.08	Average
10	4.361	34.37	0.18	9.60	44.15	56.00	-11.85	QP
11	8.279	10.00	0.23	9.71	19.94	50.00	-30.06	Average
12	8.279	20.04	0.23	9.71	29.98	60.00	-30.02	QP



Unless otherwise agreed in writing, this document is issued by the Company subject to its General Conditions of Service printed overleaf, available on request or accessible at <u>https://www.sgs.com/en/Terms-and-Conditions</u>. Attention is drawn to the limitation of liability, indemnification and jurisdiction issues defined therein. Any holder of this document is advised that information contained hereon reflects the Company's findings at the time of its intervention only and within the limits of Cilent's instructions, if any. The Company's sole responsibility is to its Client and this document does not exonerate parties to a transaction from exercising all their rights and obligations under the transaction documents. This document cannot be reproduced except in full, without prior written approval of the Company. Any unauthorized alteration, forgery or falsification of the content or appearance of this document is unlawful and offenders may be prosecuted to the fullest extent of the law. Unless otherwise stated the results shown in this test report refer only to the sample(s) tested and such sample(s) are retained for 30 days only. Attention: To check the authenticity of testing /inspection report & certificate, please contact us at telephone: (86-755) 8307 1443, or email: <u>CN.Doccheck@ags.com</u>

es Co., Ltd. No. 198, Kezhu Road, Science City, Economic & Technological Development Area, Guangzhou, Guangdong, China 510663 中国・广东・广州高新技术产业开发区科学城科珠路198号 邮编:510663

t (86-20) 82155555 www.sgsgroup.com.cn t (86-20) 82155555 sgs.china@sgs.com



Report No.: GZCR240800100601 Page: 16 of 53

7.2 Radiated Emissions which fall in the restricted bands

Test Requirement	47 CFR Part 15, Subpart C 15.205 & 15.209
Test Method:	ANSI C63.10 (2013) Section 6.10.5
Limit:	

Test Distance: 3 m

Frequency (MHz)	Field strength (microvolts/meter)	Measurement distance(meters)
0.009-0.490	2400/F(kHz)	300
0.490-1.705	24000/F(kHz)	30
1.705-30.0	30	30
30-88	100	3
88-216	150	3
216-960	200	3
Above 960	500	3

Remark: The emission limits shown in the above table are based on measurements employing a CISPR quasi-peak detector except for the frequency bands 9-90kHz, 110-490kHz and above 1000 MHz. Radiated emission limits in these three bands are based on measurements employing an average detector, the peak field strength of any emission shall not exceed the maximum permitted average limits specified above by more than 20 dB under any condition of modulation.

7.2.1 E.U.T. Operation

Operating Environment:

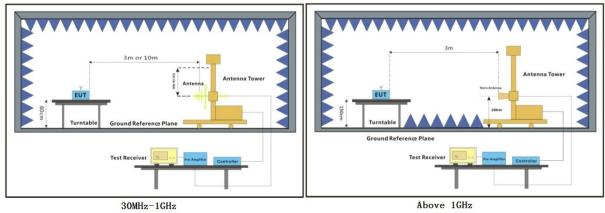
Temperature:	25.2 °C	Humidity:	59.8 % RH	Atmospheric Pressure:	1003	mbar

7.2.2 Test Mode Description

Pre-scan / Final test	Mode Code	Description		
Final test	07	TX mode_Ke		

TX mode_Keep the EUT in continuously transmitting mode with GFSK modulation.

7.2.3 Test Setup Diagram





Unless otherwise agreed in writing, this document is issued by the Company subject to its General Conditions of Service printed overleaf, available on request or accessible at <u>https://www.sgs.com/en/Terms-and-Conditions</u>. Attention is drawn to the limitation of liability, indemnification and jurisdiction issues defined therein. Any holder of this document is advised that information contained hereon reflects the Company's findings at the time of its intervention only and within the limits of Cilent's instructions, if any. The Company's sole responsibility is to its Client and this document does not exonerate parties to a transaction from exercising all their rights and obligations under the transaction documents. This document cannot be reproduced except in full, without prior written approval of the Company. Any unauthorized alteration, forgery or falsification of the content or appearance of this document is unlawful and offenders may be prosecuted to the fullest extent of the law. Unless otherwise stated the results shown in this test report refer only to the sample(s) tested and such sample(s) are retained for 30 days only. Attention: To check the authenticity of testing /inspection report & certificate, please contact us at telephone: (86-755) 8307 1443, or email: **CN_Doccheck@ags.com**

or email: <u>CN.Doccheck@sgs.com</u> No.198, Kezhu Road, Science City, Economic & Technological Development Area, Guangzhou, Guangdong, China 510663 t (86-20) 82155555 中国・广东・广州高新技术产业开发区科学城科珠路198号 邮编: 510663 t (86-20) 82155555

t (86-20) 82155555 sgs.china@sgs.com

www.sgsgroup.com.cn



EMC-TRF-01 Rev 1.1 Report No.: GZCR240800100601 17 of 53 Page:

7.2.4 Measurement Procedure and Data

a. For below 1GHz, the EUT was placed on the top of a rotating table 0.8 meters above the ground at a 3 or 10 meter semi-anechoic chamber. The table was rotated 360 degrees to determine the position of the highest radiation.

b. For above 1GHz, the EUT was placed on the top of a rotating table 1.5 meters above the ground at a 3 meter fully-anechoic chamber. The table was rotated 360 degrees to determine the position of the highest radiation.

c. The EUT was set 3 or 10 meters away from the interference-receiving antenna, which was mounted on the top of a variable-height antenna tower.

d. The antenna height is varied from one meter to four meters above the ground to determine the maximum value of the field strength. Both horizontal and vertical polarizations of the antenna are set to make the measurement.

e. For each suspected emission, the EUT was arranged to its worst case and then the antenna was tuned to heights from 1 meter to 4 meters (for the test frequency of below 30MHz, the antenna was tuned to heights 1 meter) and the rotatable table was turned from 0 degrees to 360 degrees to find the maximum reading.

f. The test-receiver system was set to Peak Detect Function and Specified Bandwidth with Maximum Hold Mode.

g. If the emission level of the EUT in peak mode was 10dB lower than the limit specified, then testing could be stopped and the peak values of the EUT would be reported. Otherwise the emissions that did not have 10dB margin would be re-tested one by one using peak, guasi-peak or average method as specified and then reported in a data sheet.

h. Test the EUT in the lowest channel, the Highest channel.

i. The radiation measurements are performed in X, Y, Z axis positioning for Transmitting mode, and found the X axis positioning which it is the worst case.

j. Repeat above procedures until all frequencies measured was complete.

Remark 1: Level= Read Level+ Cable Loss+ Antenna Factor- Preamp Factor

Remark 2: For frequencies above 1GHz, the field strength limits are based on average limits. However, the peak field strength of any emission shall not exceed the maximum permitted average limits specified above by more than 20 dB under any condition of modulation. For the emissions whose peak level is lower than the average limit, only the peak measurement is shown in the report.



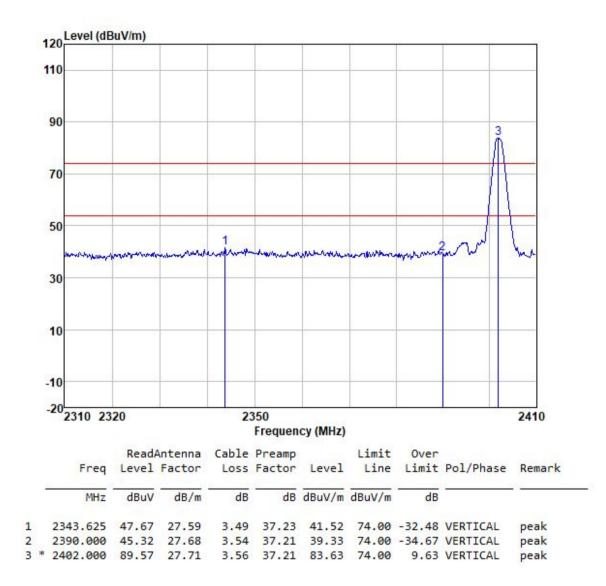
Unless otherwise agreed in writing, this document is issued by the Company subject to its General Conditions of Service printed overleaf, available on request or accessible at <u>https://www.sgs.com/en/Terms-and-Conditions</u>. Attention is drawn to the limitation of ilability, indemnification and jurisdiction issues defined therein. Any holder of this document is advised that information contained hereon reflects the Company's findings at the time of its intervention only and within the limits of Cilent's instructions, if any. The Company's sole responsibility is to its Client and this document does not exonerate parties to a transaction form exercising all their rights and obligations under the transaction documents. This document cannot be reproduced except in full, without prior written approval of the Company. Any unauthorized alteration, forgery or falsification of the content or appearance of this document is unlawful and offenders may be prosecuted to the fullest extent of the law. Unless otherwise stated the results shown in this test report refer only to the sample(s) tested and such sample(s) are retained for 30 days only. Attention: To check the authenticity of testing /inspection report & certificate, please contact us at telephone: (86-755) 8307 1443, or email: **CN_Doccheck@ags.com**

No. 198, Kezhu Road, Science City, Economic & Technological Development Area, Guangzhou, Guangdong, China 510663 中国・广东・广州高新技术产业开发区科学城科珠路198号 邮编:510663



EMC-TRF-01 Rev 1.1 Report No.: GZCR240800100601 18 of 53 Page:

Test Mode: 07; Polarity: Vertical; Modulation:GFSK; Channel:Low





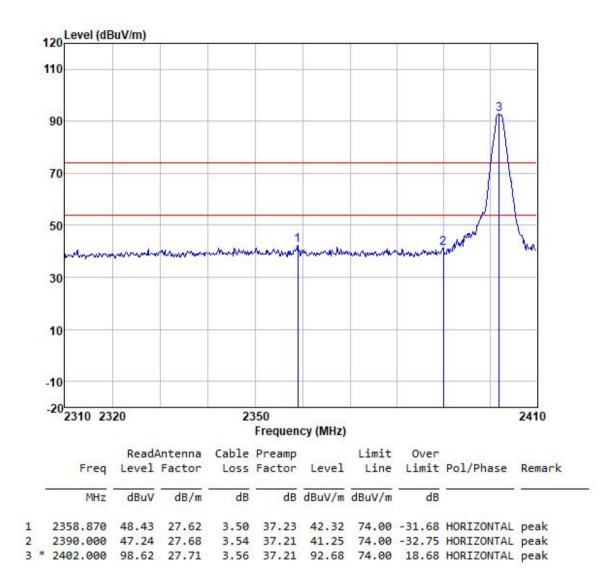
Unless otherwise agreed in writing, this document is issued by the Company subject to its General Conditions of Service printed overleaf, available on request or accessible at <u>https://www.sgs.com/en/Terms-and-Conditions</u>. Attention is drawn to the limitation of liability, indemnification and jurisdiction issues defined therein. Any holder of this document is advised that information contained hereon reflects the Company's findings at the time of its intervention only and within the limits of Cilent's instructions, if any. The Company's sole responsibility is to its Client and this document does not exonerate parties to a transaction from exercising all their rights and obligations under the transaction documents. This document cannot be reproduced except in full, without prior written approval of the Company. Any unauthorized alteration, forgery or falsification of the content or appearance of this document is unlawful and offenders may be prosecuted to the fullest extent of the law. Unless otherwise stated the results shown in this test report refer only to the sample(s) tested and such sample(s) are retained for 30 days only. Attention: To check the authenticity of testing /inspection report & certificate, please contact us at telephone: (86-755) 8307 1443, or email: <u>CN.Doccheck@ags.com</u>

es Co., Ltd. No. 198, Kezhu Road, Science City, Economic & Technological Development Area, Guangzhou, Guangdong, China 510663 中国・广东・广州高新技术产业开发区科学城科珠路198号 邮编:510663



EMC-TRF-01 Rev 1.1 Report No.: GZCR240800100601 19 of 53 Page:

Test Mode: 07; Polarity: Horizontal; Modulation:GFSK; Channel:Low





Unless otherwise agreed in writing, this document is issued by the Company subject to its General Conditions of Service printed overleaf, available on request or accessible at <u>https://www.sgs.com/en/Terms-and-Conditions</u>. Attention is drawn to the limitation of liability, indemnification and jurisdiction issues defined therein. Any holder of this document is advised that information contained hereon reflects the Company's findings at the time of its intervention only and within the limits of Cilent's instructions, if any. The Company's sole responsibility is to its Client and this document does not exonerate parties to a transaction from exercising all their rights and obligations under the transaction documents. This document cannot be reproduced except in full, without prior written approval of the Company. Any unauthorized alteration, forgery or falsification of the content or appearance of this document is unlawful and offenders may be prosecuted to the fullest extent of the law. Unless otherwise stated the results shown in this test report refer only to the sample(s) tested and such sample(s) are retained for 30 days only. Attention: To check the authenticity of testing /inspection report & certificate, please contact us at telephone: (86-755) 8307 1443, or email: <u>CN.Doccheck@ags.com</u>

es Co., Ltd. No. 198, Kezhu Road, Science City, Economic & Technological Development Area, Guangzhou, Guangdong, China 510663 中国・广东・广州高新技术产业开发区科学城科珠路198号 邮编:510663

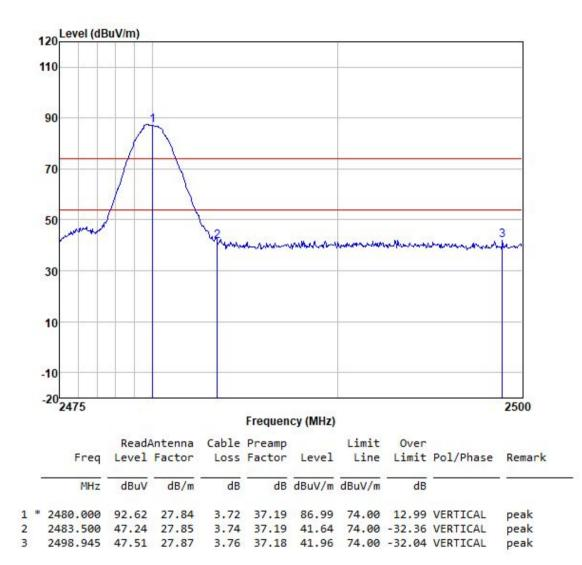
sgs.china@sgs.com t (86-20) 82155555 Member of the SGS Group (SGS SA)

www.sgsgroup.com.cn



EMC-TRF-01 Rev 1.1 Report No.: GZCR240800100601 Page: 20 of 53

Test Mode: 07; Polarity: Vertical; Modulation:GFSK; Channel:High





Unless otherwise agreed in writing, this document is issued by the Company subject to its General Conditions of Service printed overleaf, available on request or accessible at <u>https://www.sgs.com/en/Terms-and-Conditions</u>. Attention is drawn to the limitation of liability, indemnification and jurisdiction issues defined therein. Any holder of this document is advised that information contained hereon reflects the Company's findings at the time of its intervention only and within the limits of Cilent's instructions, if any. The Company's sole responsibility is to its Client and this document does not exonerate parties to a transaction from exercising all their rights and obligations under the transaction documents. This document cannot be reproduced except in full, without prior written approval of the Company. Any unauthorized alteration, forgery or falsification of the content or appearance of this document is unlawful and offenders may be prosecuted to the fullest extent of the law. Unless otherwise stated the results shown in this test report refer only to the sample(s) tested and such sample(s) are retained for 30 days only. Attention: To check the authenticity of testing /inspection report & certificate, please contact us at telephone: (86-755) 8307 1443, or email: <u>CN.Doccheck@ags.com</u>

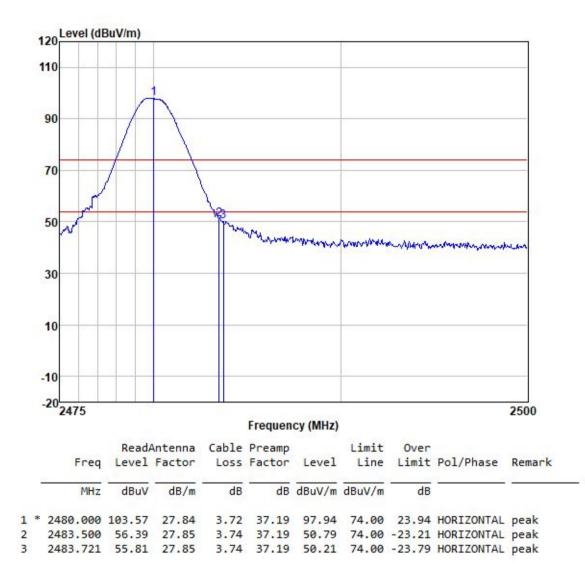
es Co., Ltd. No. 198, Kezhu Road, Science City, Economic & Technological Development Area, Guangzhou, Guangdong, China 510663 中国・广东・广州高新技术产业开发区科学城科珠路198号 邮编:510663

t (86-20) 82155555 www.sgsgroup.com.cn sgs.china@sgs.com t (86-20) 82155555 Member of the SGS Group (SGS SA)



EMC-TRF-01 Rev 1.1 Report No.: GZCR240800100601 Page: 21 of 53

Test Mode: 07; Polarity: Horizontal; Modulation:GFSK; Channel:High





Unless otherwise agreed in writing, this document is issued by the Company subject to its General Conditions of Service printed overleaf, available on request or accessible at <u>https://www.sgs.com/en/Terms-and-Conditions</u>. Attention is drawn to the limitation of liability, indemnification and jurisdiction issues defined therein. Any holder of this document is advised that information contained hereon reflects the Company's findings at the time of its intervention only and within the limits of Cilent's instructions, if any. The Company's sole responsibility is to its Client and this document does not exonerate parties to a transaction from exercising all their rights and obligations under the transaction documents. This document cannot be reproduced except in full, without prior written approval of the Company. Any unauthorized alteration, forgery or falsification of the content or appearance of this document is unlawful and offenders may be prosecuted to the fullest extent of the law. Unless otherwise stated the results shown in this test report refer only to the sample(s) tested and such sample(s) are retained for 30 days only. Attention: To check the authenticity of testing /inspection report & certificate, please contact us at telephone: (86-755) 8307 1443, or email: <u>CN.Doccheck@ags.com</u>

es Co., Ltd. No. 198, Kezhu Road, Science City, Economic & Technological Development Area, Guangzhou, Guangdong, China 510663 中国・广东・广州高新技术产业开发区科学城科珠路198号 邮编:510663 t (86-20) 82155555 www.sgsgroup.com.cn sgs.china@sgs.com t (86-20) 82155555



EMC-TRF-01	Rev 1.1
------------	---------

Report No.: GZCR240800100601 Page: 22 of 53

7.3 Radiated Spurious Emissions Below 1GHz

Test Requirement	47 CFR Part 15, Subpart C 15.205 & 15.209
Test Method:	ANSI C63.10 (2013) Section 6.4,6.5
Limit:	
TIDIO	â

Test Distance: 3 m **Field strength** Measurement Frequency (MHz) (microvolts/meter) distance(meters) 0.009-0.490 2400/F(kHz) 300 0.490-1.705 24000/F(kHz) 30 1.705-30.0 30 30 100 3 30-88 88-216 150 3 200 3 216-960 960-1000 500 3

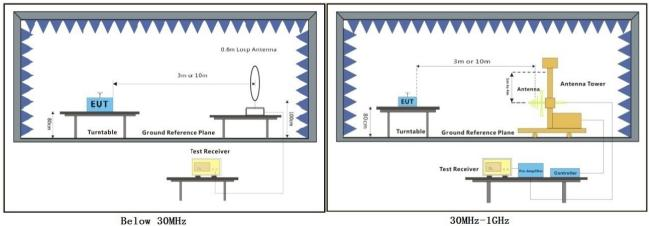
7.3.1 E.U.T. Operation

Operating Environ	iment:					
Temperature:	24.8 °C	Humidity:	57.7 % RH	Atmospheric Pressure:	1003	mbar

7.3.2 Test Mode Description

Pre-scan / Final test	Mode Code	Description
Final test	07	TX mode_Keep the EUT in continuously transmitting mode with GFSK modulation.

7.3.3 Test Setup Diagram





Unless otherwise agreed in writing, this document is issued by the Company subject to its General Conditions of Service printed overleaf, available on request or accessible at <u>https://www.sgs.com/en/Terms-and-Conditions</u>. Attention is drawn to the limitation of liability, indemnification and jurisdiction issues defined therein. Any holder of this document is advised that information contained hereon reflects the Company's findings at the time of its intervention only and within the limits of Cilent's instructions, if any. The Company's sole responsibility is to its Client and this document does not exonerate parties to a transaction from exercising all their rights and obligations under the transaction documents. This document cannot be reproduced except in full, without prior written approval of the Company. Any unauthorized alteration, forgery or falsification of the content or appearance of this document is unlawful and offenders may be prosecuted to the fullest extent of the law. Unless otherwise stated the results shown in this test report refer only to the sample(s) tested and such sample(s) are retained for 30 days only. Attention: To check the authenticity of testing /inspection report & certificate, please contact us at telephone: (86-755) 8307 1443, or email: <u>CN.Doccheck@ags.com</u>

No.198, Kezhu Road, Science City, Economic & Technological Development Area, Guangzhou, Guangdong, China 510663 t (86–20) 821555555 www.sgsgroup.com.cn

No.198, Kezhu Road, Science City, Economic & Technological Development Area, Guangzhou, Guangdong, China 510663 中国・广东・广州高新技术产业开发区科学城科珠路198号 邮编: 510663

t (86–20) 82155555 sgs.china@sgs.com Member of the SGS Group (SGS SA)



EMC-TRF-01 Rev 1.1 Report No.: GZCR240800100601 Page: 23 of 53

7.3.4 Measurement Procedure and Data

a. For below 1GHz, the EUT was placed on the top of a rotating table 0.8 meters above the ground at a 3 or 10 meter semi-anechoic chamber. The table was rotated 360 degrees to determine the position of the highest radiation.

b. The EUT was set 3 or 10 meters away from the interference-receiving antenna, which was mounted on the top of a variable-height antenna tower.

c. The antenna height is varied from one meter to four meters above the ground to determine the maximum value of the field strength. Both horizontal and vertical polarizations of the antenna are set to make the measurement.

d. For each suspected emission, the EUT was arranged to its worst case and then the antenna was tuned to heights from 1 meter to 4 meters (for the test frequency of below 30MHz, the antenna was tuned to heights 1 meter) and the rotatable table was turned from 0 degrees to 360 degrees to find the maximum reading.

e. The test-receiver system was set to Peak Detect Function and Specified Bandwidth with Maximum Hold Mode.

f. If the emission level of the EUT in peak mode was 10dB lower than the limit specified, then testing could be stopped and the peak values of the EUT would be reported. Otherwise the emissions that did not have 10dB margin would be re-tested one by one using guasi-peak method as specified and then reported in a data sheet.

g. Test the EUT in the lowest channel, the middle channel, the Highest channel.

h. The radiation measurements are performed in X, Y, Z axis positioning for Transmitting mode, and found the X axis positioning which it is the worst case.

i. Repeat above procedures until all frequencies measured was complete.

Remark:

1. Level= Read Level+ Cable Loss+ Antenna Factor- Preamp Factor

2. Scan from 9kHz to 30MHz, the disturbance below 30MHz was very low. The points marked on above plots are the highest emissions could be found when testing, so only above points had been displayed. The amplitude of spurious emissions from the radiator which are attenuated more than 20dB below the limit need not be reported.



Unless otherwise agreed in writing, this document is issued by the Company subject to its General Conditions of Service printed overleaf, available on request or accessible at <u>https://www.sgs.com/en/Terms-and-Conditions</u>. Attention is drawn to the limitation of ilability, indemnification and jurisdiction issues defined therein. Any holder of this document is advised that information contained hereon reflects the Company's findings at the time of its intervention only and within the limits of Cilent's instructions, if any. The Company's sole responsibility is to its Client and this document does not exonerate parties to a transaction form exercising all their rights and obligations under the transaction documents. This document cannot be reproduced except in full, without prior written approval of the Company. Any unauthorized alteration, forgery or falsification of the content or appearance of this document is unlawful and offenders may be prosecuted to the fullest extent of the law. Unless otherwise stated the results shown in this test report refer only to the sample(s) tested and such sample(s) are retained for 30 days only. Attention: To check the authenticity of testing /inspection report & certificate, please contact us at telephone: (86-755) 8307 1443, or email: **CN_Doccheck@ags.com**

es Co., Ltd. | No. 198, Kezhu Road, Science City, Economic & Technological Development Area, Guangzhou, Guangdong, China 510663 中国・广东・广州高新技术产业开发区科学城科珠路198号 邮编:510663

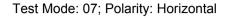
t (86-20) 82155555 sgs.china@sgs.com

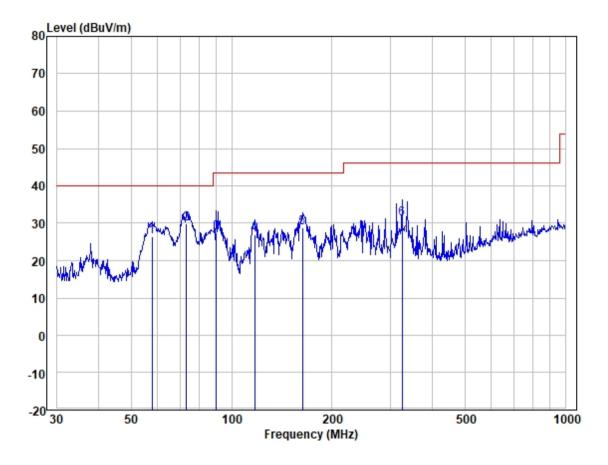
Member of the SGS Group (SGS SA)

www.sgsgroup.com.cn



EMC-TRF-01 Rev 1.1 Report No.: GZCR240800100601 Page: 24 of 53



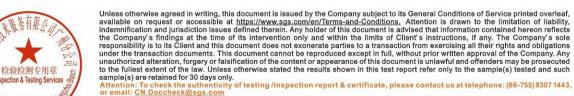


Site	: 966 Chamber
Job	:
Model	: 7747EA
Power	:
Test Mode	: BT

l aboratory.

Guan

	Freq					Measured Level				Remark
	MHz	dBuV	dB/m	dB	dB	dBuV/m	dBuV/m	dB		
1	57.796	39.96	18.99	0.41	32.87	26.49	40.00	-13.51	HORIZONTAL	Peak
2	73.359	45.85	16.44	0.47	32.85	29.91	40.00	-10.09	HORIZONTAL	Peak
3	89.905	45.98	13.69	0.52	32.81	27.38	43.52	-16.14	HORIZONTAL	Peak
4	117.360	42.15	16.94	0.59	32.80	26.88	43.52	-16.64	HORIZONTAL	Peak
5	163.182	41.84	19.11	0.71	32.83	28.83	43.52	-14.69	HORIZONTAL	Peak
6	324.456	43.10	19.99	1.01	32.89	31.21	46.02	-14.81	HORIZONTAL	Peak



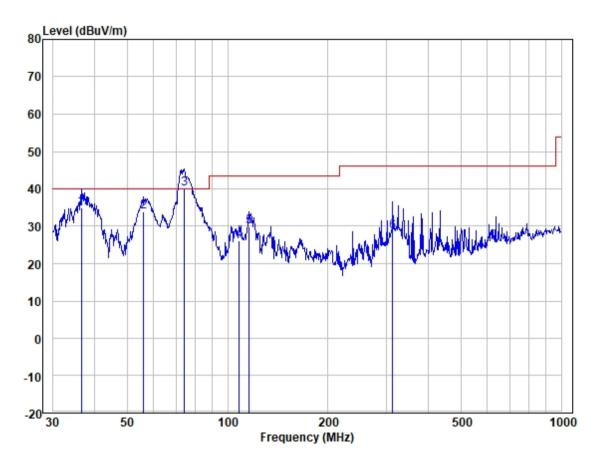
es Co., Ltd. No. 198, Kezhu Road, Science City, Economic & Technological Development Area, Guangzhou, Guangdong, China 510663 中国・广东・广州高新技术产业开发区科学城科珠路198号 邮编:510663

t (86-20) 82155555 www.sgsgroup.com.cn

sgs.china@sgs.com t (86-20) 82155555



EMC-TRF-01 Rev 1.1 Report No.: GZCR240800100601 Page: 25 of 53



Test Mode: 07; Polarity: Vertical

Site	: 966 Chamber
Job	:
Model	: 7747EA
Power	:
Test Mode	: BT

	Freq					Measured Level			Pol/ Phase	Remark
	MHz	dBuV	dB/m	dB	dB	dBuV/m	dBuV/m	dB		
1	36.509	48.88	18.59	0.34	32.86	34.95	40.00	-5.05	VERTICAL	QP
2	56.001	47.05	19.18	0.40	32.87	33.76	40.00	-6.24	VERTICAL	QP
3	74.396	55.99	16.25	0.48	32.84	39.88	40.00	-0.12	VERTICAL	QP
4	108.267	42.40	15.92	0.56	32.80	26.08	43.52	-17.44	VERTICAL	QP
5	116.132	45.14	16.83	0.59	32.80	29.76	43.52	-13.76	VERTICAL	QP
6	312.179	40.93	19.55	0.99	32.88	28.59	46.02	-17.43	VERTICAL	QP



Unless otherwise agreed in writing, this document is issued by the Company subject to its General Conditions of Service printed overleaf, available on request or accessible at <u>https://www.sgs.com/en/Terms-and-Conditions</u>. Attention is drawn to the limitation of liability, indemnification and jurisdiction issues defined therein. Any holder of this document is advised that information contained hereon reflects the Company's findings at the time of its intervention only and within the limits of Cilent's instructions, if any. The Company's sole responsibility is to its Client and this document does not exonerate parties to a transaction from exercising all their rights and obligations under the transaction documents. This document cannot be reproduced except in full, without prior written approval of the Company. Any unauthorized alteration, forgery or falsification of the content or appearance of this document is unlawful and offenders may be prosecuted to the fullest extent of the law. Unless otherwise stated the results shown in this test report refer only to the sample(s) tested and such sample(s) are retained for 30 days only. Attention: To check the authenticity of testing /inspection report & certificate, please contact us at telephone: (86-755) 8307 1443, or email: <u>CN.Doccheck@ags.com</u>

es Co., Ltd. No. 198, Kezhu Road, Science City, Economic & Technological Development Area, Guangzhou, Guangdong, China 510663 中国・广东・广州高新技术产业开发区科学城科珠路198号 邮编:510663

t (86-20) 82155555 sgs.china@sgs.com

Member of the SGS Group (SGS SA)

www.sgsgroup.com.cn



Report No.: GZCR240800100601 Page: 26 of 53

7.4 Radiated Spurious Emissions Above 1GHz

	09
Test Method: ANSI C63.10 (2013) Section 6.6	
Limit:	

Frequency (MHz)	Field strength (microvolts/meter)	Measurement distance(meters)
Above 1000	500	3

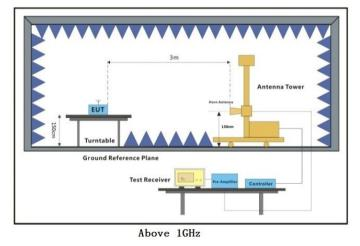
7.4.1 E.U.T. Operation

Operating Enviro	nment:					
Temperature:	25.2 °C	Humidity:	59.8 % RH	Atmospheric Pressure:	1003	mbar

7.4.2 Test Mode Description

Pre-scan / Final test	Mode Code	Description
Final test	07	TX mode_Keep the EUT in continuously transmitting mode with GFSK modulation.

7.4.3 Test Setup Diagram





Unless otherwise agreed in writing, this document is issued by the Company subject to its General Conditions of Service printed overleaf, available on request or accessible at <u>https://www.sgs.com/en/Terms-and-Conditions</u>. Attention is drawn to the limitation of liability, indemnification and jurisdiction issues defined therein. Any holder of this document is advised that information contained hereon reflects the Company's findings at the time of its intervention only and within the limits of Cilent's instructions, if any. The Company's sole responsibility is to its Client and this document does not exonerate parties to a transaction from exercising all their rights and obligations under the transaction documents. This document cannot be reproduced except in full, without prior written approval of the Company. Any unauthorized alteration, forgery or falsification of the content or appearance of this document is unlawful and offenders may be prosecuted to the fullest extent of the law. Unless otherwise stated the results shown in this test report refer only to the sample(s) tested and such sample(s) are retained for 30 days only. Attention: To check the authenticity of testing /inspection report & certificate, please contact us at telephone: (86-755) 8307 1443, or email: <u>CN.Doccheck@ags.com</u>

No. 198, Kezhu Road, Science City, Economic & Technological Development Area, Guangzhou, Guangdong, China 510663 中国・广东・广州高新技术产业开发区科学城科珠路198号 邮编:510663

www.sgsgroup.com.cn



EMC-TRF-01 Rev 1.1 Report No.: GZCR240800100601 Page: 27 of 53

7.4.4 Measurement Procedure and Data

a. For above 1GHz, the EUT was placed on the top of a rotating table 1.5 meters above the ground at a 3 meter fully-anechoic chamber. The table was rotated 360 degrees to determine the position of the highest radiation.

b. The EUT was set 3 meters away from the interference-receiving antenna, which was mounted on the top of a variable-height antenna tower.

c. The antenna height is varied from one meter to four meters above the ground to determine the maximum value of the field strength. Both horizontal and vertical polarizations of the antenna are set to make the measurement.

d. For each suspected emission, the EUT was arranged to its worst case and then the antenna was tuned to heights from 1 meter to 4 meters (for the test frequency of below 30MHz, the antenna was tuned to heights 1 meter) and the rotatable table was turned from 0 degrees to 360 degrees to find the maximum reading.

e. The test-receiver system was set to Peak Detect Function and Specified Bandwidth with Maximum Hold Mode.

f. If the emission level of the EUT in peak mode was 10dB lower than the limit specified, then testing could be stopped and the peak values of the EUT would be reported. Otherwise the emissions that did not have 10dB margin would be re-tested one by one using peak or average method as specified and then reported in a data sheet.

g. Test the EUT in the lowest channel, the middle channel, the Highest channel.

h. The radiation measurements are performed in X, Y, Z axis positioning for Transmitting mode, and found the X axis positioning which it is the worst case.

i. Repeat above procedures until all frequencies measured was complete.

Remark:

1. Level= Read Level+ Cable Loss+ Antenna Factor- Preamp Factor

2. Scan from 1GHz to 25GHz, the disturbance above 18GHz was very low. The points marked on above plots are the highest emissions could be found when testing, so only above points had been displayed. The amplitude of spurious emissions from the radiator which are attenuated more than 20dB below the limit need not be reported.

3. As shown in this section, for frequencies above 1GHz, the field strength limits are based on average limits. However, the peak field strength of any emission shall not exceed the maximum permitted average limits specified above by more than 20 dB under any condition of modulation. For the emissions whose peak level is lower than the average limit, only the peak measurement is shown in the report.



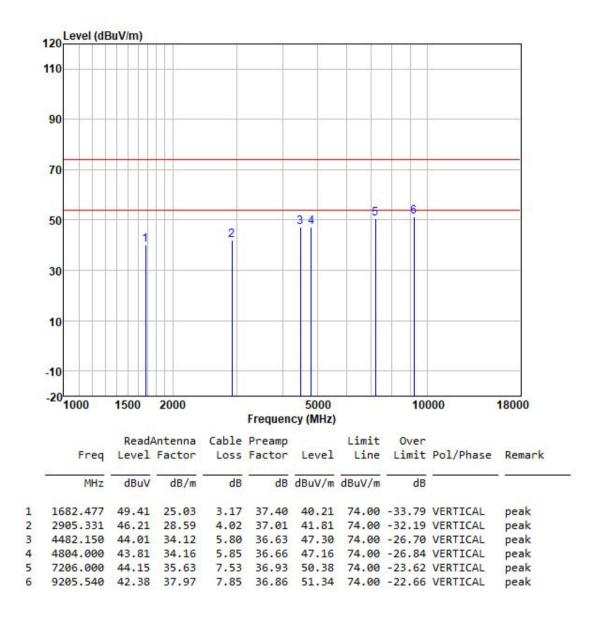
Unless otherwise agreed in writing, this document is issued by the Company subject to its General Conditions of Service printed overleaf, available on request or accessible at <u>https://www.sgs.com/en/Terms-and-Conditions</u>. Attention is drawn to the limitation of ilability, indemnification and jurisdiction issues defined therein. Any holder of this document is advised that information contained hereon reflects the Company's findings at the time of its intervention only and within the limits of Cilent's instructions, if any. The Company's sole responsibility is to its Client and this document does not exonerate parties to a transaction form exercising all their rights and obligations under the transaction documents. This document cannot be reproduced except in full, without prior written approval of the Company. Any unauthorized alteration, forgery or falsification of the content or appearance of this document is unlawful and offenders may be prosecuted to the fullest extent of the law. Unless otherwise stated the results shown in this test report refer only to the sample(s) tested and such sample(s) are retained for 30 days only. Attention: To check the authenticity of testing /inspection report & certificate, please contact us at telephone: (86-755) 8307 1443, or email: **CN_Doccheck@ags.com**

No. 198, Kezhu Road, Science City, Economic & Technological Development Area, Guangzhou, Guangdong, China 510663 中国・广东・广州高新技术产业开发区科学城科珠路198号 邮编:510663 www.sgsgroup.com.cn



EMC-TRF-01 Rev 1.1 Report No.: GZCR240800100601 Page: 28 of 53

Test Mode: 07; Polarity: Vertical; Modulation:GFSK; Channel:Low





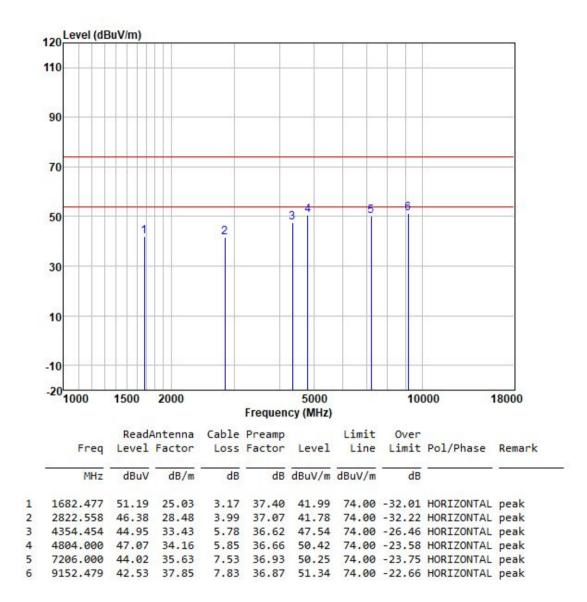
Unless otherwise agreed in writing, this document is issued by the Company subject to its General Conditions of Service printed overleaf, available on request or accessible at <u>https://www.sgs.com/en/Terms-and-Conditions</u>. Attention is drawn to the limitation of liability, indemnification and jurisdiction issues defined therein. Any holder of this document is advised that information contained hereon reflects the Company's findings at the time of its intervention only and within the limits of Cilent's instructions, if any. The Company's sole responsibility is to its Client and this document does not exonerate parties to a transaction from exercising all their rights and obligations under the transaction documents. This document cannot be reproduced except in full, without prior written approval of the Company. Any unauthorized alteration, forgery or falsification of the content or appearance of this document is unlawful and offenders may be prosecuted to the fullest extent of the law. Unless otherwise stated the results shown in this test report refer only to the sample(s) tested and such sample(s) are retained for 30 days only. Attention: To check the authenticity of testing /inspection report & certificate, please contact us at telephone: (86-755) 8307 1443, or email: <u>CN.Doccheck@ags.com</u>

es Co., Ltd. No. 198, Kezhu Road, Science City, Economic & Technological Development Area, Guangzhou, Guangdong, China 510663 中国・广东・广州高新技术产业开发区科学城科珠路198号 邮编:510663 t (86-20) 82155555 www.sgsgroup.com.cn t (86-20) 82155555 sgs.china@sgs.com



EMC-TRF-01 Rev 1.1 Report No.: GZCR240800100601 Page: 29 of 53

Test Mode: 07; Polarity: Horizontal; Modulation:GFSK; Channel:Low





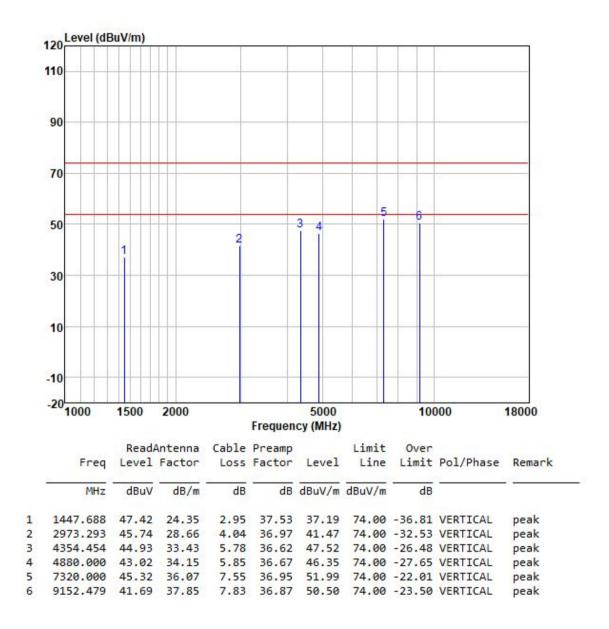
Unless otherwise agreed in writing, this document is issued by the Company subject to its General Conditions of Service printed overleaf, available on request or accessible at <u>https://www.sgs.com/en/Terms-and-Conditions</u>. Attention is drawn to the limitation of liability, indemnification and jurisdiction issues defined therein. Any holder of this document is advised that information contained hereon reflects the Company's findings at the time of its intervention only and within the limits of Cilent's instructions, if any. The Company's sole responsibility is to its Client and this document does not exonerate parties to a transaction from exercising all their rights and obligations under the transaction documents. This document cannot be reproduced except in full, without prior written approval of the Company. Any unauthorized alteration, forgery or falsification of the content or appearance of this document is unlawful and offenders may be prosecuted to the fullest extent of the law. Unless otherwise stated the results shown in this test report refer only to the sample(s) tested and such sample(s) are retained for 30 days only. Attention: To check the authenticity of testing /inspection report & certificate, please contact us at telephone: (86-755) 8307 1443, or email: <u>CN.Doccheck@ags.com</u>

es Co., Ltd. No. 198, Kezhu Road, Science City, Economic & Technological Development Area, Guangzhou, Guangdong, China 510663 中国・广东・广州高新技术产业开发区科学城科珠路198号 邮编:510663 t (86-20) 82155555 www.sgsgroup.com.cn t (86-20) 82155555 sgs.china@sgs.com



EMC-TRF-01 Rev 1.1 Report No.: GZCR240800100601 Page: 30 of 53

Test Mode: 07; Polarity: Vertical; Modulation:GFSK; Channel:middle





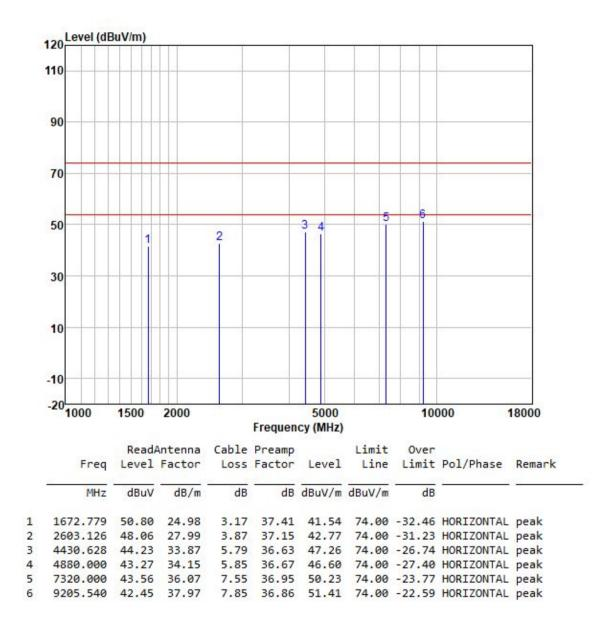
Unless otherwise agreed in writing, this document is issued by the Company subject to its General Conditions of Service printed overleaf, available on request or accessible at <u>https://www.sgs.com/en/Terms-and-Conditions</u>. Attention is drawn to the limitation of liability, indemnification and jurisdiction issues defined therein. Any holder of this document is advised that information contained hereon reflects the Company's findings at the time of its intervention only and within the limits of Cilent's instructions, if any. The Company's sole responsibility is to its Client and this document does not exonerate parties to a transaction from exercising all their rights and obligations under the transaction documents. This document cannot be reproduced except in full, without prior written approval of the Company. Any unauthorized alteration, forgery or falsification of the content or appearance of this document is unlawful and offenders may be prosecuted to the fullest extent of the law. Unless otherwise stated the results shown in this test report refer only to the sample(s) tested and such sample(s) are retained for 30 days only. Attention: To check the authenticity of testing /inspection report & certificate, please contact us at telephone: (86-755) 8307 1443, or email: <u>CN.Doccheck@ags.com</u>

es Co., Ltd. No. 198, Kezhu Road, Science City, Economic & Technological Development Area, Guangzhou, Guangdong, China 510663 中国・广东・广州高新技术产业开发区科学城科珠路198号 邮编:510663 t (86-20) 82155555 www.sgsgroup.com.cn t (86-20) 82155555 sgs.china@sgs.com



EMC-TRF-01 Rev 1.1 Report No.: GZCR240800100601 Page: 31 of 53

Test Mode: 07; Polarity: Horizontal; Modulation:GFSK; Channel:middle





Unless otherwise agreed in writing, this document is issued by the Company subject to its General Conditions of Service printed overleaf, available on request or accessible at <u>https://www.sgs.com/en/Terms-and-Conditions</u>. Attention is drawn to the limitation of liability, indemnification and jurisdiction issues defined therein. Any holder of this document is advised that information contained hereon reflects the Company's findings at the time of its intervention only and within the limits of Cilent's instructions, if any. The Company's sole responsibility is to its Client and this document does not exonerate parties to a transaction from exercising all their rights and obligations under the transaction documents. This document cannot be reproduced except in full, without prior written approval of the Company. Any unauthorized alteration, forgery or falsification of the content or appearance of this document is unlawful and offenders may be prosecuted to the fullest extent of the law. Unless otherwise stated the results shown in this test report refer only to the sample(s) tested and such sample(s) are retained for 30 days only. Attention: To check the authenticity of testing /inspection report & certificate, please contact us at telephone: (86-755) 8307 1443, or email: <u>CN.Doccheck@ags.com</u>

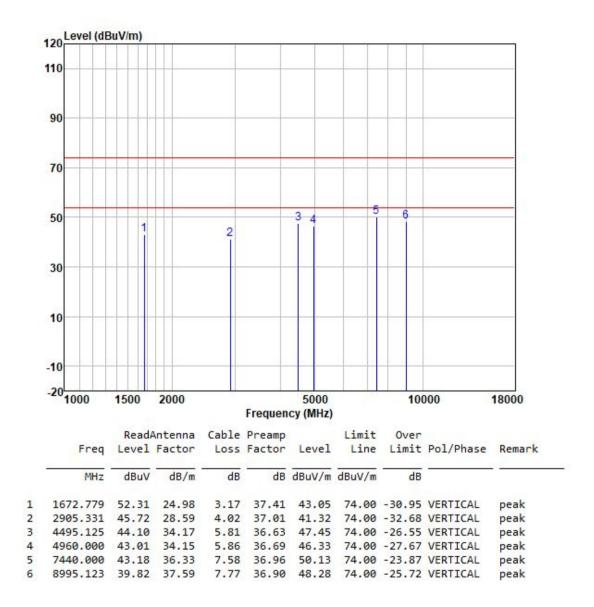
es Co., Ltd. No. 198, Kezhu Road, Science City, Economic & Technological Development Area, Guangzhou, Guangdong, China 510663 中国・广东・广州高新技术产业开发区科学城科珠路198号 邮编:510663

t (86-20) 82155555 www.sgsgroup.com.cn t (86-20) 82155555 sgs.china@sgs.com Member of the SGS Group (SGS SA)



EMC-TRF-01 Rev 1.1 Report No.: GZCR240800100601 Page: 32 of 53

Test Mode: 07; Polarity: Vertical; Modulation:GFSK; Channel:High





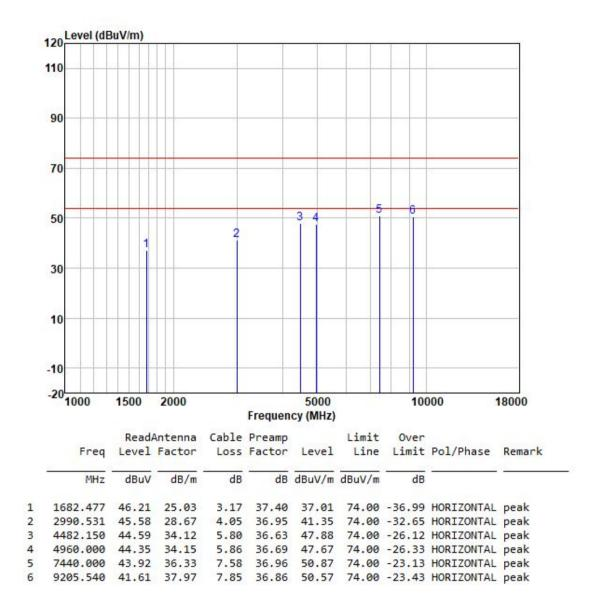
Unless otherwise agreed in writing, this document is issued by the Company subject to its General Conditions of Service printed overleaf, available on request or accessible at <u>https://www.sgs.com/en/Terms-and-Conditions</u>. Attention is drawn to the limitation of liability, indemnification and jurisdiction issues defined therein. Any holder of this document is advised that information contained hereon reflects the Company's findings at the time of its intervention only and within the limits of Cilent's instructions, if any. The Company's sole responsibility is to its Client and this document does not exonerate parties to a transaction from exercising all their rights and obligations under the transaction documents. This document cannot be reproduced except in full, without prior written approval of the Company. Any unauthorized alteration, forgery or falsification of the content or appearance of this document is unlawful and offenders may be prosecuted to the fullest extent of the law. Unless otherwise stated the results shown in this test report refer only to the sample(s) tested and such sample(s) are retained for 30 days only. Attention: To check the authenticity of testing /inspection report & certificate, please contact us at telephone: (86-755) 8307 1443, or email: <u>CN.Doccheck@ags.com</u>

es Co., Ltd. No. 198, Kezhu Road, Science City, Economic & Technological Development Area, Guangzhou, Guangdong, China 510663 中国・广东・广州高新技术产业开发区科学城科珠路198号 邮编:510663 t (86-20) 82155555 www.sgsgroup.com.cn t (86-20) 82155555 sgs.china@sgs.com



EMC-TRF-01 Rev 1.1 Report No.: GZCR240800100601 Page: 33 of 53

Test Mode: 07; Polarity: Horizontal; Modulation:GFSK; Channel:High





Unless otherwise agreed in writing, this document is issued by the Company subject to its General Conditions of Service printed overleaf, available on request or accessible at <u>https://www.sgs.com/en/Terms-and-Conditions</u>. Attention is drawn to the limitation of liability, indemnification and jurisdiction issues defined therein. Any holder of this document is advised that information contained hereon reflects the Company's findings at the time of its intervention only and within the limits of Cilent's instructions, if any. The Company's sole responsibility is to its Client and this document does not exonerate parties to a transaction from exercising all their rights and obligations under the transaction documents. This document cannot be reproduced except in full, without prior written approval of the Company. Any unauthorized alteration, forgery or falsification of the content or appearance of this document is unlawful and offenders may be prosecuted to the fullest extent of the law. Unless otherwise stated the results shown in this test report refer only to the sample(s) tested and such sample(s) are retained for 30 days only. Attention: To check the authenticity of testing /inspection report & certificate, please contact us at telephone: (86-755) 8307 1443, or email: <u>CN.Doccheck@ags.com</u>

es Co., Ltd. No. 198, Kezhu Road, Science City, Economic & Technological Development Area, Guangzhou, Guangdong, China 510663 中国・广东・广州高新技术产业开发区科学城科珠路198号 邮编:510663

t (86-20) 82155555 www.sgsgroup.com.cn t (86-20) 82155555 sgs.china@sgs.com Member of the SGS Group (SGS SA)



EMC-TRF-01 Rev 1.1

Report No.: GZCR240800100601 Page: 34 of 53

7.5 Conducted Peak Output Power

Test Requirement47 CFR Part 15, Subpart C 15.247(b)(3)Test Method:ANSI C63.10 (2013) Section 11.9.1

	·	- 14 -	
	ın	nt:	
L	. 11 1	IIL.	

Frequency range(MHz)	Output power of the intentional radiator(watt)
	1 for ≥50 hopping channels
902-928	0.25 for 25≤ hopping channels <50
	1 for digital modulation
	1 for ≥75 non-overlapping hopping channels
2400-2483.5	0.125 for all other frequency hopping systems
	1 for digital modulation
5725-5850	1 for frequency hopping systems and digital modulation

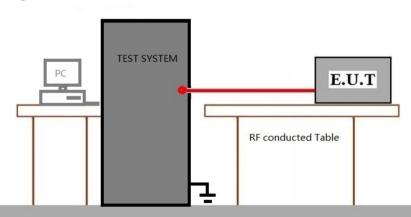
7.5.1 E.U.T. Operation

Operating Enviro	nment:				
Temperature:	21.1 °C	Humidity:	53.0 % RH	Atmospheric Pressure: 1003 m	nbar

7.5.2 Test Mode Description

Pre-scan / Final test	Mode Code	Description
Final test	07	TX mode_Keep the EUT in continuously transmitting mode with GFSK modulation.

7.5.3 Test Setup Diagram



Ground Reference Plane

7.5.4 Measurement Procedure and Data

Note: Since the verify power the same operating range bandwidth and smaller power can be covered by the higher power.

Please Refer to Appendix for Details



Unless otherwise agreed in writing, this document is issued by the Company subject to its General Conditions of Service printed overleaf, available on request or accessible at <u>https://www.sgs.com/en/Terms-and-Conditions</u>. Attention is drawn to the limitation of liability, indemnification and jurisdiction issues defined therein. Any holder of this document is advised that information contained hereon reflects the Company's findings at the time of its intervention only and within the limits of Cilent's instructions, if any. The Company's sole responsibility is to its Client and this document does not exonerate parties to a transaction from exercising all their rights and obligations under the transaction documents. This document cannot be reproduced except in full, without prior written approval of the Company. Any unauthorized alteration, forgery or falsification of the content or appearance of this document is unlawful and offenders may be prosecuted to the fullest extent of the law. Unless otherwise stated the results shown in this test report refer only to the sample(s) tested and such sample(s) are retained for 30 days only. Attention: To check the authenticity of testing /inspection report & certificate, please contact us at telephone: (86-755) 8307 1443, or email: <u>CN.Doccheck@ags.com</u>

is Co.,Ltd. No.198, Kezhu Road, Science City, Economic & Technological Development Area, Guangzhou, Guangdong, China 510663 boratory: 中国・广东・广州高新技术产业开发区科学城科珠路198号 邮编:510663 t (86–20) 82155555 www.sgsgroup.com.cn t (86–20) 82155555 sgs.china@sgs.com



EMC-TRF-01	Rev 1.1

Report No.: GZCR240800100601 Page: 35 of 53

7.6 Minimum 6dB Bandwidth

Test Requirement	47 CFR Part 15, Subpart C 15.247a(2)
Test Method:	ANSI C63.10 (2013) Section 11.8.1
Limit:	≥500 kHz

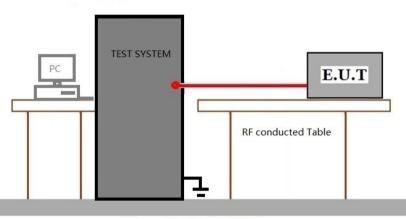
7.6.1 E.U.T. Operation

Operating Environment: Humidity: 53.0 % RH Temperature: 21.1 °C Atmospheric Pressure: 1003 mbar

7.6.2 Test Mode Description

Pre-scan / Final test	Mode Code	Description
Final test	07	TX mode_Keep the EUT in continuously transmitting mode with GFSK modulation.

7.6.3 Test Setup Diagram



Ground Reference Plane

7.6.4 Measurement Procedure and Data

Please Refer to Appendix for Details



Unless otherwise agreed in writing, this document is issued by the Company subject to its General Conditions of Service printed overleaf, available on request or accessible at <u>https://www.sgs.com/en/Terms-and-Conditions</u>. Attention is drawn to the limitation of liability, indemnification and jurisdiction issues defined therein. Any holder of this document is advised that information contained hereon reflects the Company's findings at the time of its intervention only and within the limits of Cilent's instructions, if any. The Company's sole responsibility is to its Client and this document does not exonerate parties to a transaction from exercising all their rights and obligations under the transaction documents. This document cannot be reproduced except in full, without prior written approval of the Company. Any unauthorized alteration, forgery or falsification of the content or appearance of this document is unlawful and offenders may be prosecuted to the fullest extent of the law. Unless otherwise stated the results shown in this test report refer only to the sample(s) tested and such sample(s) are retained for 30 days only. Attention: To check the authenticity of testing /inspection report & certificate, please contact us at telephone: (86-755) 8307 1443, or email: **CN_Doccheck@ags.com**

t (86-20) 82155555 www.sgsgroup.com.cn

No. 198, Kezhu Road, Science City, Economic & Technological Development Area, Guangzhou, Guangdong, China 510663 中国・广东・广州高新技术产业开发区科学城科珠路198号 邮编:510663



Report No.: GZCR240800100601 Page: 36 of 53

7.7 Power Spectrum Density

Test Requirement	47 CFR Part 15, Subpart C 15.247(e)	
Test Method:	ANSI C63.10 (2013) Section 11.10.2	
Limit:		
≤8dBm in any 3 kHz band during any time interval of continuous transmission		

7.7.1 E.U.T. Operation

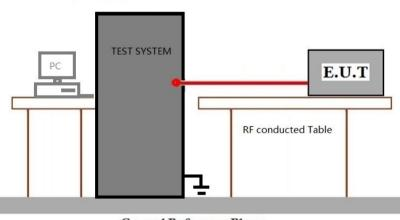
Operating Environment:

Temperature: 21.1 °C Humidity: 53.0 % RH Atmospheric Pressure: 1003 mbar

7.7.2 Test Mode Description

Pre-scan / Final test	Mode Code	Description
Final test	07	TX mode_Keep the EUT in continuously transmitting mode with GFSK modulation.

7.7.3 Test Setup Diagram



Ground Reference Plane

7.7.4 Measurement Procedure and Data

Please Refer to Appendix for Details



Unless otherwise agreed in writing, this document is issued by the Company subject to its General Conditions of Service printed overleaf, available on request or accessible at <u>https://www.sgs.com/en/Terms-and-Conditions</u>. Attention is drawn to the limitation of liability, indemnification and jurisdiction issues defined therein. Any holder of this document is advised that information contained hereon reflects the Company's findings at the time of its intervention only and within the limits of Cilent's instructions, if any. The Company's sole responsibility is to its Client and this document does not exonerate parties to a transaction from exercising all their rights and obligations under the transaction documents. This document cannot be reproduced except in full, without prior written approval of the Company. Any unauthorized alteration, forgery or falsification of the content or appearance of this document is unlawful and offenders may be prosecuted to the fullest extent of the law. Unless otherwise stated the results shown in this test report refer only to the sample(s) tested and such sample(s) are retained for 30 days only. Attention: To check the authenticity of testing /inspection report & certificate, please contact us at telephone: (86-755) 8307 1443, or email: **CN_Doccheck@ags.com**

t (86-20) 82155555

es Co., Ltd. No. 198, Kezhu Road, Science City, Economic & Technological Development Area, Guangzhou, Guangdong, China 510663 中国・广东・广州高新技术产业开发区科学城科珠路198号 邮编:510663

www.sgsgroup.com.cn sgs.china@sgs.com t (86-20) 82155555 Member of the SGS Group (SGS SA)



EMC-TRF-01 Rev 1.1

Report No.: GZCR240800100601 Page: 37 of 53

7.8 Conducted Band Edges Measurement

Test Requirement	47 CFR Part 15, Subpart C 15.247(d)
Test Method:	ANSI C63.10 (2013) Section 11.13.3.2

Limit:

In any 100 kHz bandwidth outside the frequency band in which the spread spectrum or digitally modulated intentional radiator is operating, the radio frequency power that is produced by the intentional radiator shall be at least 20 dB below that in the 100 kHz bandwidth within the band that contains the highest level of the desired power, based on either an RF conducted or a radiated measurement, provided the transmitter demonstrates compliance with the peak conducted power limits. If the transmitter complies with the conducted power limits based on the use of RMS averaging over a time interval, as permitted under paragraph (b)(3) of this section, the attenuation required under this paragraph shall be 30 dB instead of 20 dB. Attenuation below the general limits specified in §15.209(a) is not required. In addition, radiated emissions which fall in the restricted bands, as defined in §15.205(a), must also comply with the radiated emission limits specified in §15.209(a) (see §15.205(c).

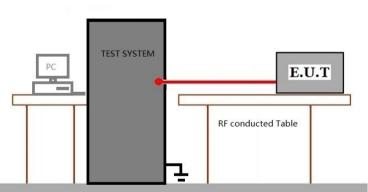
7.8.1 E.U.T. Operation

Operating Environment:							
Temperature:	21.1 °C	Humidity:	53.0 % RH		Atmospheric Pressure:	1003	mbar

7.8.2 Test Mode Description

Pre-scan / Final test	Mode Code	Description
Final test	07	TX mode_Keep the EUT in continuously transmitting mode with GFSK modulation.

7.8.3 Test Setup Diagram



Ground Reference Plane

7.8.4 Measurement Procedure and Data

Please Refer to Appendix for Details



Unless otherwise agreed in writing, this document is issued by the Company subject to its General Conditions of Service printed overleaf, available on request or accessible at https://www.sgs.com/en/Terms-and-Conditions. Attention is drawn to the limitation of liability, indemnification and jurisdiction issues defined therein. Any holder of this document is advised that information contained hereon reflects the Company's findings at the time of its intervention only and within the limits of Cilent's instructions, if any. The Company's sole responsibility is to its Cilent and this document does not exconerate parties to a transaction from exercising all their rights and obligations under the transaction documents. This document cannot be reproduced except in full, without prior written approval of the Company. Any unauthorized alteration, forgery or falsification of the content or appearance of this document is unlawful and offenders may be prosecuted to the fullest extent of the law. Unless otherwise stated the results shown in this test report refer only to the sample(s) tested and such sample(s) are retained for 30 days only. Attention: To check the authenticity of festing /inspection report & certificate, please contact us at telephone: (86-755) 8307 1443,

Artention: To head the arteneor the stimulatery of testing imspection report a certificate, presse contact us artereprone. (80-75) 8507 1445, or email: CN_Doccheck@sgs.com INo.198. Kezhu Road. Science City. Economic & Technological Development Area. Guangzhou, Guangdong, China. 510663 t (86–20) 82155555 www.sgsgroup.com.cn

No.198, Kezhu Road, Science City, Economic & Technological Development Area, Guangzhou, Guangdong, China 510663 中国・广东・广州高新技术产业开发区科学城科珠路198号 邮编: 510663

t (86–20) 82155555 sgs.china@sgs.com Member of the SGS Group (SGS SA)



EMC-TRF-01 Rev 1.1 Report No.: GZCR240800100601 Page: 38 of 53

7.9 Conducted Spurious Emissions

Test Requirement	47 CFR Part 15, Subpart C 15.247(d)
Test Method:	ANSI C63.10 (2013) Section 11.11

Limit:

In any 100 kHz bandwidth outside the frequency band in which the spread spectrum or digitally modulated intentional radiator is operating, the radio frequency power that is produced by the intentional radiator shall be at least 20 dB below that in the 100 kHz bandwidth within the band that contains the highest level of the desired power, based on either an RF conducted or a radiated measurement, provided the transmitter demonstrates compliance with the peak conducted power limits. If the transmitter complies with the conducted power limits based on the use of RMS averaging over a time interval, as permitted under paragraph (b)(3) of this section, the attenuation required under this paragraph shall be 30 dB instead of 20 dB. Attenuation below the general limits specified in §15.209(a) is not required. In addition, radiated emissions which fall in the restricted bands, as defined in §15.205(a), must also comply with the radiated emission limits specified in §15.209(a) (see §15.205(c).

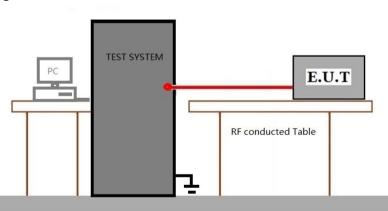
7.9.1 E.U.T. Operation

Operating Environment:						
Temperature:	21.1 °C	Humidity:	53.0 % RH	Atmospheric Pressure:	1003	mbar

7.9.2 Test Mode Description

Pre-scan / Final test	Mode Code	Description
Final test	07	TX mode_Keep the EUT in continuously transmitting mode with GFSK modulation.

7.9.3 Test Setup Diagram



Ground Reference Plane

7.9.4 Measurement Procedure and Data

Please Refer to Appendix for Details



Unless otherwise agreed in writing, this document is issued by the Company subject to its General Conditions of Service printed overleaf, available on request or accessible at <u>https://www.sgs.com/en/Terms-and-Conditions</u>. Attention is drawn to the limitation of ilability, indemnification and jurisdiction issues defined therein. Any holder of this document is advised that information contained hereon reflects the Company's findings at the time of its intervention only and within the limits of Cilent's instructions, if any. The Company's sole responsibility is to its Client and this document does not exonerate parties to a transaction form exercising all their rights and obligations under the transaction documents. This document cannot be reproduced except in full, without prior written approval of the Company. Any unauthorized alteration, forgery or falsification of the content or appearance of this document is unlawful and offenders may be prosecuted to the fullest extent of the law. Unless otherwise stated the results shown in this test report refer only to the sample(s) tested and such sample(s) are retained for 30 days only. Attention: To check the authenticity of testing /inspection report & certificate, please contact us at telephone: (86-755) 8307 1443, or email: **CN_Doccheck@ags.com**

t (86-20) 82155555 www.sgsgroup.com.cn

No.198, Kezhu Road, Science City, Economic & Technological Development Area, Guangzhou, Guangdong, China 510663 中国・广东・广州高新技术产业开发区科学城科珠路198号 邮编:510663

t (86-20) 82155555 sgs.china@sgs.com Member of the SGS Group (SGS SA)



Rev 1.1 EMC-TRF-01

Report No.: GZCR240800100601 Page: 39 of 53

Test Setup Photo 8

Refer to Appendix - Test Setup Photo for GZCR240800100601



Unless otherwise agreed in writing, this document is issued by the Company subject to its General Conditions of Service printed overleaf, available on request or accessible at <u>https://www.sgs.com/en/Terms-and-Conditions</u>. Attention is drawn to the limitation of liability, indemnification and jurisdiction issues defined therein. Any holder of this document is advised that information contained hereon reflects the Company's findings at the time of its intervention only and within the limits of Cilent's instructions, if any. The Company's sole responsibility is to its Client and this document does not exonerate parties to a transaction from exercising all their rights and obligations under the transaction documents. This document cannot be reproduced except in full, without prior written approval of the Company. Any unauthorized alteration, forgery or falsification of the content or appearance of this document is unlawful and offenders may be prosecuted to the fullest extent of the law. Unless otherwise stated the results shown in this test report refer only to the sample(s) tested and such sample(s) are retained for 30 days only. Attention: To check the authenticity of testing /inspection report & certificate, please contact us at telephone: (86-755) 8307 1443, or email: <u>CN.Doccheck@ags.com</u>

es Co., Ltd. No. 198, Kezhu Road, Science City, Economic & Technological Development Area, Guangzhou, Guangdong, China 510663 中国・广东・广州高新技术产业开发区科学城科珠路198号 邮编:510663 t (86-20) 82155555 www.sgsgroup.com.cn t (86-20) 82155555 sgs.china@sgs.com



EMC-TRF-01 Rev 1.1

Report No.: GZCR240800100601 Page: 40 of 53

EUT Constructional Details (EUT Photos) 9

Refer to External and Internal Photos for GZCR2408001006HS



Unless otherwise agreed in writing, this document is issued by the Company subject to its General Conditions of Service printed overleaf, available on request or accessible at <u>https://www.sgs.com/en/Terms-and-Conditions</u>. Attention is drawn to the limitation of liability, indemnification and jurisdiction issues defined therein. Any holder of this document is advised that information contained hereon reflects the Company's findings at the time of its intervention only and within the limits of Cilent's instructions, if any. The Company's sole responsibility is to its Client and this document does not exonerate parties to a transaction from exercising all their rights and obligations under the transaction documents. This document cannot be reproduced except in full, without prior written approval of the Company. Any unauthorized alteration, forgery or falsification of the content or appearance of this document is unlawful and offenders may be prosecuted to the fullest extent of the law. Unless otherwise stated the results shown in this test report refer only to the sample(s) tested and such sample(s) are retained for 30 days only. Attention: To check the authenticity of testing /inspection report & certificate, please contact us at telephone: (86-755) 8307 1443, or email: <u>CN.Doccheck@ags.com</u>

es Co., Ltd. No. 198, Kezhu Road, Science City, Economic & Technological Development Area, Guangzhou, Guangdong, China 510663 中国・广东・广州高新技术产业开发区科学城科珠路198号 邮编:510663 t (86-20) 82155555 www.sgsgroup.com.cn t (86-20) 82155555 sgs.china@sgs.com



Rev 1.1 EMC-TRF-01

Report No.: GZCR240800100601 Page: 41 of 53

10 Appendix

1. Duty Cycle

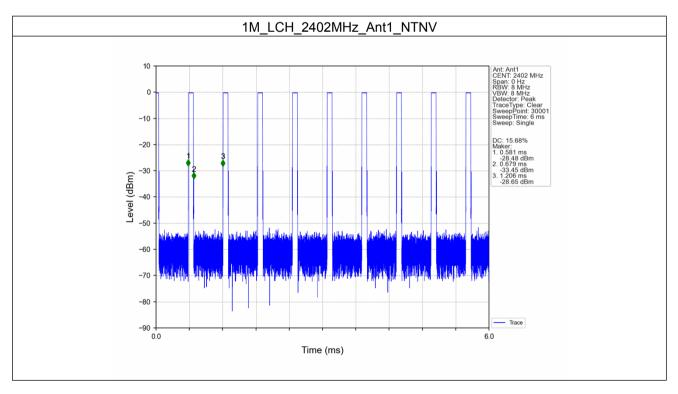
1.1 Test Result

1.1.1 Ant1

	Ant1									
Mode	ТХ Туре	Frequency (MHz)	T_on (ms)	Period (ms)	Duty Cycle (%)	Duty Cycle Correction Factor (dB)	Max. DC Variation (%)			
		2402	0.098	0.625	15.68	8.05	0.00			
1M	SISO	2440	0.097	0.625	15.52	8.09	0.03			
		2480	0.097	0.624	15.54	8.08	0.03			

1.2 Test Graph

1.2.1 Ant1





Unless otherwise agreed in writing, this document is issued by the Company subject to its General Conditions of Service printed overleaf, available on request or accessible at <u>https://www.sgs.com/en/Terms-and-Conditions</u>. Attention is drawn to the limitation of liability, indemnification and jurisdiction issues defined therein. Any holder of this document is advised that information contained hereon reflects the Company's findings at the time of its intervention only and within the limits of Cilent's instructions, if any. The Company's sole responsibility is to its Client and this document does not exonerate parties to a transaction from exercising all their rights and obligations under the transaction documents. This document cannot be reproduced except in full, without prior written approval of the Company. Any unauthorized alteration, forgery or falsification of the content or appearance of this document is unlawful and offenders may be prosecuted to the fullest extent of the law. Unless otherwise stated the results shown in this test report refer only to the sample(s) tested and such sample(s) are retained for 30 days only. Attention: To check the authenticity of testing /inspection report & certificate, please contact us at telephone: (86-755) 8307 1443, or email: <u>CN.Doccheck@ags.com</u>

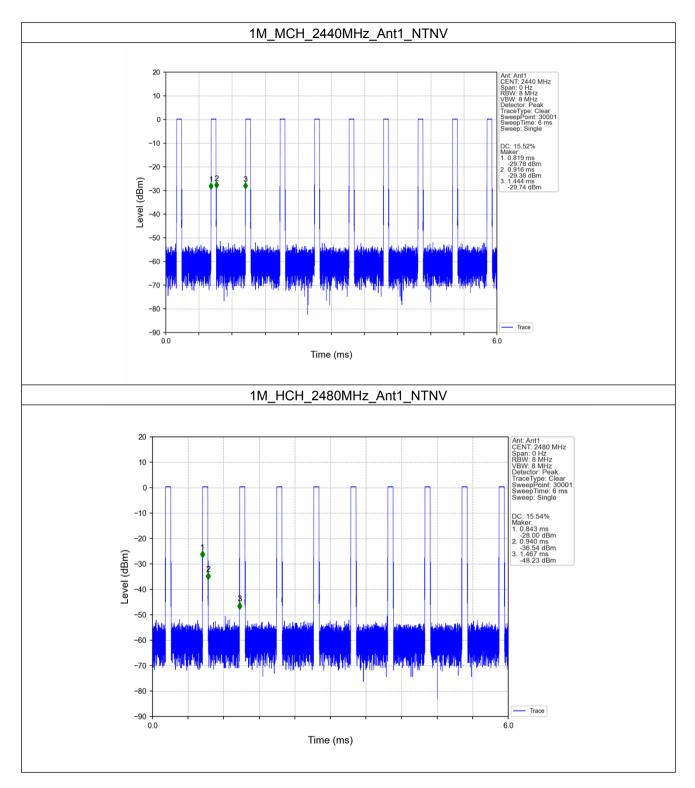
t (86-20) 82155555 www.sgsgroup.com.cn

No. 198, Kezhu Road, Science City, Economic & Technological Development Area, Guangzhou, Guangdong, China 510663 中国・广东・广州高新技术产业开发区科学城科珠路198号 邮编:510663

t (86-20) 82155555 sgs.china@sgs.com Member of the SGS Group (SGS SA)



EMC-TRF-01 Rev 1.1 Report No.: GZCR240800100601 42 of 53 Page:





Unless otherwise agreed in writing, this document is issued by the Company subject to its General Conditions of Service printed overleaf, available on request or accessible at <u>https://www.sgs.com/en/Terms-and-Conditions</u>. Attention is drawn to the limitation of liability, indemnification and jurisdiction issues defined therein. Any holder of this document is advised that information contained hereon reflects the Company's findings at the time of its intervention only and within the limits of Cilent's instructions, if any. The Company's sole responsibility is to its Client and this document does not exonerate parties to a transaction from exercising all their rights and obligations under the transaction documents. This document cannot be reproduced except in full, without prior written approval of the Company. Any unauthorized alteration, forgery or falsification of the content or appearance of this document is unlawful and offenders may be prosecuted to the fullest extent of the law. Unless otherwise stated the results shown in this test report refer only to the sample(s) tested and such sample(s) are retained for 30 days only. Attention: To check the authenticity of testing /inspection report & certificate, please contact us at telephone: (86-755) 8307 1443, or email: <u>CN.Doccheck@ags.com</u>

t (86-20) 82155555 www.sgsgroup.com.cn

es Co., Ltd. No. 198, Kezhu Road, Science City, Economic & Technological Development Area, Guangzhou, Guangdong, China 510663 中国・广东・广州高新技术产业开发区科学城科珠路198号 邮编:510663

t (86-20) 82155555 sgs.china@sgs.com



EMC-TRF-01 Rev 1.1 Report No.: GZCR240800100601 Page: 43 of 53

2. Bandwidth

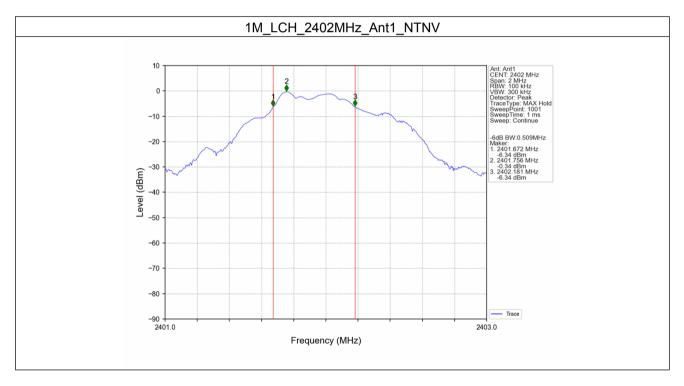
2.1 Test Result

2.1.1 6dB BW

Mada TX		Frequency	ANT	6dB Bandw	Vordiot		
Mode Type	Туре	(MHz)	ANT	Result	Limit	Verdict	
	2402	1	0.509	>=0.5	Pass		
1M	1M SISO	2440	1	0.516	>=0.5	Pass	
		2480	1	0.528	>=0.5	Pass	

2.2 Test Graph

2.2.1 6dB BW





Unless otherwise agreed in writing, this document is issued by the Company subject to its General Conditions of Service printed overleaf, available on request or accessible at <u>https://www.sgs.com/en/Terms-and-Conditions</u>. Attention is drawn to the limitation of liability, indemnification and jurisdiction issues defined therein. Any holder of this document is advised that information contained hereon reflects the Company's findings at the time of its intervention only and within the limits of Cilent's instructions, if any. The Company's sole responsibility is to its Client and this document does not exonerate parties to a transaction from exercising all their rights and obligations under the transaction documents. This document cannot be reproduced except in full, without prior written approval of the Company. Any unauthorized alteration, forgery or falsification of the content or appearance of this document is unlawful and offenders may be prosecuted to the fullest extent of the law. Unless otherwise stated the results shown in this test report refer only to the sample(s) tested and such sample(s) are retained for 30 days only. Attention: To check the authenticity of testing /inspection report & certificate, please contact us at telephone: (86-755) 8307 1443, or email: <u>CN.Doccheck@ags.com</u>

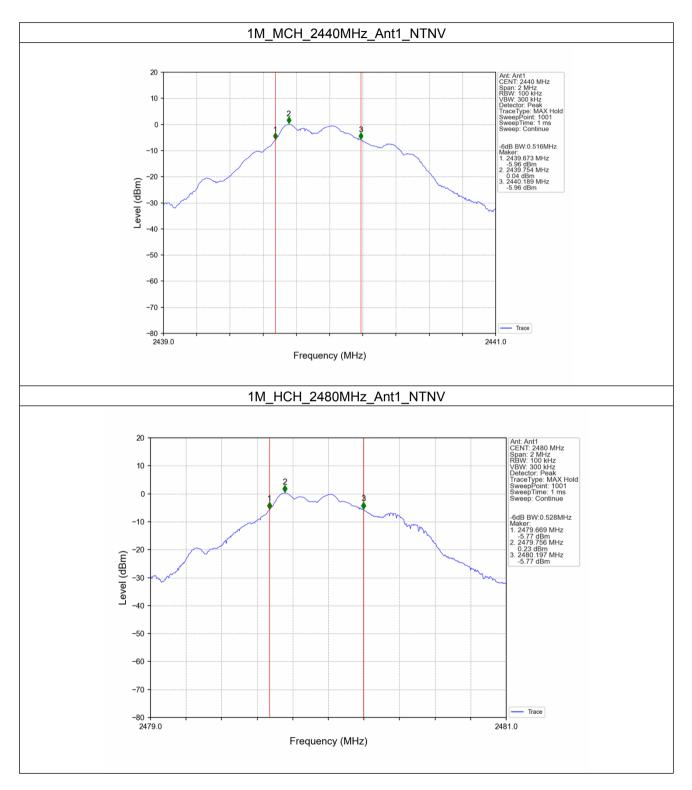
t (86-20) 82155555 www.sgsgroup.com.cn

es Co., Ltd. No. 198, Kezhu Road, Science City, Economic & Technological Development Area, Guangzhou, Guangdong, China 510663 中国・广东・广州高新技术产业开发区科学城科珠路198号 邮编:510663

t (86-20) 82155555 sgs.china@sgs.com



EMC-TRF-01 Rev 1.1 Report No.: GZCR240800100601 44 of 53 Page:





Unless otherwise agreed in writing, this document is issued by the Company subject to its General Conditions of Service printed overleaf, available on request or accessible at <u>https://www.sgs.com/en/Terms-and-Conditions</u>. Attention is drawn to the limitation of liability, indemnification and jurisdiction issues defined therein. Any holder of this document is advised that information contained hereon reflects the Company's findings at the time of its intervention only and within the limits of Cilent's instructions, if any. The Company's sole responsibility is to its Client and this document does not exonerate parties to a transaction from exercising all their rights and obligations under the transaction documents. This document cannot be reproduced except in full, without prior written approval of the Company. Any unauthorized alteration, forgery or falsification of the content or appearance of this document is unlawful and offenders may be prosecuted to the fullest extent of the law. Unless otherwise stated the results shown in this test report refer only to the sample(s) tested and such sample(s) are retained for 30 days only. Attention: To check the authenticity of testing /inspection report & certificate, please contact us at telephone: (86-755) 8307 1443, or email: <u>CN.Doccheck@ags.com</u>

es Co., Ltd No. 198, Kezhu Road, Science City, Economic & Technological Development Area, Guangzhou, Guangdong, China 510663 中国・广东・广州高新技术产业开发区科学城科珠路198号 邮编:510663 t (86-20) 82155555 www.sgsgroup.com.cn t (86-20) 82155555 sgs.china@sgs.com



EMC-TRF-01 Rev 1.1

Report No.: GZCR240800100601 Page: 45 of 53

3. Maximum Conducted Output Power

3.1 Test Result

3.1.1 Power

Mode TX Type		Frequency	Maximum Peak Conduct	Verdict			
		(MHz)	ANT1	Limit	veruici		
	2402		-0.21	<=30	Pass		
1M	SISO	2440	0.19	<=30	Pass		
		2480	0.37	<=30	Pass		
Note1: Anter	Note1: Antenna Gain: Ant1: -4.26dBi;						



Unless otherwise agreed in writing, this document is issued by the Company subject to its General Conditions of Service printed overleaf, available on request or accessible at <u>https://www.sgs.com/en/Terms-and-Conditions</u>. Attention is drawn to the limitation of liability, indemnification and jurisdiction issues defined therein. Any holder of this document is advised that information contained hereon reflects the Company's findings at the time of its intervention only and within the limits of Cilent's instructions, if any. The Company's sole responsibility is to its Client and this document does not exonerate parties to a transaction from exercising all their rights and obligations under the transaction documents. This document cannot be reproduced except in full, without prior written approval of the Company. Any unauthorized alteration, forgery or falsification of the content or appearance of this document is unlawful and offenders may be prosecuted to the fullest extent of the law. Unless otherwise stated the results shown in this test report refer only to the sample(s) tested and such sample(s) are retained for 30 days only. Attention: To check the authenticity of testing /inspection report & certificate, please contact us at telephone: (86-755) 8307 1443, or email: <u>CN.Doccheck@ags.com</u>

es Co., Ltd. No. 198, Kezhu Road, Science City, Economic & Technological Development Area, Guangzhou, Guangdong, China 510663 中国・广东・广州高新技术产业开发区科学城科珠路198号 邮编:510663



EMC-TRF-01 Rev 1.1 Report No.: GZCR240800100601 Page: 46 of 53

4. Maximum Power Spectral Density

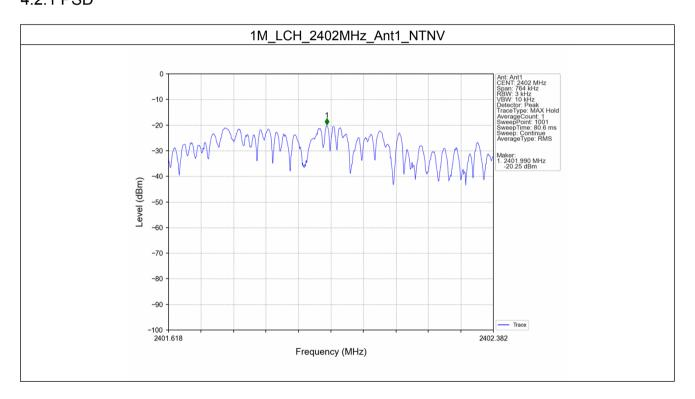
4.1 Test Result

4.1.1 PSD

Mada	ТХ	Frequency	Maximum PS	Vordiot			
Mode	Туре	(MHz)	ANT1	Limit	Verdict		
1M SISO		2402	-20.25	<=8	Pass		
	SISO	2440	-19.89	<=8	Pass		
		2480	-19.80	<=8	Pass		
Note1: Antenna Gain: Ant1: -4.26dBi;							

4.2 Test Graph

4.2.1 PSD





Unless otherwise agreed in writing, this document is issued by the Company subject to its General Conditions of Service printed overleaf, available on request or accessible at <u>https://www.sgs.com/en/Terms-and-Conditions</u>. Attention is drawn to the limitation of liability, indemnification and jurisdiction issues defined therein. Any holder of this document is advised that information contained hereon reflects the Company's findings at the time of its intervention only and within the limits of Cilent's instructions, if any. The Company's sole responsibility is to its Client and this document does not exonerate parties to a transaction from exercising all their rights and obligations under the transaction documents. This document cannot be reproduced except in full, without prior written approval of the Company. Any unauthorized alteration, forgery or falsification of the content or appearance of this document is unlawful and offenders may be prosecuted to the fullest extent of the law. Unless otherwise stated the results shown in this test report refer only to the sample(s) tested and such sample(s) are retained for 30 days only. Attention: To check the authenticity of testing /inspection report & certificate, please contact us at telephone: (86-755) 8307 1443, or email: <u>CN.Doccheck@ags.com</u>

t (86-20) 82155555 www.sgsgroup.com.cn

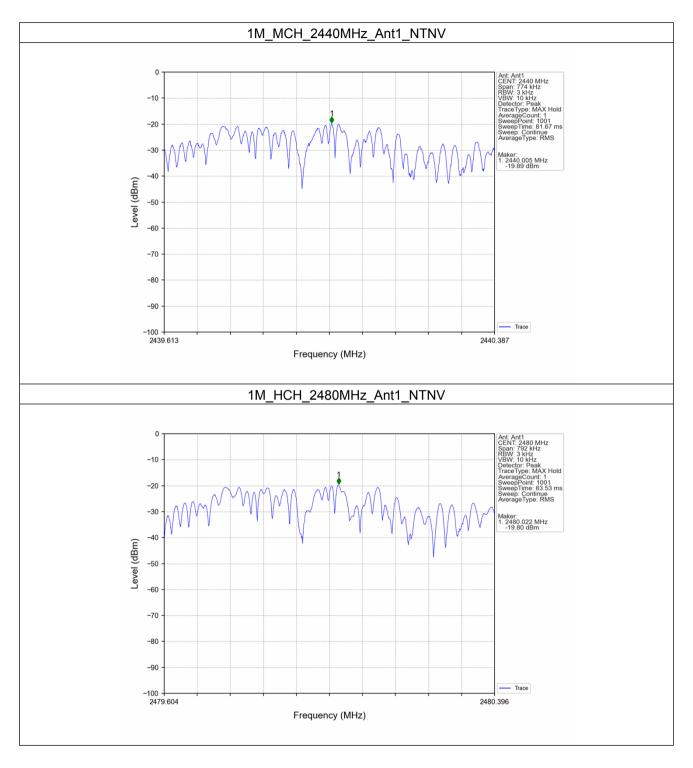
No. 198, Kezhu Road, Science City, Economic & Technological Development Area, Guangzhou, Guangdong, China 510663 中国・广东・广州高新技术产业开发区科学城科珠路198号 邮编:510663

t (86-20) 82155555 sgs.china@sgs.com



Rev 1.1 EMC-TRF-01

Report No.: GZCR240800100601 Page: 47 of 53





Unless otherwise agreed in writing, this document is issued by the Company subject to its General Conditions of Service printed overleaf, available on request or accessible at <u>https://www.sgs.com/en/Terms-and-Conditions</u>. Attention is drawn to the limitation of liability, indemnification and jurisdiction issues defined therein. Any holder of this document is advised that information contained hereon reflects the Company's indings at the time of its intervention only and within the limits of Client's instructions, if any. The Company's sole responsibility is to its Client and this document does not exonerate parties to a transaction from exercising all their rights and obligations under the transaction documents. This document cannot be reproduced except in full, without prior written approval of the Company. Any unauthorized alteration, forgery or falsification of the content or appearance of this document is unavful and offenders may be prosecuted to the fullest extent of the law. Unless otherwise stated the results shown in this test report refer only to the sample(s) tested and such sample(s) are retained for 30 days only. Attention: To check the authenticity of testing /inspection report & certificate, please contact us at telephoner. (86-755) 8307.1443 of testing /inspection report & certificate, please contact us at telephone: (86-755) 8307 1443,

No. 198, Kezhu Road, Science City, Economic & Technological Development Area, Guangzhou, Guangdong, China 510663 中国・广东・广州高新技术产业开发区科学城科珠路198号 邮编:510663 t (86-20) 82155555 www.sgsgroup.com.cn t (86-20) 82155555 sgs.china@sgs.com



EMC-TRF-01 Rev 1.1

Report No.: GZCR240800100601 Page: 48 of 53

Unwanted Emissions In Non-restricted Frequency Bands

5.1 Test Result

5.1.1 Ref

Mode	TX Type	Frequency (MHz)	ANT	Level of Reference (dBm)
		2402	1	-0.36
1M	SISO	2440	1	0.04
		2480	1	0.23

Note1: Refer to FCC Part 15.247 (d) and ANSI C63.10-2013, the channel contains the maximum PSD level was used to establish the reference level.

5.1.2 CSE and Band Edges

Mode	ТХ Туре	Frequency (MHz)	ANT	Level of Reference (dBm)	Limit (dBm)	Verdict	
		2402	1	0.23	-19.77	Pass	
1M	SISO	2440	1	0.23	-19.77	Pass	
		2480	1	0.23	-19.77	Pass	
Note1: Refer to FCC Part 15.247 (d) and ANSI C63.10-2013, the channel contains the maximum PSD level was used to establish the reference level.							



Unless otherwise agreed in writing, this document is issued by the Company subject to its General Conditions of Service printed overleaf, available on request or accessible at <u>https://www.sgs.com/en/Terms-and-Conditions</u>. Attention is drawn to the limitation of liability, indemnification and jurisdiction issues defined therein. Any holder of this document is advised that information contained hereon reflects the Company's findings at the time of its intervention only and within the limits of Cilent's instructions, if any. The Company's sole responsibility is to its Client and this document does not exonerate parties to a transaction from exercising all their rights and obligations under the transaction documents. This document cannot be reproduced except in full, without prior written approval of the Company. Any unauthorized alteration, forgery or falsification of the content or appearance of this document is unlawful and offenders may be prosecuted to the fullest extent of the law. Unless otherwise stated the results shown in this test report refer only to the sample(s) tested and such sample(s) are retained for 30 days only. Attention: To check the authenticity of testing /inspection report & certificate, please contact us at telephone: (86-755) 8307 1443, or email: **CN_Doccheck@ags.com**

es Co., Ltd. No. 198, Kezhu Road, Science City, Economic & Technological Development Area, Guangzhou, Guangdong, China 510663 中国・广东・广州高新技术产业开发区科学城科珠路198号 邮编:510663

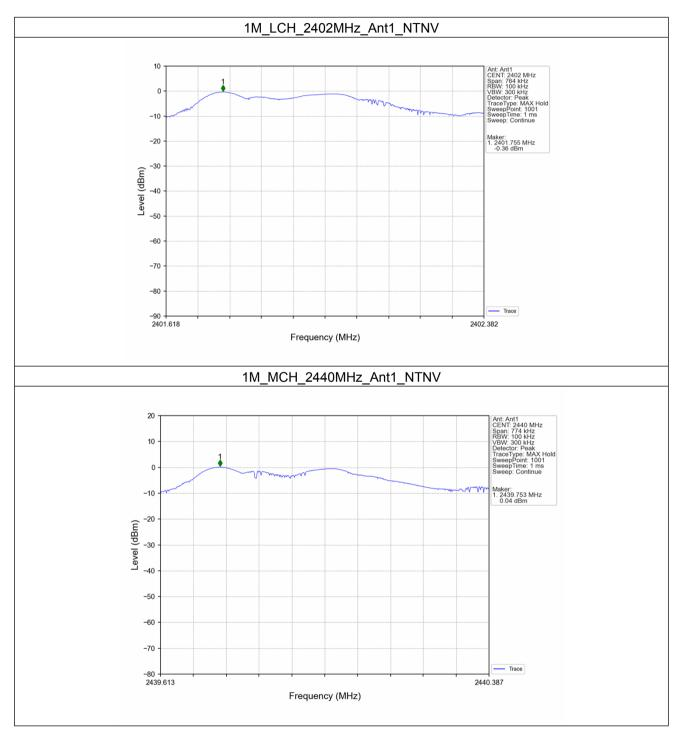
t (86-20) 82155555 www.sgsgroup.com.cn t (86-20) 82155555 sgs.china@sgs.com Member of the SGS Group (SGS SA)



Report No.: GZCR240800100601 Page: 49 of 53

5.2 Test Graph

5.2.1 Ref





Unless otherwise agreed in writing, this document is issued by the Company subject to its General Conditions of Service printed overleaf, available on request or accessible at <u>https://www.sgs.com/en/Terms-and-Conditions</u>. Attention is drawn to the limitation of liability, indemnification and jurisdiction issues defined therein. Any holder of this document is advised that information contained hereon reflects the Company's findings at the time of its intervention only and within the limits of Cilent's instructions, if any. The Company's sole responsibility is to its Client and this document does not exonerate parties to a transaction from exercising all their rights and obligations under the transaction documents. This document cannot be reproduced except in full, without prior written approval of the Company. Any unauthorized alteration, forgery or falsification of the content or appearance of this document is unlawful and offenders may be prosecuted to the fullest extent of the law. Unless otherwise stated the results shown in this test report refer only to the sample(s) tested and such sample(s) are retained for 30 days only. Attention: To check the authenticity of testing /inspection report & certificate, please contact us at telephone: (86-755) 8307 1443, or email: <u>CN.Doccheck@ags.com</u>

or email: <u>CN.Doccheck@sgs.com</u> No.198, Kezhu Road, Science City, Economic & Technological Development Area, Guangzhou, Guangdong, China <u>510663</u> t (86–20) 82155555 www.sgsgroup.com.cn

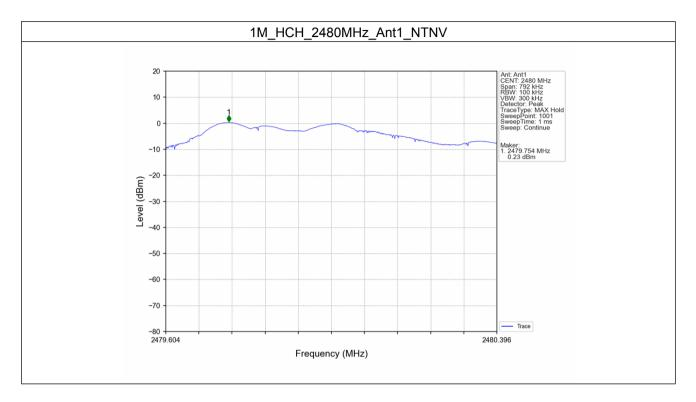
s Co.,Ltd, No. 198, Kezhu Road, Science City, Economic & Technological Development Area, Guangzhou, Guangdong, China 510663 iboratory. 中国・广东・广州高新技术产业开发区科学城科珠路198号 邮编: 510663

t (86-20) 82155555 sgs.china@sgs.com



EMC-TRF-01 Rev 1.1

Report No.: GZCR240800100601 Page: 50 of 53





Unless otherwise agreed in writing, this document is issued by the Company subject to its General Conditions of Service printed overleaf, available on request or accessible at <u>https://www.sgs.com/en/Terms-and-Conditions</u>. Attention is drawn to the limitation of liability, indemnification and jurisdiction issues defined therein. Any holder of this document is advised that information contained hereon reflects the Company's findings at the time of its intervention only and within the limits of Cilent's instructions, if any. The Company's sole responsibility is to its Client and this document does not exonerate parties to a transaction from exercising all their rights and obligations under the transaction documents. This document cannot be reproduced except in full, without prior written approval of the Company. Any unauthorized alteration, forgery or falsification of the content or appearance of this document is unlawful and offenders may be prosecuted to the fullest extent of the law. Unless otherwise stated the results shown in this test report refer only to the sample(s) tested and such sample(s) are retained for 30 days only. Attention: To check the authenticity of testing /inspection report & certificate, please contact us at telephone: (86-755) 8307 1443, or email: <u>CN.Doccheck@ags.com</u>

es Co., Ltd No. 198, Kezhu Road, Science City, Economic & Technological Development Area, Guangzhou, Guangdong, China 510663 中国・广东・广州高新技术产业开发区科学城科珠路198号 邮编:510663

t (86-20) 82155555 www.sgsgroup.com.cn t (86-20) 82155555 sgs.china@sgs.com



EMC-TRF-01 Rev 1.1

> 检验检测专用章 spection & Testing Services

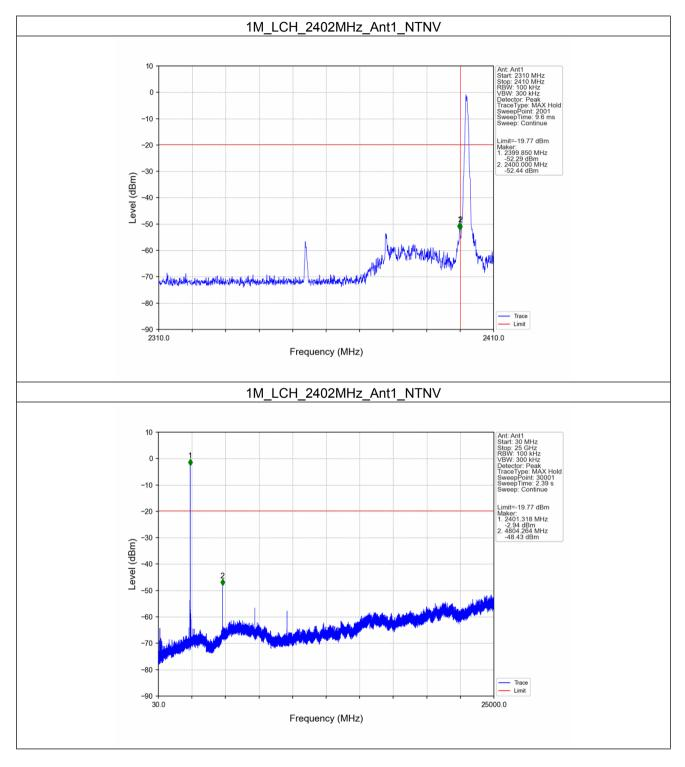
Guangzhou

s Co.,Ltd

Laboratory.

Report No.: GZCR240800100601 Page: 51 of 53

5.2.2 CSE and Band Edges



Unless otherwise agreed in writing, this document is issued by the Company subject to its General Conditions of Service printed overleaf, available on request or accessible at <u>https://www.sgs.com/en/Terms-and-Conditions</u>. Attention is drawn to the limitation of liability, indemnification and jurisdiction issues defined therein. Any holder of this document is advised that information contained hereon reflects the Company's findings at the time of its intervention only and within the limits of Cilent's instructions, if any. The Company's sole responsibility is to its Client and this document does not exonerate parties to a transaction from exercising all their rights and obligations under the transaction documents. This document cannot be reproduced except in full, without prior written approval of the Company. Any unauthorized alteration, forgery or falsification of the content or appearance of this document is unlawful and offenders may be prosecuted to the fullest extent of the law. Unless otherwise stated the results shown in this test report refer only to the sample(s) tested and such sample(s) are retained for 30 days only. Attention: To check the authenticity of testing /inspection report & certificate, please contact us at telephone: (86-755) 8307 1443, or email: <u>CN.Doccheck@ags.com</u>

t (86-20) 82155555 www.sgsgroup.com.cn

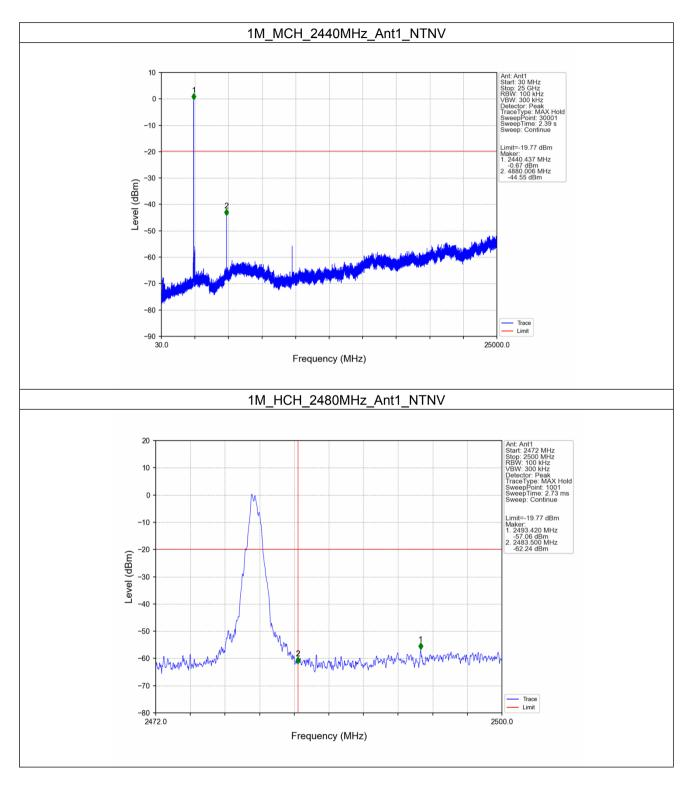
No. 198, Kezhu Road, Science City, Economic & Technological Development Area, Guangzhou, Guangdong, China 510663 中国・广东・广州高新技术产业开发区科学城科珠路198号 邮编:510663

t (86-20) 82155555 sgs.china@sgs.com





EMC-TRF-01 Rev 1.1 Report No.: GZCR240800100601 Page: 52 of 53





Unless otherwise agreed in writing, this document is issued by the Company subject to its General Conditions of Service printed overleaf, available on request or accessible at <u>https://www.sgs.com/en/Terms-and-Conditions</u>. Attention is drawn to the limitation of liability, indemnification and jurisdiction issues defined therein. Any holder of this document is advised that information contained hereon reflects the Company's findings at the time of its intervention only and within the limits of Cilent's instructions, if any. The Company's sole responsibility is to its Client and this document does not exonerate parties to a transaction from exercising all their rights and obligations under the transaction documents. This document cannot be reproduced except in full, without prior written approval of the Company. Any unauthorized alteration, forgery or falsification of the content or appearance of this document is unlawful and offenders may be prosecuted to the fullest extent of the law. Unless otherwise stated the results shown in this test report refer only to the sample(s) tested and such sample(s) are retained for 30 days only. Attention: To check the authenticity of testing /inspection report & certificate, please contact us at telephone: (86-755) 8307 1443, or email: <u>CN.Doccheck@ags.com</u>

t (86-20) 82155555 www.sgsgroup.com.cn

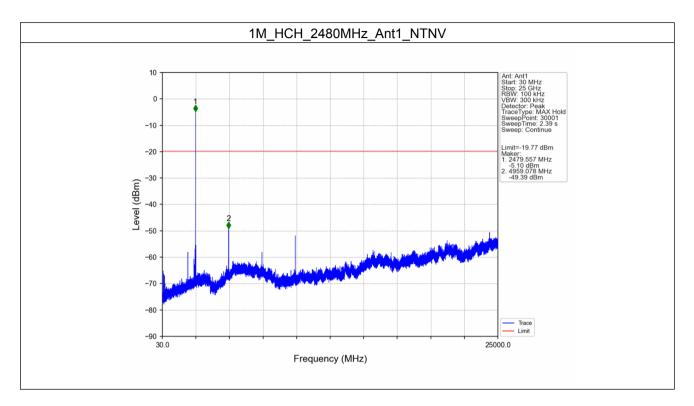
es Co., Ltd No. 198, Kezhu Road, Science City, Economic & Technological Development Area, Guangzhou, Guangdong, China 510663 中国・广东・广州高新技术产业开发区科学城科珠路198号 邮编:510663

t (86-20) 82155555 sgs.china@sgs.com Member of the SGS Group (SGS SA)



EMC-TRF-01 Rev 1.1

Report No.: GZCR240800100601 Page: 53 of 53



- End of the Report -



Unless otherwise agreed in writing, this document is issued by the Company subject to its General Conditions of Service printed overleaf, available on request or accessible at <u>https://www.sgs.com/en/Terms-and-Conditions</u>. Attention is drawn to the limitation of liability, indemnification and jurisdiction issues defined therein. Any holder of this document is advised that information contained hereon reflects the Company's findings at the time of its intervention only and within the limits of Cilent's instructions, if any. The Company's sole responsibility is to its Client and this document does not exonerate parties to a transaction from exercising all their rights and obligations under the transaction documents. This document cannot be reproduced except in full, without prior written approval of the Company. Any unauthorized alteration, forgery or falsification of the content or appearance of this document is unlawful and offenders may be prosecuted to the fullest extent of the law. Unless otherwise stated the results shown in this test report refer only to the sample(s) tested and such sample(s) are retained for 30 days only. Attention: To check the authenticity of testing /inspection report & certificate, please contact us at telephone: (86-755) 8307 1443, or email: <u>CN.Doccheck@ags.com</u>

es Co., Ltd No. 198, Kezhu Road, Science City, Economic & Technological Development Area, Guangzhou, Guangdong, China 510663 中国・广东・广州高新技术产业开发区科学城科珠路198号 邮编:510663

sgs.china@sgs.com t (86-20) 82155555 Member of the SGS Group (SGS SA)

www.sgsgroup.com.cn

t (86-20) 82155555