

Product Specification Acknowledgment DWMA Antenna Laboratory Shenzhen R&D Center Mobile communication terminal antenna

# Customer name: wanwaytech

# Product Name: H19P - V2.2-GSM Antenna

Address: 3rd Floor, Building 1, Friendship Building, District 23, Chuangye 2nd Road,

Bao'an, Shenzhen

(Behind Ping An Bank, Honglang North Exit B, Metro) Tel: 13603094246



#### 1. Purpose

Standardize the specifications and test methods of mobile communication terminal antenna products produced by Shenzhen Deweima Communication Equipment Co., Ltd. to avoid errors caused by different test conditions and methods.

#### 2. Overview of product categories and product models

#### 2.1 Category

The mobile communication terminal GSM antenna is: monopole antenna;

#### 2.2 Product model overview

This report mainly outlines the electrical results of the antenna designed in the H19P-V2.2 project. The designed frequency band of this antenna is: GSM 4 frequency.


#### 3. Technical indicators and equipment

#### 3.1 Technical indicators

Product electrical performance index						
Operating frequency range	824~960MHz 1710~1990MHz					
VSWR	824~960 MHz<5.0 1710~1990MHz<3.5					
antenna gain	824~960 MHz:-4.5dBi ± 1dBi 1710~1990MHz:-3.0dBi ± 1dBi					
Radiation efficiency	824~960 MHz>20% 1710~1990MHz>30%					
impedance	50 ohm					
Product Environment Description						
Operating temperature	- 30°C ~ + 75 °C					
stored temperature	- 30°C ~ + 75 °C					



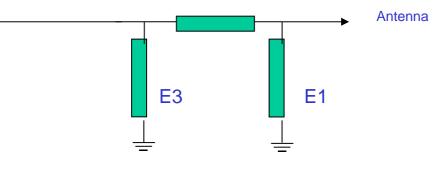
### 3.1 Instruments and equipment



Agilent Technologies E5071B

## 4. Matching circuit description:

Our company has modified the original matching circuit of the antenna RF Module E2



Element	Value
E1(0402 )	3.6NH
E2(0201 )	0Ω
E3(0201 )	NC



# 5. Antenna 3D test report:

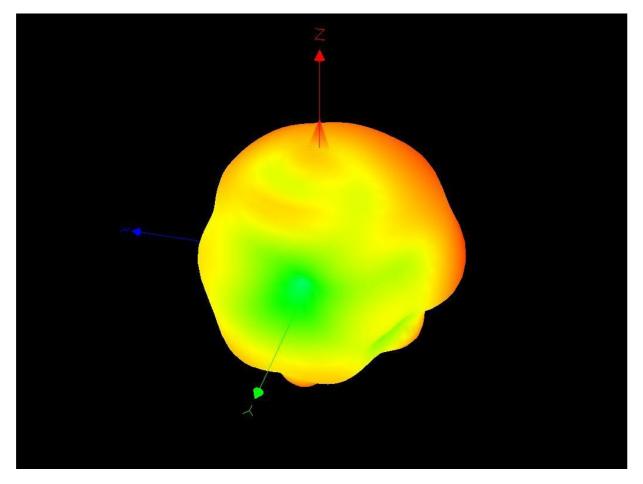
Channel	GSM850			EGSM900		DCS1800			PCS1900			
	128	189	251	975	37	124	512	<mark>69</mark> 8	<mark>885</mark>	512	661	810
TRP	23.26	24.91	25.37	26.72	27.37	26.7	22.13	24.72	25.38	26.72	26. <mark>4</mark> 1	25.48
TIS			- 102.3 5			- 101.7 7			- 101.6 6			100.5 6

# 6. Antenna assembly drawing:





## 7.direction map





### 8. Product Structure:

