

Appendix II

Internal Photographs

Open View of EUT




Internal View of EUT-1



Page 2 of 8


Internal View of EUT-2



Page 3 of 8


eo eo to 30 50 10100 80 80 20 eo eo to 30 50%

Internal View of EUT-4




Page 4 of 8

Internal View of EUT-6




Page 5 of 8

Internal View of EUT-8




Internal View of EUT-9



Page 6 of 8

Internal View of EUT-10




UL-CCIC COMPANY LIMITED This report shall not be reproduced except in full, without the written approval of UL-CCIC COMPANY LIMITED.

Page 7 of 8

RF Model location



Antenna location



This report shall not be reproduced except in full, without the written approval of UL-CCIC COMPANY LIMITED.

Page 8 of 8