
Appendix II

**Internal Photographs** 

# Open View of EUT




# Internal View of EUT-1




Page 2 of 7 UL-CCIC COMPANY LIMITED This report shall not be reproduced except in full, without the written approval of UL-CCIC COMPANY LIMITED.




#### Internal View of EUT-3




Page 3 of 7 UL-CCIC COMPANY LIMITED This report shall not be reproduced except in full, without the written approval of UL-CCIC COMPANY LIMITED.



#### Internal View of EUT-5




Page 4 of 7 UL-CCIC COMPANY LIMITED This report shall not be reproduced except in full, without the written approval of UL-CCIC COMPANY LIMITED.



Internal View of EUT-7



Page 5 of 7




Internal View of EUT-9




Page 6 of 7

#### **RF Model location**



### Antenna location



Remark: The antennas are non-detachable