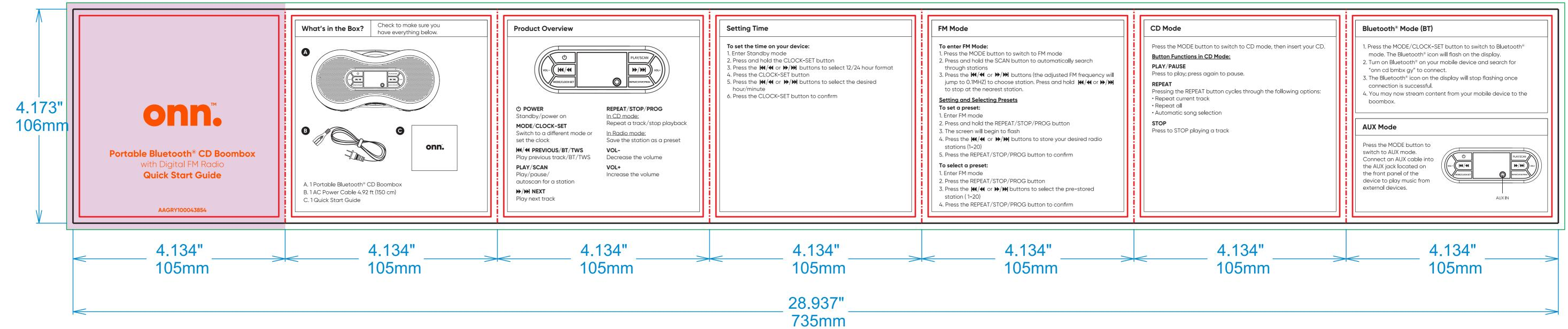



WM_ONN **DP** Audio 100043854 **CD-Blue tooth Boombox** OPT01 05/16/2022

Filename: WM_ONN_DP Audio_100043854_ CD-Blue tooth Boombox_OPT01_QSG


Stock: 157g C2S

Size: 28.937" x 4.173" Date: 16 May 2022









TWS Mode

This device features TWS (True Wireless Stereo) technology, which allows you to play music on two onn. CD boomboxes simultaneously, creating a surround sound experience.

- 1. Make sure both boomboxes are turned on and Bluetooth® mode is enabled. The Bluetooth® icon will flash on both boombox
- 2. Press and hold the PLAY button on either unit to connect to another onn. CD boombox. A prompt will play, sending a pairing request to your mobile device.
- 3. Once you accept the request, another prompt will play, indicating a successful connection.
- 4. You may now stream content from your mobile device, and it will play on both boombox units.

The Specs

• Digital FM Radio

 Function Modes: FM/CD/BT/AUX/TWS Bluetooth® 5.0 • 3.5 mm AUX In

AC input: 100-240V

- RMS: 5W (2.5W x 2) output • Range: 33 ft (10 m)
- CAUTION: Changes or modifications to this product not expressly approved • Requires 6 C-cell batteries (not included) by the party responsible for compliance could void the user's authority to operate the equipment.

The Fine Print

following two conditions:

that may cause undesired operation.

FCC Warning

This equipment has been tested and found to comply with the limits for a Class B digital device, pursuant to part 15 of the FCC Rules. These limits are designed to provide reasonable protection against harmful interference in a residential installation. This equipment generates, uses and can radiate radio frequency energy and, if not installed and used in accordance with the instructions, may cause harmful interference to radio communications. However, there is no guarantee that interference will not occur in a particular installation. If this equipment does cause harmful interference to radio or television reception, which can be determined by turning the equipment off and on, the user is encouraged to try to correct the interference by one or

This device complies with Part 15 of the FCC Rules. Operation is subject to the

(2) this device must accept any interference received, including interference

(1) this device may not cause harmful interference, and

 Reorient or relocate the receiving antenna. • Increase the separation between the equipment and receiver.

• Connect the equipment into an outlet on a circuit different from that to

The Fine Print

• Consult the dealer or an experienced radio/TV technician for help.

To maintain compliance with FCC's RF exposure guidelines, this equipment should be installed and operated with a minimum distance of 20cm between the radiator and your body.

Additional Warnings and Precautions

CAUTION: To prevent electric shock, match the wide blade on the plug to the wide slot on the outlet and fully insert.

• The mains plug is used as disconnect device and it should remain readily operable during intended use. In order to disconnect the apparatus from the mains completely, the mains plug should be disconnected from the mains socket outlet completely.

• Caution marking is located at the rear or bottom of the apparatus. **WARNING:** To reduce the risk of fire or electric shock, do not expose this

apparatus to rain, moisture, dripping, or splashing. **CAUTION:** Use of controls or adjustments or performance of procedures other than those specified may result in hazardous radiation exposure.

WARNING: Changes or modifications to this unit not expressly approved by the party responsible for compliance could void the user's authority to operate the equipment.

WARNING: Do not place this unit directly onto furniture surfaces with any type of soft, porous, or sensitive finish. As with any rubber compound made with

The Fine Print

with the same or equivalent type.

away from children.

electrical earth

WARNING: Shock hazard - Do Not Open

seek immediate medical attention.

oils, the feet could cause marks or staining where the feet reside. We

recommend using a protective barrier such as a cloth or a piece of glass

between the unit and the surface to reduce the risk of damage and/or

CAUTION: Danger of explosion if battery is incorrectly replaced. Replace only

Battery shall not be exposed to excessive heat such as sunshine, fire or the

compartment does not close securely, stop using the product and keep it

WARNING: DO NOT INGEST BATTERY. CHEMICAL BURN HAZARD. If you think

batteries might have been swallowed or placed inside any part of the body,

• If the coin/button cell battery supplied with this product is swallowed, it can

cause severe internal burns in just 2 hours and can lead to death.

Batteries should be recycled or disposed of as per state and local

• This equipment is a Class II or double insulated electrical appliance. It has

• This lightning flash with arrowhead symbol within an equilateral triangle is

been designed in such a way that it does not require a safety connection to

Completely replace all old batteries with new ones.

Keep new and used batteries away from children. If the battery

The Fine Print

intended to alert the user to the presence of non-insulated "dangerous voltage" within the product's enclosure that may be of sufficient magnitude to constitute a risk of electric shock.

• Warning: To reduce the risk of electric shock, do not remove cover (or back) as there are no user-serviceable parts inside. Refer servicing to qualified

Front

• The exclamation point within an equilateral triangle is intended to alert the user to the presence of important operating and maintenance instructions

in the literature accompanying the appliance. This product utilizes a Class 1 laser to read Compact Discs. This laser Compact Disc Player is equipped with safety switches to avoid exposure when the CD door is open and the safety interlocks are defeated. Invisible laser radiation is present when the CD Player's lid is open and the system's interlock has failed or been defeated. It is very important that you avoid direct exposure to the laser beam at all times. Please do not attempt to defeat or

bypass the safety switches. NOTE: Exposure to certain lasers can cause eve damage.

Do not mix old and new batteries and do not mix alkaline, standard (carbon-zinc) or rechargeable (ni-cad, ni-mh, etc.) batteries.

We're here for you every day from 7 a.m. – 9 p.m. CST. Give us a call at 1-888-516-2630



Fold line
Copy safe area
Outside Bleed
Glue area

This document is intended only for use as a reference for the individual or entity to which it is being presented and may contain information which is privileged and confidential. No reproduction or distribution is permitted without the consent of r-pac International Corporation

We'd love to hear from you. Scan

know what you think.

with your Walmart app and let us