





IC: 28332-XDC03B2433

RADIATED EMISSION TEST SET-UP

Front View (Below 1GHz)




Back View (Below 1GHz)




The rear of EUT is flushed with the rear of turntable



Front View (Above 1GHz)



Back View (Above 1GHz)



The EUT is placed at the center of turntable