

















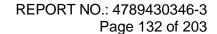




11.2. APPENDIX B: OCCUPIED CHANNEL BANDWIDTH

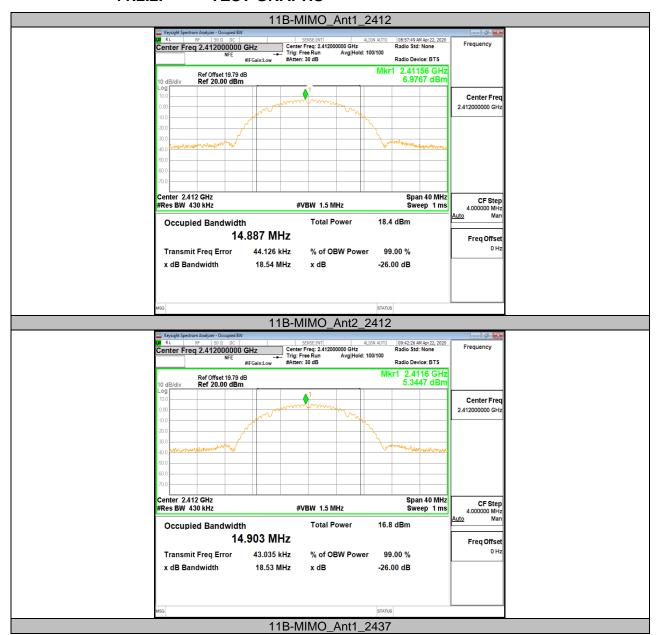
11.2.1. TEST RESULT

Test Mode	Antenna	Channel	OCB [MHz]	FL[MHz]	FH[MHz]	Limit[MHz]	Verdict
11B-MIMO	Ant1	2412	14.887	2404.601	2419.488		PASS
	Ant2	2412	14.903	2404.592	2419.495		PASS
	Ant1	2437	14.915	2429.571	2444.486		PASS
	Ant2	2437	14.936	2429.571	2444.507		PASS
	Ant1	2462	14.904	2454.563	2469.467		PASS
	Ant2	2462	14.929	2454.563	2469.492		PASS
11G-MIMO	Ant1	2412	16.759	2403.599	2420.358		PASS
	Ant2	2412	16.735	2403.642	2420.377		PASS
	Ant1	2437	16.807	2428.568	2445.375		PASS
	Ant2	2437	16.780	2428.612	2445.392		PASS
	Ant1	2462	16.831	2453.545	2470.376		PASS
	Ant2	2462	16.715	2453.660	2470.375		PASS
11N20MIMO	Ant1	2412	17.649	2403.209	2420.858		PASS
	Ant2	2412	17.628	2403.220	2420.848		PASS
	Ant1	2437	17.617	2428.211	2445.828		PASS
	Ant2	2437	17.628	2428.222	2445.850		PASS
	Ant1	2462	17.632	2453.200	2470.832		PASS
	Ant2	2462	17.612	2453.232	2470.844		PASS
11N40MIMO	Ant1	2422	35.897	2404.103	2440.000		PASS
	Ant2	2422	35.905	2404.126	2440.031		PASS
	Ant1	2437	35.903	2419.088	2454.991		PASS
	Ant2	2437	35.887	2419.142	2455.029		PASS
	Ant1	2452	35.912	2434.076	2469.988		PASS
	Ant2	2452	35.889	2434.113	2470.002		PASS





11.2.2. TEST GRAPHS







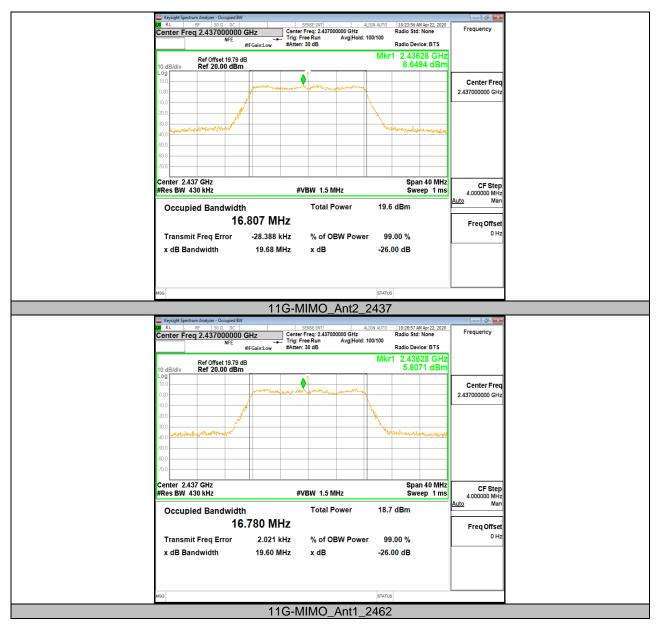




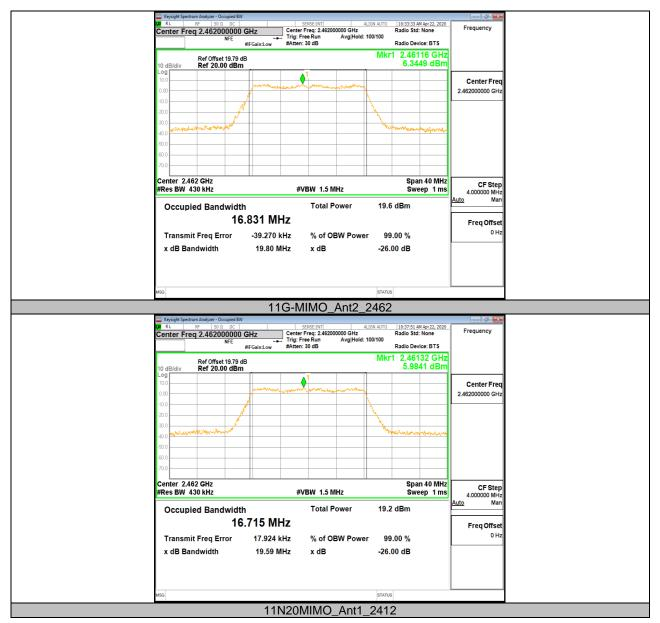








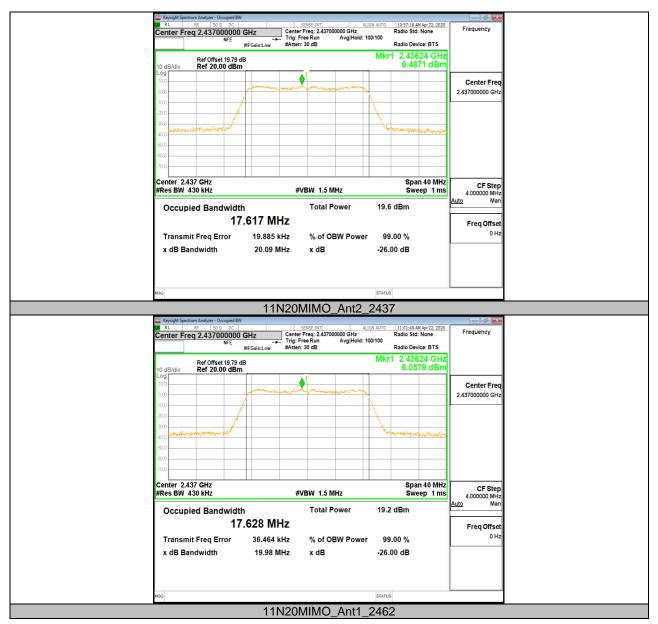








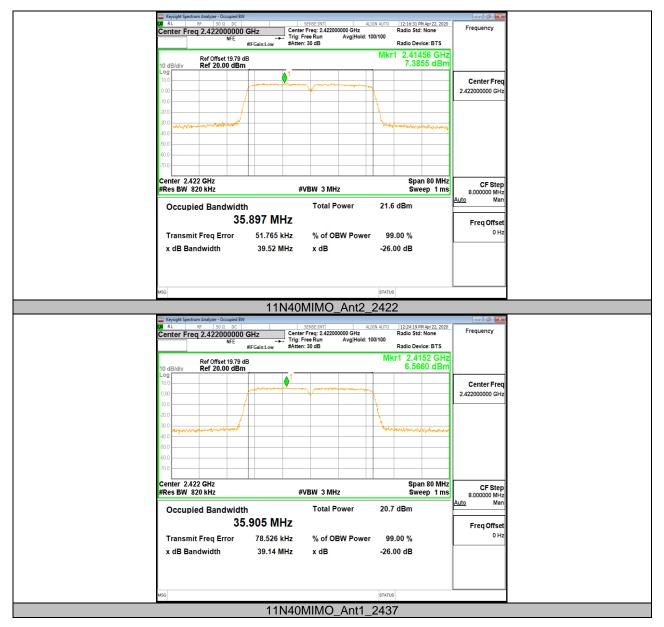




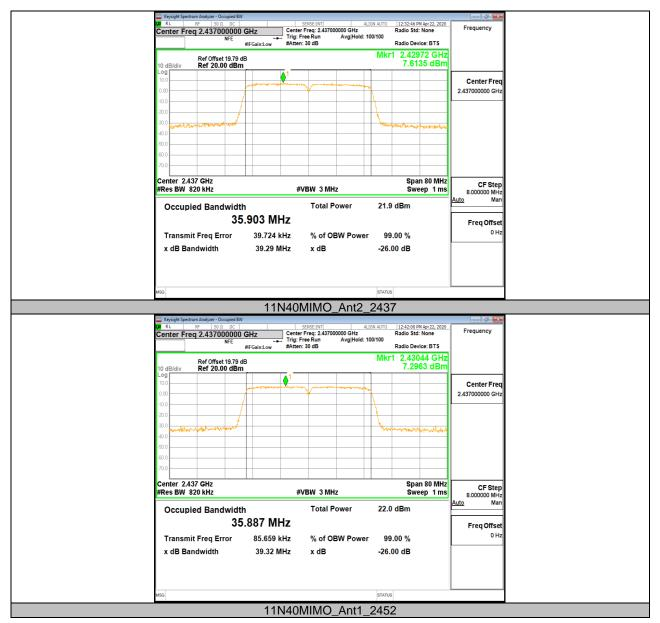




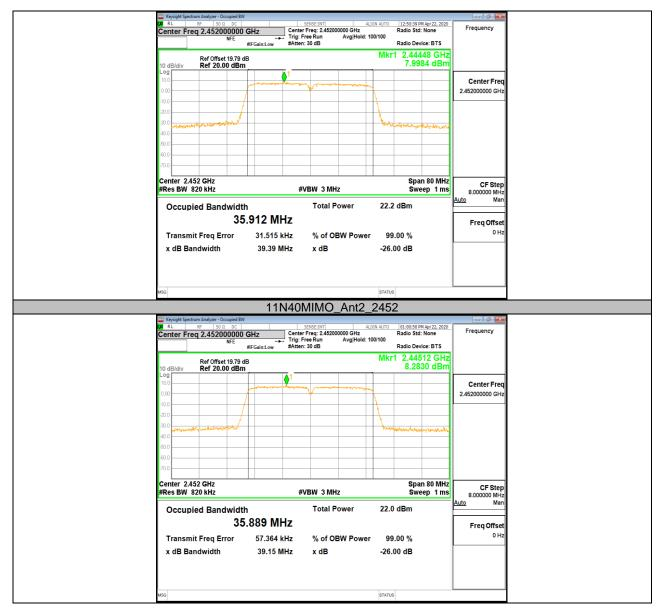














11.3. APPENDIX D: MAXIMUM POWER SPECTRAL DENSITY 11.3.1. TEST RESULT

Test Mode	Antenna	Channel	Result[dBm/3-100kHz]	Limit[dBm/3kHz]	Verdict
11B-MIMO	Ant1	2412	-16.00	<=6	PASS
	Ant2	2412	-16.36	<=6	PASS
	total	2412	-13.17	6	PASS
	Ant1	2437	-16.37	<=6	PASS
	Ant2	2437	-16.68	<=6	PASS
	total	2437	-13.51	6	PASS
	Ant1	2462	-16.43	<=6	PASS
	Ant2	2462	-17.34	<=6	PASS
	total	2462	-13.85	6	PASS
	Ant1	2412	-14.84	<=6	PASS
	Ant2	2412	-15.11	<=6	PASS
	total	2412	-11.96	6	PASS
	Ant1	2437	-14.7	<=6	PASS
11G-MIMO	Ant2	2437	-15.22	<=6	PASS
	total	2437	-11.94	6	PASS
	Ant1	2462	-14.67	<=6	PASS
	Ant2	2462	-14.77	<=6	PASS
	total	2462	-11.71	6	PASS
11N20MIMO	Ant1	2412	-13.27	<=6	PASS
	Ant2	2412	-14.09	<=6	PASS
	total	2412	-10.65	6	PASS
	Ant1	2437	-13.54	<=6	PASS
	Ant2	2437	-13.92	<=6	PASS
	total	2437	-10.72	6	PASS
	Ant1	2462	-13.43	<=6	PASS
	Ant2	2462	-14.05	<=6	PASS
	total	2462	-10.72	6	PASS
11N40MIMO	Ant1	2422	-13.89	<=6	PASS
	Ant2	2422	-14.62	<=6	PASS
	total	2422	-11.23	6	PASS
	Ant1	2437	-13.16	<=6	PASS
	Ant2	2437	-13.37	<=6	PASS
	total	2437	-10.25	6	PASS
	Ant1	2452	-13.11	<=6	PASS
	Ant2	2452	-13.43	<=6	PASS
	total	2452	-10.26	6	PASS



11.3.2. TEST GRAPHS

