

Photo Report on setups

ICC10in

Connected Instrumentation Cluster for Motorcycle

FCC ID: 2AUXS-ICC10IN1

IC: 25847-ICC10IN1

Test Report Reference: MDE_BOSCH_1906_FCC_Photo_Setups

Test Laboratory:

7layers GmbH Borsigstrasse 11 40880 Ratingen Germany





The following test results relate only to the devices specified in this document. This report shall not be reproduced in parts without the written approval of the test laboratory.

7layers GmbH

Borsigstraße 11 40880 Ratingen, Germany T +49 (0) 2102 749 0

Managing Directors: Frank Spiller Bernhard Retka F +49 (0) 2102 749 350 Alexandre Norré-Oudard

Geschäftsführer/

Registergericht/registered: Düsseldorf HRB 75554 USt-Id.-Nr./VAT-No. DE203159652 Steuer-Nr./TAX-No. 147/5869/0385 a Bureau Veritas Group Company

www.7layers.com





Photo 1: EUT, front side view




Photo 2: EUT, rear side view






Photo 3: Setup for radiated emissions < 30 MHz, front side view




Photo 4: Setup for radiated emissions < 30 MHz, rear side view






Photo 5: Setup for radiated emissions 30 MHz - 1 GHz, front side view



Photo 6: Setup for radiated emissions 30 MHz - 1 GHz, rear side view





Photo 7: Setup for radiated emissions > 1 GHz, detailed view



Photo 8: Setup for radiated emissions > 1 GHz, total view