

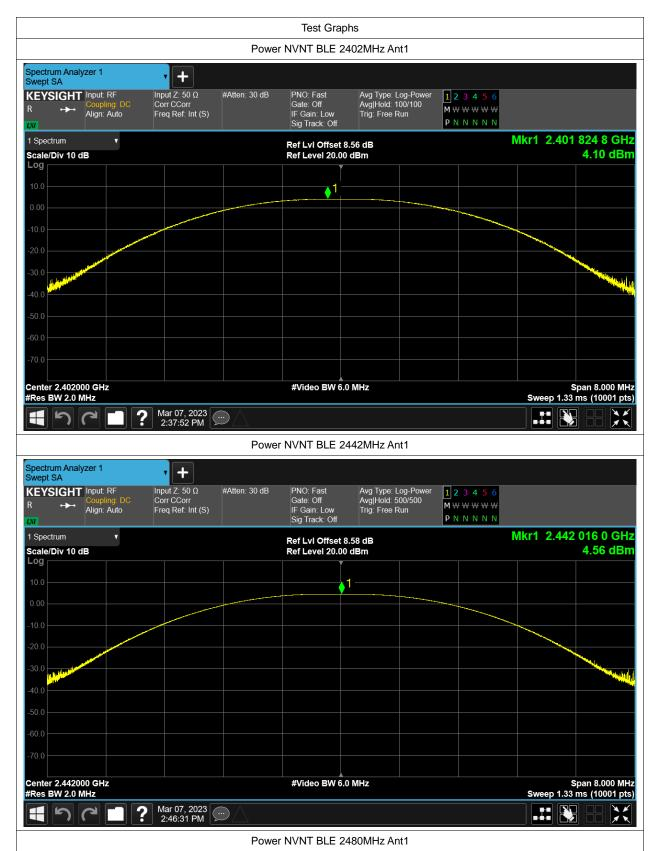


#### **Test Data**

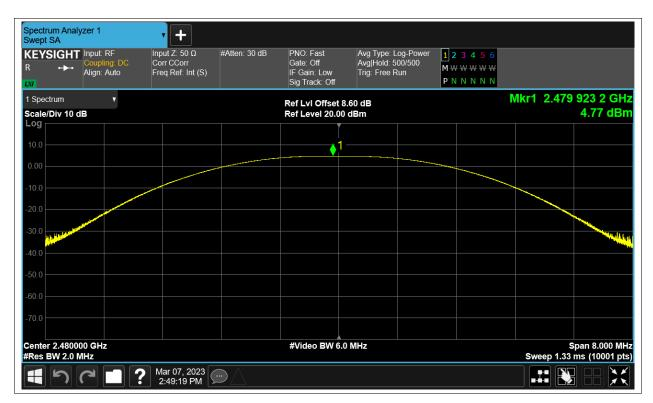
# **Maximum Conducted Output Power**

Condition	Mode	Frequency (MHz)	Antenna	Conducted Power (dBm)	Limit (dBm)	Verdict
NVNT	BLE	2402	Ant1	4.096	30	Pass
NVNT	BLE	2442	Ant1	4.563	30	Pass
NVNT	BLE	2480	Ant1	4.769	30	Pass













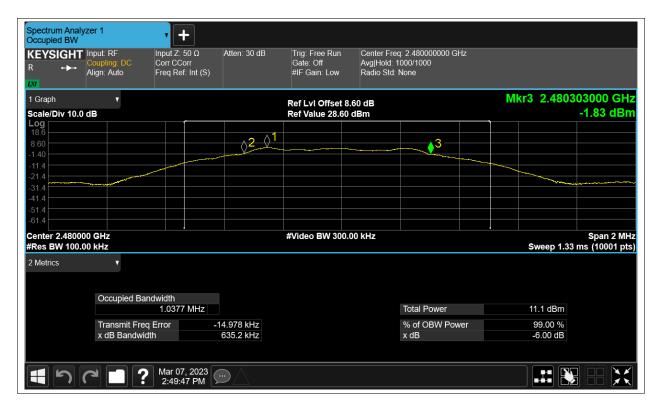
#### -6dB Bandwidth

Condition	Mode	Frequency (MHz)	Antenna	-6 dB Bandwidth (MHz)	limit	Verdic
NVNT	BLE	2402	Ant1	0.636	0.5	Pass
NVNT	BLE	2442	Ant1	0.639	0.5	Pass
NVNT	BLE	2480	Ant1	0.635	0.5	Pass











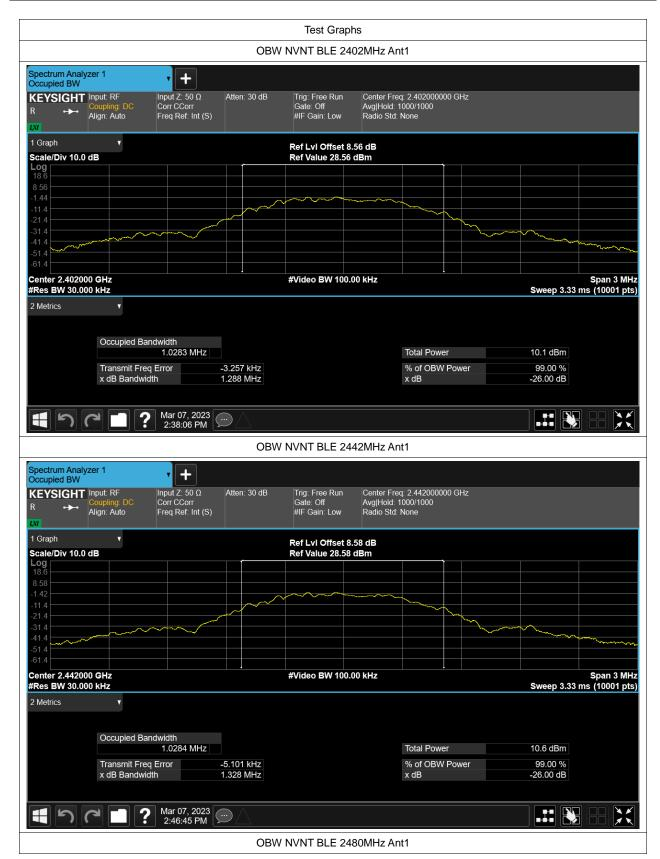


## **Occupied Channel Bandwidth**

Condition	Mode	Frequency (MHz)	Antenna	99% OBW (MHz)	
NVNT	BLE	2402	Ant1	1.028	
NVNT	BLE	2442	Ant1	1.028	
NVNT	BLE	2480	Ant1	1.028	

Project No.: JYTSZR2302071









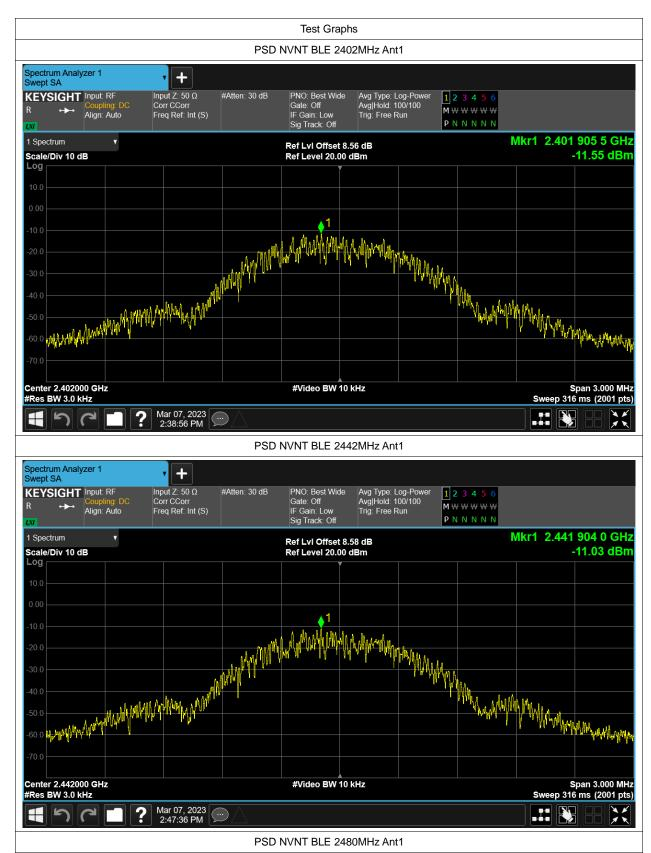




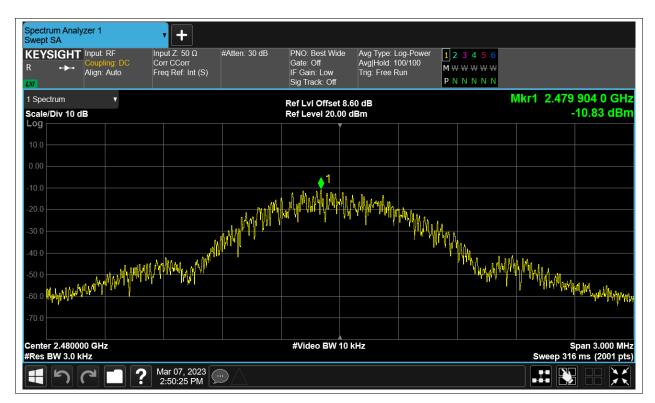
# **Maximum Power Spectral Density Level**

Condition	Mode	Frequency (MHz)	Antenna	Max PSD (dBm)	Limit (dBm)	Verdict
NVNT	BLE	2402	Ant1	-11.553	8	Pass
NVNT	BLE	2442	Ant1	-11.034	8	Pass
NVNT	BLE	2480	Ant1	-10.829	8	Pass









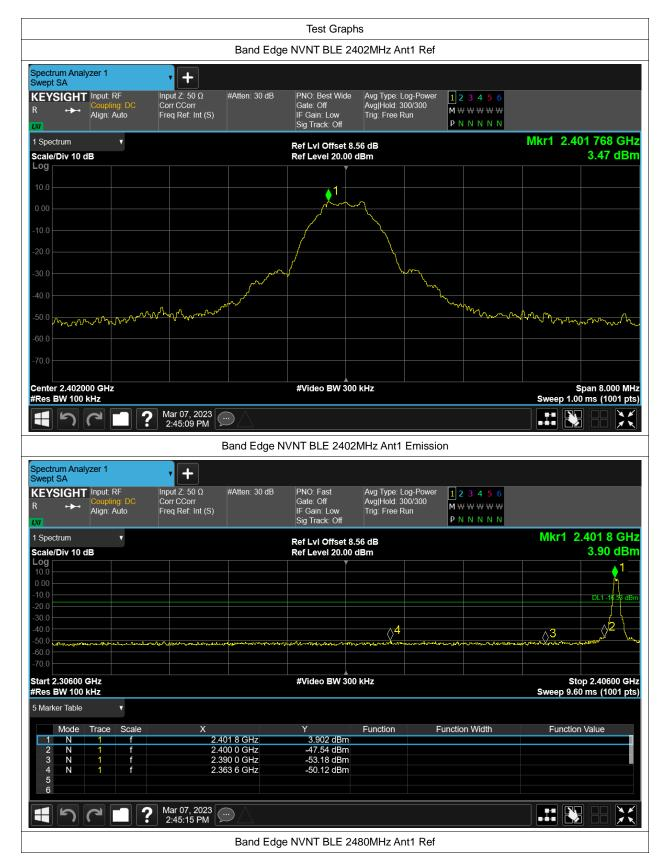




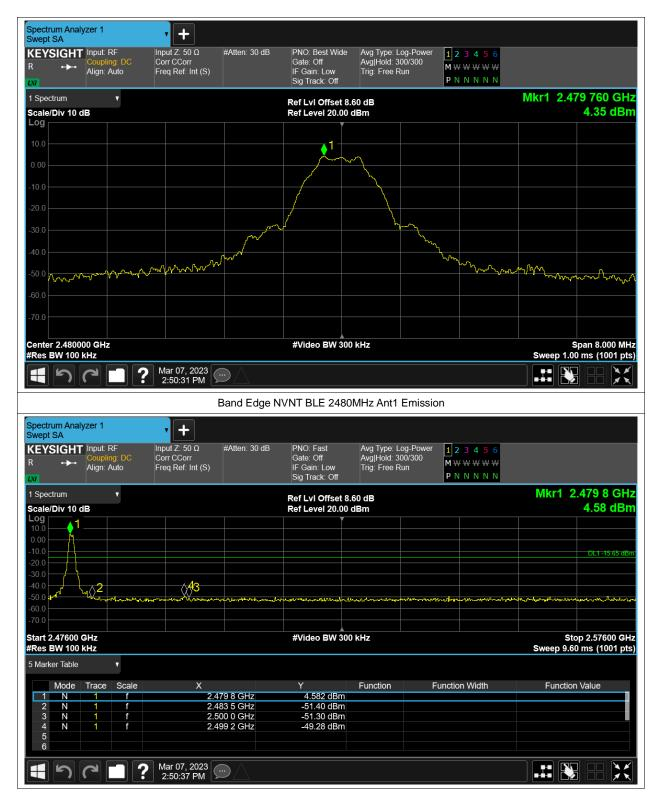
## **Band Edge**

Condition	Mode	Frequency (MHz)	Antenna	Max Value (dBc)	Limit (dBc)	Verdict
NVNT	BLE	2402	Ant1	-53.59	-20	Pass
NVNT	BLE	2480	Ant1	-53.63	-20	Pass









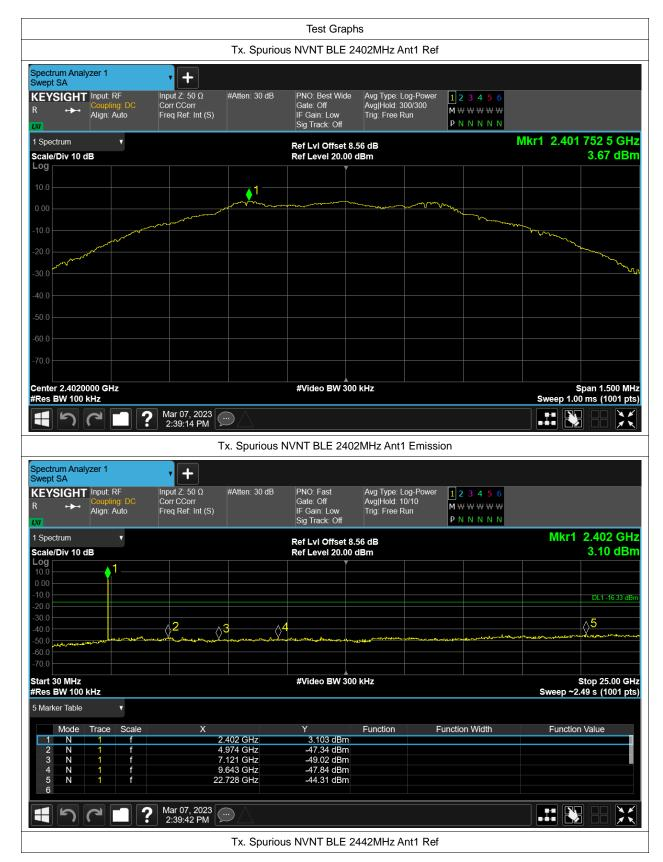




# **Conducted RF Spurious Emission**

Condition	Mode	Frequency (MHz)	Antenna	Max Value (dBc)	Limit (dBc)	Verdict
NVNT	BLE	2402	Ant1	-47.98	-20	Pass
NVNT	BLE	2442	Ant1	-48.25	-20	Pass
NVNT	BLE	2480	Ant1	-48.25	-20	Pass









Tx. Spurious NVNT BLE 2480MHz Ant1 Ref

1.920 dBm

-47.33 dBm -49.21 dBm -48.16 dBm

-44.13 dBm

Function

**Function Width** 

Trace

Mode

N N N

Scale

Function Value

2.452 GHz

4.999 GHz 7.371 GHz 9.868 GHz

23.727 GHz

Mar 07, 2023 2:48:10 PM



