



EXHIBIT 2 - EUT EXTERNAL PHOTOGRAPHS

<p>EUT View 1</p>	 A photograph showing a long, black, rectangular electronic device (EUT) lying horizontally on a grey concrete floor. A yellow measuring tape is placed vertically on the left side and horizontally below the device to indicate its dimensions. To the right of the device, a black remote control and a black power cable with a USB connector are visible.
<p>EUT View 2</p>	 A photograph showing the same long, black, rectangular electronic device (EUT) from a slightly different angle, still lying horizontally on the grey concrete floor. A yellow measuring tape is placed vertically on the left side and horizontally below the device. The remote control and power cable are not visible in this view.


EUT View 3




EUT View 4



EUT View 5



EUT View 6



EUT View 7



EUT View 8



EUT View 9



EUT View 10

