

FCC ID: 2ATS9-7129

Test Setup Photos


1. Conducted emission main's port front view



2. Conducted emission main's port side view








3. Radiated emission (9KHz-30MHz)

4. Radiated emission (30MHz-1GHz)








5. Radiated emission (above 1GHz)

6. RF measurement setup



(BT classic)