

QUICK START GUIDE Bluetooth Neckband ANC Earphones

AUKEY Technology Co., Ltd.

Your Fit

Choose the ear-tips that suits and provides a safe and comfortable fit for optimal listening experience.







Magnetic attraction for tangle-free







- 01 -

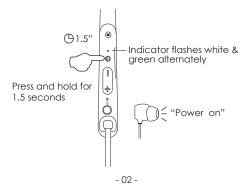
Pairing

1. Turn on Bluetooth on your device





2. Power on the earphone



Aukey Technology Co,.Ltd

keyseries.com | aukey.com | support@keyseries.com

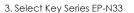
Model: EP-N33

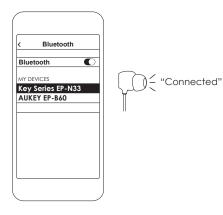


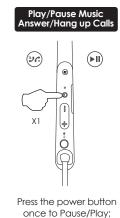


FCC ID: 2ATIH-EPN33 IC: 24100-EPN33

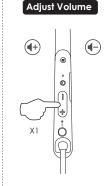
The Bluetooth® word mark and logos are registered trademarks owned by Bluetooth SIG, Inc. and any use of such marks by AUKEY Technology Co., Ltd. is under



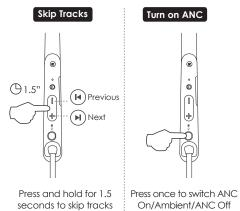




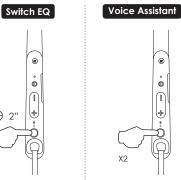
Answer/Hang up calls











Press and hold for 2 Press twice to activate seconds to switch Normal/Movie/Classic

/deactivate voice assistant

- 03 -

Try restarting your device; then repeat pairing

Not pairing with your device?

process.

- 04 -

- 05 -

- 06 -

FCC Statement

Changes or modifications not expressly approved by the party responsible for compliance could void the user's authority to operate the equipment.

This device complies with Part 15 of the FCC Rules. Operation is subject to the following two conditions:

1. This device may not cause harmful interference.

2.This device must accept any interference received, including interference that may cause undesired operation.

NOTE: This equipment has been tested and found to comply with the limits for a Class B digital device, pursuant to Part 15 of the FCC Rules. These limits are designed to provide reasonable protection against harmful interference in a residential installation.

This equipment generates, uses, and can radiate radio frequency energy and, if not installed and used in accordance with the instructions, may cause harmful interference to radio communications. However, there is no guarantee that interference will not occur in a particular installation. If this equipment does cause harmful interference to radio or television reception, which can be determined by turning the equipment off and on, the user is encouraged to try to correct the interference by one or more of the following measures:

- Reorient or relocate the receiving antenna.
- hcrease the separation between the equipment and receiver.
- Connect the equipment into an outlet on a circuit different from that to which the receiver is connected.
- Consult the dealer or an experienced radio/TV technician for help.

This equipment complies with FCC RF radiation exposure limits set forth for an uncontrolled environment.

IC Statement

This device complies with Industry Canada licence-exempt RSS standard(s). Operation is subject to the following two conditions:

- 1. This device may not cause harmful interference, and
- This device must accept any interference received, including interference that may cause undesired operation.

ISEDC Radiation Exposure Statement

This equipment complies with ISEDC RF radiation exposure limits set forth for an uncontrolled environment.

This transmitter must not be co-located or operating in conjunction with any other antenna or transmmitter.

Déclaration IC

Cet appareil est conforme aux normes RSS exemptes de licence d'Industrie Canada, L'utilisation est soumise aux deux conditions suivantes :

- Cet appareil ne doit pas causer d'interférences nuisibles, et;
- Cet appareil doit accepter toute interférence reçue, y compris les interférences susceptibles de provoquer un fonctionnement non désiré.

IC exposition aux radiations:

Cet équipement est conforme avec ISEDC les limites d'exposition aux rayonnements définies pour un contrôlé environnement.

Cet émetteur ne doit pas être CO – localisés ou fonctionner en conjonctionavec une autre antenne ou émetteur.