EXHIBIT D - TEST SETUP PHOTOGRAPHS

Conducted Emissions - Front View




Conducted Emissions - Side View



Radiated Emissions View (9 kHz \sim 30 MHz)




Radiated Emissions View (30 MHz \sim 1 GHz)




H-Filed Strength View


Position A




Position B




Position C



Position D




Position E




E-Filed Strength View


Position A




Position B



Position C



Position D



Position E

