

Test Setup Photo


1.1 Conducted Emissions at AC Power Line (150kHz-30MHz) Test Setup




1.2 RF Conducted Test Setup



1.3 Radiated Emissions which fall in the restricted bands Test Setup





1.4 Radiated Spurious Emissions Test Setup

