EXHIBIT D - TEST SETUP PHOTOGRAPHS

 $Conducted\ Emissions-Front\ View$



Conducted Emissions – Side View




Radiated Emission View (9 kHz~30 MHz)





Radiated Emission View (30 MHz ~1 GHz)




H-Field Strength View











E-Field Strength View

