




Conducted emission_Basic model (EME511-KP) Front








Conducted emission_Derivative model (EME511-SP) Front









Radiated emission (30 MHz ~ 1 000 MHz)_Basic model (EME511-KP) Front



Test distance: 3 m, height of table: 0.8 m



Test distance: 3 m, height of table: 0.8 m




Radiated emission (30 MHz ~ 1 000 MHz)_Derivative model (EME511-SP) Front



Test distance: 3 m, height of table: 0.8 m

Radiated emission (30 MHz ~ 1 000 MHz)_Derivative model (EME511-SP) Rear



Test distance: 3 m, height of table: 0.8 m