



## **EMC Bayswater Pty Ltd**

18/88 Merrindale Drive Croydon South, Victoria, 3136, Australia

Telephone: +61 3 9761 5888 Facsimile: +61 3 8761 6547

Email: sales@emcbayswater.com.au

ABN: 49 112 221 333

## Photograph Annex C:

**Test Configuration Photographs** 

Inner Range Pty Ltd

994726

SIFER Keypad Mobile Access

REPORT: E2101-1380B-4 Annex C


DATE: September, 2021



## **Photographs**


Number	Photograph Description
1	Radiated measurements – EUT X Orientation – Mode 1
2	Radiated measurements – EUT Y Orientation – Mode 1
3	Radiated measurements – EUT Z Orientation – Mode 1
4	Radiated measurements – 9kHz to 30MHz – X Antenna orientation – Mode 1
5	Radiated measurements – 9kHz to 30MHz – Y Antenna orientation – Mode 1
6	Radiated measurements – 9kHz to 30MHz – Z Antenna orientation – Mode 1
7	Radiated measurements – 30MHz to 1000MHz – Mode 1
8	
9	Frequency Tolerance of Carrier Signal – Test configuration – Mode 1
10	Radiated measurements – EUT X Orientation – Mode 2
11	Radiated measurements – EUT Y Orientation – Mode 2
12	Radiated measurements – EUT Z Orientation – Mode 2
13	Radiated measurements – 9kHz to 30MHz – X Antenna orientation – Mode 2
14	Radiated measurements – 9kHz to 30MHz – Y Antenna orientation – Mode 2
15	Radiated measurements – 9kHz to 30MHz – Z Antenna orientation – Mode 2
16	Radiated measurements – 30MHz to 1000MHz – Mode 2
17	
18	Frequency Tolerance of Carrier Signal – Test configuration – Mode 2






Photograph 1


Photograph 2








Photograph 4








Photograph 6






Photograph 7




Photograph 8




Photograph 9



Photograph 10




Photograph 11




Photograph 12





Photograph 13




Photograph 14



Photograph 15



Photograph 16



Photograph 17



Photograph 18